Department of Agriculture & Cooperation Ministry of Agriculture Government of India





(Service-8): Monitoring Implementation / Evaluation of Schemes & Programmes

Software Requirements Specification (SRS)



Agricultural Mission Mode Project under National e-Governance Plan

Driving the Next Generation	Covernment

Agricultural Informatics Division National Informatics Centre Department of Electronics & Information Technology Ministry of Communications & Information Technology Government of India



DOCUMENT CRONTROL

Version	Date	Added/ Deleted/ Modified (A/D/M)	Section #
0.1	15/01/2012	A	All Sections
0.2	18/01/2012	М	All Sections
0.3	25/01/2012	М	All Sections
0.4	01/02/2012	М	All Sections
0.5	10/03/2012	М	All Sections
0.6	03/04/2012	М	All Sections
0.7	12/05/2012	М	All Sections
0.8	22/06/2012	М	All Sections
0.9	17/07/2012	М	All Sections
0.10	22/08/2012	М	All Sections
1.0	14/11/2012	М	All Sections
SRS Templ	ate used for referer	nce : IEEE 830	

1	Intro	troduction16			
	1.1	Purpose			
	1.2	Objectives1	6		
	1.3	Scope1	17		
	1.4	Service Components to Application Mapping1	9		
	1.5	Definitions, acronyms and abbreviations2	20		
	1.6	References	22		
	1.7	Overview	23		
	1.8	Study of Existing System	23		
	1.8.	1 Ministry of Agriculture	24		
	1.8.	2 Department of Agriculture and Co-operation	24		
	1.8.	3 Department of Animal Husbandry, Dairying and Fisheries (DAHD&F)2	24		
	1.8.	4 Department of Agricultural Research and Education (DARE)2	25		
	1.8.	5 Causes & Effects of Problems / Issues	25		
	1.8.	6 Scheme	26		
	1.8.	7 Types of Schemes	29		
1.8.7.1 Centrally Sponsored Schemes		29			
	1.	.8.7.2 Additional Central Assistance (ACA)2	29		
	1.	.8.7.3 Central Sector Schemes	29		
	1.8.	8 Plan and Non-plan Schemes	30		
	1.8.	9 State level and location specific schemes	30		
	1.8.	10 Sub Schemes	30		
	1.8.	11 Components and Activities	30		
	1.8.	12 Annual Action Plan (AAP)	30		
	1.8.	13 Project Proposal	31		
	1.8.	14 Physical and Financial Targets	31		
	1.8.	15 Implementation Agency	31		
	1.8.	16 Beneficiaries	31		
	1.8.	17 Restructuring of Schemes	32		
	1.8.	18 As-Is and Gap Analysis	50		
	1.	.8.18.1 Scheme: National Horticulture Mission	50		
		1.8.18.1.1 Scheme Overview and As-Is	50		

1.8.18.1.2	Study of Existing MIS	53
1.8.18.1.3	Gap Analysis and Conclusion:	57
1.8.18.2 S	cheme: National Food Security Mission	58
1.8.18.2.1	Scheme Overview and As-Is	58
1.8.18.2.2	Study of existing MIS	61
1.8.18.2.3	Gap Analysis and Conclusion:	62
1.8.18.3 S	cheme: Rashtriya Krishi Vikas Yojana (RKVY)	63
1.8.18.3.1	Scheme Overview and As- Is	63
1.8.18.3.2	Study of existing MIS	65
1.8.18.3.3	Gap Analysis and Conclusion:	66
1.8.18.4 S	upport to State Extension Program for Extension Reforms	67
1.8.18.4.1	Scheme Overview and As- Is	67
1.8.18.4.2	Study of existing MIS	71
1.8.18.4.3	Gap Analysis and Conclusion	72
1.8.18.5 A	gricultural Informatics and Communication Network (AGRISNI	ET)73
	evelopment and Strengthening of Infrastructure facilities for ion of Quality Seeds	
1.8.18.6.1	Scheme Overview and As- Is	74
1.8.18.6.2	Study of existing MIS	76
1.8.18.6.3	Gap Analysis and Conclusion:	77
1.8.18.6.4	Input Subsidy	77
1.8.18.7 E	-Monitor & CPSMS integration	86
1.8.18.7.1	Introduction	86
1.8.18.7.2	About CPSMS	86
1.8.18.7.3	Features of CPSMS	86
1.8.18.7.4	Technology used in CPSMS	87
1.8.18.7.5	Analysis:	87
1.8.18.8 S	tate wise study	
A. State/	Central Share Schemes:	99
B. State	Schemes:	101
Standard Fram	ework	105
2.1 Scheme C	reation & its Monitoring	108
2.1.1 Categ	ory 1- Activity wise	
2.1.1.1 S	cheme Creation	

2

2.1.1.1.1	Scheme:	
2.1.1.1.2	Sub Scheme:	
2.1.1.1.3	Component:	
2.1.1.1.4	Activity:	
2.1.1.1.5	Particular List	
2.1.1.1.6	Theme	
2.1.1.2	Monitoring	
2.1.1.2.1	Physical Vs Financial	
2.1.1.2.2	Physical Vs Financial- Set target	
2.1.1.2.3	Physical Vs Financial- Submitting Achievement	
2.1.2 Cate	gory 2- Project wise	
2.1.2.1	Scheme Creation	
2.1.2.1.1	Scheme	
2.1.2.1.2	Sub Scheme	
2.1.2.1.3	Component	
2.1.2.1.4	Project	
2.1.2.1.5	Project Component	
2.1.2.2	Monitoring	
2.1.2.2.1	Project Base Monitoring- Set Target	
2.1.2.2.2	Project Base Monitoring- Get Achievement	
2.1.2.2.3	Project Base Monitoring- Project Completion Detail	
2.1.3 Cate	gory 3- Object Head wise	
2.1.3.1	Scheme Creation	
2.1.3.1.1	Scheme	
2.1.3.1.2	Sub Scheme	
2.1.3.1.3	Component	
2.1.3.1.4	Object Head	
2.1.3.2	Monitoring	
2.1.3.2.1	Object Head wise- Set target	
2.1.3.2.2	Object Head wise - Submitting Achievement	
2.2 Gathering	Requirement before Monitoring start	
2.2.1 Cate	gory 1- Activity wise	
2.2.1.1	Annual Action Plan (AAP)	
2.2.1.2	Annual Action Plan (AAP)-Request	

2.2.1.	3 Annual Action Plan (AAP)-Submission	125
2.2.1.	4 Annual Action Plan (AAP)-Approval	126
2.2.2	Category 2- Project wise	126
2.2.2.	1 Project Proposal	126
2.2.2.	2 Project Proposal- Submission on the basis of Project	127
2.2.2.	3 Project Proposal- Submission on the basis of Document	128
2.2.2.	4 Project Proposal –Approval for Project	128
2.2.2.	5 Project Proposal –Approval for Document	128
2.2.3	Category 3- Object Head wise	129
2.2.3.	1 Annual Requirement (AR)	129
2.2.3.	2 Annual Requirement (AR)-Request	129
2.2.3.	3 Annual Requirement (AR)- Submission	129
2.2.3.	4 Annual Requirement (AR)- Approval	130
2.3 Imp	lementation Agency	130
2.4 Wo	rk Progress	131
2.5 Fur	nd Utilization	132
2.5.1	Allocation	132
2.5.1.	1 Simple Allocation	132
2.5.1.	2 Detail	132
2.5.2	Fund Release	132
2.5.2.	1 Simple	133
2.5.2.	2 Detail	133
2.5.3	Fund Revalidation	134
2.5.4	Fund Surrender	134
2.5.5	Fund Received	134
2.6 Utili	ization Certificate	135
2.6.1	Utilization Certificate-Submission	135
2.6.2	Utilization Certificate-Approved/ Rejected	136
2.7 Res	structuring of Schemes	136
2.8 Mor	nitoring mechanism and listing of report of monitoring team	136
2.8.1	Monitoring Details	136
2.8.2	Scheme Monitoring- Calendar of Activities	137
2.8.3 Details	Scheme Monitoring Calendar- Implementing Agency/ Monitoring T 138	eam wise

	heme Monitoring Calendar of Activities- Implementing Agency/ Monitoring Activity Detail
2.9 Evaluat	ion- Calendar of activities and listing of evaluation reports
2.9.1 Sc	heme Evaluation Detail141
2.9.2 Sc	heme Evaluation - Calendar of Activities142
2.9.3 Sc Details 14	heme Evaluation Calendar- Implementing Agency/ Evaluation Team wise
2.9.4 Sc Detail 143	heme Evaluation Calendar Activities- Implementing Agency wise Activity
2.10 Conver	gence of Schemes144
2.10.1 Ma	rk for Convergence146
2.10.2 Da	ta related to Type of Program Area146
2.10.3 Da	ta related to Type of Work/Activity for Program Area146
2.10.4 Da	ta related to programme area and work/activity147
2.10.5 Wo	ork/Activity for Convergence147
2.10.6 Ot	ner Schemes & Activities (For Convergence) at District Level148
2.10.7 Ph	ysical Vs Financial Setting of Activities/Projects of Other Scheme148
2.11 Custom	nized Search149
Scheme	
Beneficiary	related search available to government officials149
Implementir	ng agency149
Fund utiliza	tion150
Project base	ed monitoring150
2.11.1 Sc	heme150
2.11.1.1	Search by keyword150
2.11.1.2	Search by Location (Area of coverage)151
2.11.1.3	Search by Location (Area of operation)152
2.11.1.4	Assistance under particular theme152
2.11.1.5	Assistance under particular scheme154
2.11.1.6	Assistance given under a pattern of assistance / type of benefits155
2.11.1.7	Assistance given under a particular type of assistance156
2.11.1.8	Search by beneficiary type157
2.11.1.9	Search by creation level
2.11.1.10	Search by Implementing Agency158
2.11.1.11	Search by Funding pattern159

2.11.1.12	Search by Financial year160)
2.11.1.13	Search by current status161	L
2.11.1.14	Search by Department	L
2.11.1.15	Search by Nature of Scheme162	2
2.11.1.16	Search by Plan163	3
2.11.1.17	Search by sector and subsector164	ļ
2.11.1.18	Search by Focus Area165	5
2.11.1.19	Search by Utilization Certificate status166	5
2.11.1.20	Search by Special Type of Association166	5
2.11.1.21	Search by Specifying the Share by Centre167	7
2.11.1.22	Search by AAP Status	7
2.11.1.23	Search by Physical – Financial Progress Submission167	7
2.11.1.24	Search by Fund Release	3
2.11.2 Ber	neficiary168	3
2.11.2.1	Search by Beneficiary ID168	3
2.11.2.2	Search by Registration Id168	3
2.11.2.3	Search by Application_Id168	3
2.11.2.4	Search by grievance_id168	3
2.11.2.5	Search by Application_Id169)
2.11.2.6	Search by Beneficiary name)
2.11.2.7	Search Beneficiary by Scheme)
2.11.3 Imp	lementing agency169)
2.11.3.1	Search by implementing agency name169)
2.11.3.2	Search Implementing agency details by scheme)
2.11.3.3	Search by location)
2.11.3.4	Search by TIN No)
2.11.3.5	Search by TAN No)
2.11.3.6	Search by Registration No)
2.11.3.7	Search by Scheme)
2.11.4 Pro	ject Based Monitoring171	L
2.11.4.1	Search by project name171	L
2.11.5 Ber	neficiary Search	L
2.11.5.1	Search available to the Beneficiary171	L
2.11.5.2	Search by Location (Area of coverage)173	}

Page 8 of 424

2.11.5.3	Search by Location (Area of operation)
2.11.5.4	Search by Target Beneficiary174
2.11.5.5	Assistance given under a Particular Pattern of Assistance
2.11.5.6	Search by focus area175
2.11.5.7	Assistance under particular theme176
2.11.5.8	Assistance under particular scheme176
2.11.5.9	Assistance given under a particular type of assistance177
2.11.5.10	Search by Beneficiary ID178
2.11.5.11	Search by Registration Id
2.11.5.12	Search by Application_Id178
2.11.5.13	Search by grievance_id179
2.11.5.14	Search by Application_Id179
2.11.5.15	Search beneficiary by scheme
2.12 Benefici	ary and its association with Land Record180
2.12.1 Ber	eficiary details
2.12.2 Link	age with Land Record Database
2.12.2.1	Detail Information from each state
2.12.2.1	.1 Karnataka182
2.12.2.1	.2 Madhya Pradesh183
2.12.2.1	.3 Assam
2.12.2.1	.4 Kerala185
2.12.2.1	.5 Himachal Pradesh
2.12.2.1	.6 Maharashtra187
2.12.2.1	.7 Jharkhand
2.12.2.2 Record da	Approach to establish the linking of beneficiary database to the Land tabase
2.12.2.3 database	State wise list of master table (location hierarchy) of Land Record 188
2.12.2.4	State wise list of web services for pulling the Land Record Information. 188
2.12.3 App	ly for Benefit under different Schemes189
2.13 Benefici	ary Identification to avoid duplicate benefit
2.14 Workflov	w to approve/ reject beneficiary application191
2.14.1 Inpu	ut Subsidy
2.14.1.1 Level (To Be- For Input Subsidy module on the base of subsidized items (State Official)

	2.14.1	.2 To be- For Searching module on the base of subsidized items	193
	2.14.2	Case Study on the Subsidy on Farm Machinery	196
	2.14.2	.1 Disbursement of Input Subsidy	
	2.14.2	.2 To Be- For Searching module on the base of subsidized items	199
	2.14.3	Case Study for Training as Type of Assistance	201
	2.14.3	.1 Disbursement of Benefits	201
	2.14.3	.2 To be- For Searching module on the base of Training	
	2.15 Inte	gration with CPSMS	
	2.15.1	Introduction	
	2.15.2	About CPSMS	
	2.15.3	Features of CPSMS	205
	2.15.4	Technology used in CPSMS	
	2.15.5	Analysis	
	2.15.6	CPSMS Dataset	
	2.16 Inte	gration with other MIS's (Horizontal Drill Down)	210
	2.17 Ass	umptions	212
	2.18 Use	r in the System	212
3	Overall I	Description	213
	3.1 Pro	duct Perspective	213
	3.1.1	System Interfaces	217
	3.1.1.	I Integration with CPSMS	217
	3.1.1.	2 Integration with E-Lekha	218
	3.1.1.3	3 Integration with Land Records Databases	219
	3.1.1.4	Existing Scheme MIS's	219
	3.1.2	User Interfaces	220
3.1.2.1 3.1.2.2 3.1.2.3		Administrator	
		2 Monitor	221
		B Data Entry	
	3.1.3	Hardware Interfaces	231
	3.1.4	Software Interfaces	231
	3.1.5	Communication Interfaces	231
	3.1.6	Memory Constraints	231
	3.1.7	Operations	231
	3.2 Pro	duct Functions	231

	3.2.1		The E	-Monitor system- Functional Architecture	231
	3.2.2		Featu	res of the System	232
	3.3	3.3 User Cha		acteristics	247
	3.4	Con	straint	S	247
	3.5	Ass	umptio	ons and Dependencies	247
4	Spe	ecific	Requi	rements	248
4	4.1	Exte	ernal Ir	nterface Requirements	248
	4.1.	1	User I	Interfaces	248
	4	.1.1.′	1 D	Detailed feature description	248
		4.1.	1.1.1	Creation of a scheme	248
		4.1.	1.1.2	Scheme Creation at centre	249
		4.1.	1.1.3	Scheme Creation at State	250
				Automation of Annual Action Plan/ Project Proposal/ ent process	
		4.1.	1.1.5	Target setting and Monitoring of schemes	252
		4.1.	1.1.6	Utilisation certificate	254
		4.1.	1.1.7	Listing of Evaluation reports	254
		4.1.	1.1.8	Calendar of activities	255
		4.1.	1.1.9	Restructuring of schemes	255
		4.1.	1.1.10	Beneficiary Identification	256
		4.1.	1.1.11	Grievance Management	257
		4.1.	1.1.12	Dashboard for farmers	259
	4.1.	2	Hardv	vare Interfaces	259
	4.1.	3	Softw	are Interfaces	260
	4.1.	4	Comn	nunications Interfaces	260
4	4.2	Soft	ware F	Product Feature	260
	4.2.	1	Funct	ional Requirement	260
	4	.2.1.′	1 N	lanage master table for states	260
	4	.2.1.2	2 N	Ianage master table for districts	261
	4	.2.1.3	3 N	Ianage master table for Sub District	263
	4	.2.1.4	4 N	lanage master table for villages	264
	4	.2.1.5	5 N	Ianage master table for Town	266
	4	.2.1.6	6 N	Ianage master table for Type of Scheme	267
	4	.2.1.7	7 N	lanage master table for Plan/Non Plan	

4.2.1.8	Manage master table for Ministry (Central)270
4.2.1.9	Manage master table for Department (Central)272
4.2.1.10	Manage master table for Division (Central)273
4.2.1.11	Manage master table for Ministry (State)274
4.2.1.12	Manage master table for Department (state) 276
4.2.1.13	Manage master table for Division (state)277
4.2.1.14	Manage master table for Department (District)
4.2.1.15	Manage master table for Division (District)
4.2.1.16	Manage master table for Sectors282
4.2.1.17	Manage master table for Sub Sectors
4.2.1.18	Manage master table for Focus Area285
4.2.1.19	Manage financial year master table286
4.2.1.20	Manage Master table for Sharing Type288
4.2.1.21	Manage master table for implementation agency
4.2.1.22	Manage Implementation Agency Category master table
4.2.1.23	Manage master table for Special Type Association
4.2.1.24	Manage master table for beneficiary type294
4.2.1.25	Manage master table for Benefit Types296
4.2.1.26	Manage master table for Unit of Measurement
4.2.1.27	Manage master table for Particulars
4.2.1.28	Manage master table for function head details
4.2.1.29	Manage master table for Object head details
4.2.1.30	Manage Master table for Category (Heads) details
4.2.1.31	Manage Master table for Fund Received Type details
4.2.1.32	Manage master table for Monitoring Frequency (Period) details
4.2.1.33 details	Manage master table for Organization Category (Monitoring/Evaluation) 308
4.2.1.34	Manage master table for Methodology
4.2.1.35	Manage master table for Awareness Level
4.2.1.36	Manage master table for Current Status
4.2.1.37	Manage master table for Evaluation Category
4.2.1.38	Manage master table for Evaluation Frequency (Period)
4.2.1.39	Manage master table for Evaluation Type
4.2.1.40	Manage master table for Levels of Monitoring/Evaluation

4.2.1.41	Manage master table for Caste
4.2.1.42	Manage master table for Farmer Type
4.2.1.43	Manage master table for Educational Qualification
4.2.1.44	Manage master table for designations
4.2.1.45	Manage access level control
4.2.1.46	Create scheme
4.2.1.47	Create sub scheme
4.2.1.48	Create Component
4.2.1.49	Create Sub Component
4.2.1.50	Create Activity
4.2.1.51	Create Project
4.2.1.52 Particular	Create Association of Type of Assistance with Activity/Project and list of s 337
4.2.1.53	Target setting
4.2.1.54	Achievements341
4.2.1.55	Manage the Work Progress
4.2.1.56	Search beneficiary details
4.2.1.57	Search Perform Beneficiary
4.2.1.58	View available schemes/benefits
4.2.1.59	Benefit Request
4.2.1.60	Managing Benefit Request
4.2.1.61	Track Benefit Request status
4.2.1.62	Managing Theme354
4.2.1.63	Managing Type of Assistance
4.2.1.64	Managing Pattern of Assistance
4.2.1.65	Manage Function and Object head details
4.2.1.66	Create Association Function Head with Schemes/ Sub Schemes
4.2.1.67	To allocate funds against object heads
4.2.1.68	Managing Budget Estimations
4.2.1.69	Managing Revised Estimates
4.2.1.70	Manage the Fund Release
4.2.1.71	Manage the fund Revalidation
4.2.1.72	Manage the fund Surrender
4.2.1.73	Manage the fund Received

4.2.1.74	Submit Utilization certificate
4.2.1.75	Approval Utilization certificate
4.2.1.76	Status Utilization certificate
4.2.1.77	Restructuring of schemes
4.2.1.78	Search Perform Benefits Search
4.2.1.79	Monitoring Team & Their Reports
4.2.1.80	Monitoring Mechanism
4.2.1.81	Calendar of Activities for monitoring at scheme level by scheme creator381
4.2.1.82 Monitoring	Calendar of Activities followed by Agency (Implementing Agencies) for 383
4.2.1.83 Submit/Ap	Gathering Requirement before Monitoring Start (Request/ oproval)
4.2.1.84	Registration
4.2.1.85	Evaluation Structure
4.2.1.86	Evaluation Report at the scheme level by the scheme creator
4.2.1.87	Upload Evaluation Report
4.2.1.88 Evaluatior	Define the calendar of activities for Evaluation at Agency level for the 393
4.2.1.89	Convergence of schemes (Choose Work/Activity for Program Area) 394
4.2.1.90	Convergence of schemes (Choose Work/Activity for Convergence) 396
4.2.1.91	Perform Beneficiary, Export & Print the search Result Search
4.2.1.92	View, Generate, Export & Print Reports, Generate Reports
4.2.1.93	Posting Grievance
4.2.1.94	Track Grievance Status
4.2.1.95	Managing Grievance Request404
4.2.1.96	Manage master table for Sanction type406
4.2.1.97	Manage master table for Monitoring Type407
4.2.1.98	List of Fields in System
4.2.1.99	Manage Benefits Availed411
4.2.1.100	View Messages Sent by Mobile412
4.3 Classes	S/ Objects
4.4 Design	Constraints
4.4.1 Re	ports listings (sample):414
4.5 Softwar	e system attributes
4.5.1 Rel	iability

Availability	
Security	
Maintainability	416
Portability	416
ogical Database Requirements	416
ther requirements	
Backup	
Recovery	423
User Training	423
ure	
	Security Maintainability Portability ogical Database Requirements ther requirements

1 Introduction

1.1 Purpose

The purpose of this document is to describe the software requirement specifications for various modules of NEGP-A Service-8 "Monitoring Implementation/Evaluation of Schemes & Programs".

This SRS covers the requirements and detailed information on how the service 8 system will work. The document details the various processes involved and an analysis of how the current processes can be reengineered to frame a system, which will be used to automate the process

The objectives of this document are:

- To identify the user requirements.
- To list the enhancements required.
- To provide details of the Software requirements.
- To describe data requirements.
- To identify software acceptance criteria along with various assumptions/ dependencies, and design and general constraints.
- To describe the functional requirements in full details.
- To serve as an input for the Software Design Document (SDD).

The intended audiences of this document are:

- NIC Coordinators
 - NIC Coordinators will analyze the document prepared by NIT and will provide feedback on the work delivered by NIT.
- DAC Coordinators
 - DAC Coordinators will provide feedback on the documented software requirements.
- Technical / Programming Team
 - Developers will be using the document to ensure they are developing the right product, as per the specifications given in the document.
 - Testers can use this document to prepare their test cases for module testing and complete product testing.
 - Project Manager and Senior Project Managers can refer the document to ensure right product is being developed.

1.2 Objectives

The Objective is to have more effective management of schemes of DAC through process redesign aimed at

- Effective Monitoring of the Schemes(timeliness of implementation etc)
- Reducing time required for data consolidation and reporting of schemes at all levels

To achieve the objectives, the aim is to facilitate information related to monitoring parameters of the various schemes implemented at Central/ State / District level / Sub-District Level under DAC by redesigning the existing processes so as the information related to

- Physical Progress (Targets & Achievements) of each scheme/ programme implemented by DAC, DAHD, DARE
- Financial Progress (Targets & Achievements) of each scheme/ programme implemented by DAC, DAHD, DARE
- Utilization of Funds under each scheme
- Scheme wise Identification of Beneficiary and linking them with Land Records Database is available online to various stakeholders at single location.

1.3 Scope

The scope of this document is to identify the requirement specifications of the service 8 under NeGP-A system facilitating development of "A web enabled interface for monitoring physical and financial progress across all the schemes" implemented by DAC (Department of Agriculture & Cooperation).

This service aims at providing information on schemes and programs implemented at the state with respect to physical progress and fund utilization, automation of issue and submission of utilization certificate and mechanism for grievance management. It will also provide information on list / categories of beneficiaries and will help remove duplication by codifying and linking them with Land Records database. This service will also provide the facility to common public and government officials to search for relevant information using customizable queries.

Monitoring mechanism for each scheme would be defined and the reports of the monitoring teams would be posted at the end of the scheduled work.

Evaluation reports would be listed for different schemes for the past five evaluations. There would be calendar of activities listed for approaching and ongoing evaluation work.

It will facilitate an effective and transparent monitoring system and will reduce the time required for data consolidation and reporting at various levels.


SNO.	STATES	DISTRICTS	SUB-DISTRICTS
1	Assam	23	220
2	Himachal Pradesh	12	75
3	Maharashtra	35	358
4	Madhya Pradesh	50	313
5	Jharkhand	24	212
6	Karnataka	29	176
7	Kerala	14	152
Total State Locations		187	1505

Table: States to be covered

The scope covers the following features:

- Framework Standardization of Schemes
- Scheme information
- Schemes Creation & its Monitoring (Physical and Financial)
- Preparation, submission and its approval of Annual Action Plan/Project Proposal/ Annual Requirements
- Automation of Issue and submission of Utilization Certificate
- Fund Utilisation
- Beneficiary Identification and linkage with Land Record, UID, MGNREGA database etc.
- Apply for Benefit & Workflow for its approval
- Searchable information through customizable queries
- Monitoring Mechanism and Listing of Reports of Monitoring teams for each scheme
- Evaluation- Calendar of Activities and Listing of Evaluation reports of each scheme
- Restructuring of schemes
- Convergence of schemes
- Integration with CPSMS and E- Lekha
- Integration with existing MIS for various schemes
- Grievance Management
- Alerts

The whole application can be conceptualised as given



1.4 Service Components to Application Mapping

All the above mentioned services have been categorized under the following three main components:

Content Based Components		
S No.	Service Component	Application
1	Schemes and programmes information	E-Monitor Application
2	Guidelines for various schemes	E-Monitor Application
3	Available benefits to the farmer	E-Monitor Application
4	Listing of Evaluation reports of each scheme	E-Monitor Application

Transaction Based Components		
S No.	Service Component	Application

Transaction Based Components		
S No.	Service Component	Application
1	Physical and Financial progress of Schemes & Programs	E-Monitor Application
2	Fund Release	E-Monitor Application
3	Fund Utilization	E-Monitor Application
4	Evaluation- Calendar of Activities and Listing of Evaluation reports of each scheme	E-Monitor Application
5	Integration with existing MIS for various schemes	E-Monitor Application
6	Linkage with Land Records	E-Monitor Application
7	Scheme Restructuring	E-Monitor Application
8	Registration by the farmer	E-Monitor Application
9	Grievance Management	E Grievance Management Application
10	Monitoring Mechanism and Listing of Reports of Monitoring teams for each scheme	E-Monitor Application
11	Beneficiary Identification	Beneficiary Information System
12	Convergence of schemes	E-Monitor Application
13	Master Data Management	E-Monitor Application

Workflow Based Components

worknow based components		
S No.	Service Component	Application
1	Preparation , submission and its approval of Annual Action Plan/Project Proposal/ Annual Requirements	E-Monitor Application
2	Utilization Certificate	E-Monitor Application
3	Apply for Benefit & Workflow for its approval	E-Monitor Application

1.5 Definitions, acronyms and abbreviations

Term

Description / Explanation

Term	Description / Explanation	
DAC	Department of Agriculture and Cooperation	
DAHD&F	Department of Animal Husbandry and Fisheries	
KVK	Krishi Vigyan Kendra	
КСС	Kisan Credit Cards	
CSMS	Centralised Scheme Monitoring System	
CPSMS	Central Plan Scheme Monitoring System	
AGRISNET	Agriculture Resource Information System	
MMA	Macro-Management in Agricultural Sector	
RKVY	Rashtriya Krishi Vikas Yojana	
ATMA	Agricultural Technology Management Agency	
NIAM	National Institute of Agricultural Marketing	
NFSM	National Food Security Mission	
NHM	National Horticulture Mission	
TMNE	Technology Mission for Integrated Development of Horticulture in North Eastern States, Sikkim, Jammu & Kashmir, Himachal Pradesh and Uttarakhand	
NHB	National Horticulture Board	
NBM	National Bamboo Mission	
NIPHM	National Institute of Plant Health Management	
AMIGS	Development/Strengthening of Agricultural Marketing Infrastructure, Grading & Standardization	
NRAA	National Rained Area Authority	
NAIS	National Agricultural Insurance Scheme	
WBCIS	Pilot Weather Based Crop Insurance Scheme	
TMC	Technology Mission on Cotton	
JTM	Jute Technology Mission	
FASAL	Forecasting Agricultural Output Using Space Agro-meteorological and Land Based Observations	
IAS	Improvement of Agricultural Statistics	
NPOF	National Project on Organic Farming	
WDPSCA	Watershed Development Project for shifting Cultivation Area	
ISOPOM	Integrated Scheme of Oilseeds, Pulses, Oil palm and Maize	
MGNREGA	Mahatma Gandhi National Rural Employment Guarantee Act	
NIT	Navayuga Info Tech	

1.6 References

SNo	Document Reference		
1	Department of Agriculture and Cooperation website www.agricoop.nic.in		
2	Compendium of plan schemes in DAC. Refer Annexure 1		
3	Scheme information collected in Performa for already developed MIS. Refer Annexure 1		
4	Scheme information collected in Performa for which no MIS is developed. Refer Annexure 1		
	Feedback from various Coordinators of Existing MIS in Performa for already developed MIS.		
5	Discussion with NIC coordinators (centre and states)		
6	Examination of suggestions and problem reports		
7	Discussion with the Nodal officers in DAC and concerned officers related to schemes.		
8	Feedback from states		
9	already developed MIS. Discussion with NIC coordinators (centre and states) Examination of suggestions and problem reports Discussion with the Nodal officers in DAC and concerned officers related to schemes.		

SNo	Document Reference
	 Pradesh <u>http://himachal.nic.in/himbhoomi/</u> Land Records Himachal Pradesh <u>http://www.nrega.net/csd</u> Convergence for sustainable development <u>http://wbagrisnet.gov.in/PMS/PMS_login.aspx</u> Project Management System

1.7 Overview

It is clear that the scheme varies in nature (eg. type, structure, implementation and monitoring etc.). For more information please refer the section "Study of Existing System". To come out this problem and to give one solution for various schemes and its handling a "Standard Framework" section is designed. This section describes all functionality and parameter of scheme irrespective of its nature. The whole proposed solution will be based on this section (Standard Framework"). Any suggestion/ modification are required to reflect first in "Standard Framework", then in Overall Description and Specific Requirement.

1.8 Study of Existing System

Agricultural sector is a state subject. The Central Ministry of Agriculture (MOA) facilitates agricultural development programme through its various schemes/programmes, categorised into (i) Central sector schemes and (ii) Centrally Sponsored Schemes, in the service of farmers, in the major sectors agriculture development, horticulture development, floriculture development, natural resources management, watershed development, rainfed farming, plant protection, agricultural input services, animal husbandry, dairy development, fisheries development, agricultural marketing, agricultural trade, agricultural extension, agricultural credit, post-harvest management, livestock development, livestock health management, food security mission, agricultural insurance, agricultural drought, cooperation etc. The scheme such as Rashtriya Krishi Vikas Yojana (RKVY) is under the Central Assistance Programme, Schemes / programmes are devised with respect to target beneficiaries, development area-specific, problem-specific etc. In general, the schemes / programmes are for development, education, research, extension and training in the agricultural sector, and these five sub-groups are pillars for sustainable agricultural development in the country. Of late, Macro-Management in Agricultural Sector (MMA) schemes, RKVY, National Horticulture Mission (NHM), National Bamboo Mission (NBM) and National Food Security Mission (NFSM) has emerged as the major schemes in the agricultural sector.

Ministry of Agriculture (Department of Agriculture & Cooperation, Department of Agricultural Research and Education and Department of Animal Husbandry, Dairying and Fisheries), Ministry of Food (Department of Food and Public Distribution System), Ministry of Food Processing Industries and Ministry of Commerce & industries (APEDA) have launched various schemes in the service of Farmers. In addition to these, Schemes / programmes in the service of farmers are getting implemented under the Local Area Development Programme (MP/MLA), State Government Schemes / programmes and Local Bodies schemes / programmes.

There are also schemes being funded by UNDP, World Bank, Asian Development Bank, UNICEF, DANIDA, DFID, ODA, USAID, IDRC, SWISS AID, ITC, ESCAP, JBIC etc (both multilateral and bilateral).

It is commonly understood that there have been a lot of criticism that (i) beneficiaries, especially farmers and stakeholders, do not know details of such schemes meant for their assistance , (ii) administrative overheads with respect to about 85% of the sanctioned amount, (iii) effective Monitoring and Evaluation (M&E) policies are not in place, (iv) achievements in terms of physical and financial, are not measurable at both micro and macro levels, (v) overlapping of schemes / funds, (vi) non-availability of beneficiary details for audit, (vii) no credible databases etc.

Agricultural schemes under implementation are monitored manually which need to be addressed through the use of ICT to ensure proper implementation and to review actual benefits out of the scheme implementation. Of late, in some states, Computer-based M&E of various schemes are taking place at different levels, but these details at macro levels. Details about deliverables (outputs), outcomes, impact on targeted beneficiaries etc are not normally digitized and made available.

1.8.1 Ministry of Agriculture

Ministry of Agriculture comprises of three Departments viz. Department of Agriculture and Cooperation, Department of Agricultural Research & Education/ICAR and Department of Animal Husbandry, Dairying and Fisheries. The Central Ministry of Agriculture facilitates agricultural development programme through its various schemes/programmes.

1.8.2 Department of Agriculture and Co-operation

The Department of Agriculture and Cooperation (DAC) is responsible for the formulation and implementation of National policies and programmes/schemes aimed at achieving rapid agricultural growth through optimum utilization of the country's land, water, soil and plant resources.

The Department undertakes all possible measures to ensure timely and adequate supply of inputs and services such as fertilizers, seeds pesticides, and agricultural implements and also provides agricultural credit, crops insurance and ensures remunerative returns to the farmer for his agricultural produce.

The Department is entrusted with the responsibility of collection and maintenance of a wide range of statistical and economic data relating to agriculture, required for development planning, organizing agricultural census, assisting and advising the States in undertaking scarcity relief measures and in management of natural calamities e.g. flood, drought, cyclone, etc.

1.8.3 Department of Animal Husbandry, Dairying and Fisheries (DAHD&F)

The department of Animal Husbandry, Dairying and Fisheries (DAHD&F) is responsible for matters relating to livestock production, preservation and protection from disease and improvement of stocks and dairy development, and also for matters relating to the Delhi Milk Scheme and the National Dairy Development Board. It also looks after all matters pertaining to fishing and fisheries, inland and marine. The department has 37 field/subordinate offices under its administration.

DAHD&F advises State Governments/Union Territories in the formulation of policies and programmes in the field of Animal Husbandry, Dairy Development and Fisheries. The main thrust areas are:

- Development of requisite infrastructure in States/UTs for improving productivity,
- Preservation and protection of livestock through provision of health care,
- Strengthening of Central livestock farms (Cattle, Sheep and Poultry) for development of superior germ plasm for distribution to states
- Expansion of Aquaculture in fresh & brackish water, and welfare of fisher-folk etc.

1.8.4 Department of Agricultural Research and Education (DARE)

DARE coordinates and promotes agricultural research & education in the country. DARE provides the necessary government linkages for the Indian Council of Agricultural Research (ICAR), the premier research organisation with a scientific strength of about 25000 and a countrywide network of 49 Institutes including 4 deemed to be University status, 6 National Bureaux, 18 National Research Centres, 24 Project Directorates, 89 All India Coordinated Research Projects and 45 Agriculture Universities spread all over the country.

The Department of Agricultural Research and Education (DARE) has the following two autonomous bodies under its administrative control:

- Indian Council of Agricultural Research (ICAR)
- Central Agricultural University (CAU), Imphal

1.8.5 Causes & Effects of Problems / Issues

The current process requires manual data consolidation and reporting at various levels. Some schemes have their own MIS application that is limited to the monitoring of that particular scheme only. No mechanism for monitoring all schemes through a single application. The process also lacks in effective beneficiary's identification, generating Utilization Certificates, search facility and grievance management.

Problem Area	Root Causes		Effects
Manual Processes	No IT enablement	of	Time consuming processes
	Processes		Improper Record management
			Improper content management
			Un-structured MIS
			Non-existence of Need based dissemination of information.
			Scattered Information not reaching the farmers
			Grievances/Views of the beneficiaries not collected

Root Causes and Effects of Key Problem Areas

Problem Area	Root Causes	Effects	
Information Dissemination	Lack of standardized formats at the state level	Differentiated quality of content across states.	
MIS	MIS application for some schemes limited to the monitoring of that particular scheme only	No mechanism for monitoring all schemes through a single application	
	Lack of adequate dissemination channel / training programs	Farmers ignorant of latest technology and techniques	
State and Local level schemes	No MIS for state and Local level schemes	No efficient mechanism for monitoring of state and local level schemes	

The Ministry has introduced a service namely "Service No - 8: Providing Information on Monitoring Implementation of Schemes and Programs" in service of Farmers, under the Agriculture Mission Mode Programme (MMP) of the National e-Governance Programme (NeGP-A).

For detailed information this service refer "cluster of services" in Annexure-1

1.8.6 Scheme

Indian Government, at all levels, announces Schemes/Programmes for a cross section of the society from time to time. These Schemes could be either Central, State specific or a Joint collaboration between the Centre and the States. The Central Ministry of Agriculture (MOA) facilitates agricultural development programme through its various schemes/programmes, categorised into (i) Central sector schemes and (ii) Centrally Sponsored Schemes, in the service of farmers, in the major sectors agriculture development, horticulture development, floriculture development, natural resources management, watershed development, rainfed farming, plant protection, agricultural input services, animal husbandry, dairy development, fisheries development, agricultural marketing, agricultural trade, agricultural extension, agricultural credit, post-harvest management, livestock development, livestock health management, food security mission, agricultural insurance, agricultural drought, cooperation etc. Schemes / programmes are devised with respect to target beneficiaries, development area-specific, problem-specific etc. In general, the schemes / programmes are for development, education, research, extension and training in the agricultural sector, and these five sub-groups are pillars for sustainable agricultural development in the country.

The following are the list of schemes implemented by DAC (XI Plan):

S. No.	Name of Division / Scheme		
1	Agriculture Census		
1.1	Agriculture Census		
2	Agricultural Marketing		

S. No.	Name of Division / Scheme			
2.1	Marketing Research and Information Network			
2.2	National Institute of Agricultural Marketing (NIAM), Jaipur			
2.3	Strengthening of Agmark Grading Facilities			
2.4	Development/Strengthening of Agricultural Marketing Infrastructure,			
	Grading & Standardization			
2.5	Gramin Bhandaran Yojana : A Capital Investment Subsidy Scheme for			
	Construction/Renovation of Rural Godowns			
2.6	Small Farmers' Agriculture-Business Consortium- Agriculture-Business			
	Development			
3	Cooperation			
3.1	Cooperative Education and Training			
3.2	Assistance to NCDC Programmes for Development of Cooperatives			
4	Credit			
4.1	Investment in Debentures of State Land Development Banks			
4.2	National Agricultural Insurance Scheme (NAIS)			
4.3	Pilot Weather Based Crop Insurance Scheme (WBCIS)			
4.4	Coconut Palm Insurance Scheme			
5	Crops			
5.1	Technology Mission on Cotton (TMC) - Mini Mission-II			
5.2	Jute Technology Mission (JTM) – Mini Mission-II			
5.3	National Food Security Mission(NFSM)			
6	Directorate of Economics & Statistics			
6.1	Studies on Inputs for Agricultural Economic Policy and Development			
6.2	Forecasting Agricultural Output Using Space Agro-meteorological			
	and Land Based Observations (FASAL)			
6.3	Improvement of Agricultural Statistics (IAS)			
7	Extension			
7.1	Extension Support to Central Institutes / Directorate of Extension			
7.2	Establishment of Agri-clinics and Agri-Business Centres			
7.3	Mass Media Support to Agriculture Extension			
7.4	Support to State Extension Programme for Extension Reforms			
8	Horticulture			
8.1	National Horticulture Mission(NHM)			
8.2	Technology Mission for Integrated Development of Horticulture in North			
	Eastern States, Sikkim, Jammu & Kashmir, Himachal Pradesh and			
0.0	Uttarakhand(TMNE).			
8.3	Micro Irrigation			
8.4	National Horticulture Board(NHB)			
8.5	Coconut Development Board including Technology Mission on Coconut			
8.6	Central Institute of Horticulture in Nagaland			
8.7	National Bamboo Mission(NBM)			
8.8	Pilot Project for Replanting and Rejuvenation of Coconut Gardens in three			
	Districts of Kerala and Andaman & Nicobar Islands.			
9	Information Technology			
9.1	Strengthening/Promoting Agricultural Information System			
10	Integrated Nutrient Management			
10.1	The National Project on Management of Soil Health and Fertility			

S. No.	Name of Division / Scheme			
10.2	National Project on Organic Farming (NPOF)			
11	Macro Management			
11.1	Macro Management of Agriculture(MMA)			
12	Mechanization & Technology			
12.1	Promotion and Strengthening of Agricultural Mechanization through			
	Training, Testing & Demonstration			
12.2	Post Harvest Technology and Management			
13	Natural Resource Management			
13.1	Soil and Land Use Survey of India			
13.2	Watershed Development Project for shifting Cultivation Area			
	(WDPSCA) – Additional Central Assistance to State P Ian Scheme			
14	Plant Protection			
14.1	Strengthening and Modernization of Pest Management Approach in India			
14.2	Strengthening and Modernization of Plant Quarantine Facilities in India.			
14.3	Monitoring of Pesticides Residues at National Level.			
14.4	National Institute of Plant Health Management (NIPHM)			
15	Rainfed Farming System			
15.1	National Rained Area Authority (NRAA)			
16	Seeds			
16.1	Development and Strengthening of Infrastructure Facilities for Production			
	and Distribution of Quality Seeds			
16.2	Implementation of Protection of Plant Varieties and Farmers' Right Act,			
	2001.			
17	Trade			
17.1	Capacity Building to Enhance Competitiveness of Indian Agriculture &			
	Registration of Organic Products Abroad.			
18	Technology Mission on Oilseeds and Pulses			
18.1	Integrated Scheme of Oilseeds, Pulses, Oil palm and Maize (ISOPOM)			
18.2	Integrated Development of Tree Borne Oilseeds.			
19	Rashtriya Krishi Vikas Yojana			
19.1	Rashtriya Krishi Vikas Yojana(RKVY)– Additional Central Assistance to			
	State Plan Scheme			

For detailed information of the above mentioned schemes refer "compendium" in Annexure-1.

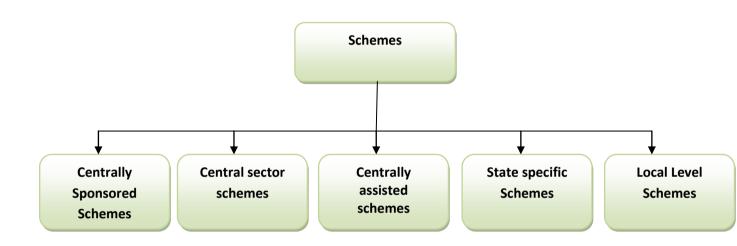
There are various other schemes which are initiated and implemented at state or local level. Schemes can further be categorised as plan or non plan.

Scheme information includes information like type of scheme, objectives, monitoring mechanism year of commencement, objectives, salient features, structure, funding pattern, area of operation ,eligibility, Implementing agency details, flow of scheme, guidelines (detailed description for implementing the scheme), List of components and activities, various stake holders involved, beneficiary list, annual action plan, function detail (Function head ,BE, RE, Release, Receive and spent), physical monitoring, financial monitoring, utilization certificate, evaluation of work and calendar of activities.

1.8.7 Types of Schemes

Schemes are broadly categorised into:

Type of Scheme	Example
Centrally Sponsored Schemes	MMA, NHM, NREGA and TMNEHS etc.
Central sector schemes	Agriculture Census
Centrally assisted schemes	RKVY
State specific Schemes	FARMER WELFARE PROGRAM and ORGANIC FARMING
Local Level Schemes	works related activities funded by MPLAD



1.8.7.1 Centrally Sponsored Schemes

Centrally Sponsored Schemes as defined by the National Development Council are those that are funded directly by the central ministries/ departments and implemented by states or their agencies, irrespective of their pattern of financing, unless they fall under the centres sphere of responsibility i.e. the union list. This assistance is deliberately in areas that are State subjects, with the centre wishing to motivate the States to take up such programs.

1.8.7.2 Additional Central Assistance (ACA)

Additional Central Assistance (ACA) linked schemes provide central assistance to the states for the state plan schemes. This assistance is meant for special programs as per the needs of the State, sectoral priorities and cover subjects not on the union list. The ACA linked schemes are funded by the ministry of finance and administered by the sectoral ministry concerned.

1.8.7.3 Central Sector Schemes

Central Sector Schemes are those that are implemented by a central agency and 100% funded by the centre on subjects within the union list.

1.8.8 Plan and Non-plan Schemes

The economy of India is based in part on planning through its five-year plans, which are developed, executed and monitored by the Planning Commission. Eleventh Plan has been completed and Twelfth plan period (2012-17) has started. The schemes are declared at the start of plan period and have well detailed guidelines, objectives, budgeting, targets (physical/financial) and all necessary details related to them. These schemes are called as Plan Schemes.

Plan expenditure: These are the expenses that form a part of the government's five year plan and comprise salaries, subsidies and pension.

There are instances when new schemes are declared after a 5 year plan has been declared by government. These schemes do not form the part of plan that had been earlier declared by government and are referred to as Non-Plan schemes.

Non-plan expenditure: These are the expenses that don't form a part of the government's five year plan and include defence expenses, subsidies, grants to the states and interest payments.

1.8.9 State level and location specific schemes

Other than the schemes declared by Central government, there are schemes that are declared and implemented by state government, these schemes are called as State Level schemes. The funding of these schemes is through State/District fund or other (MPLAD/International organizations etc.).

The scheme initiated and implemented with a purpose of fulfilling the requirements of a particular location are referred as location specific scheme. The location could be a district/Sub-District/village.

1.8.10 Sub Schemes

Sub schemes are same like schemes but are below the level of scheme and cannot contain the sub schemes further. It has its own set of data like funding pattern, components, activities etc.

1.8.11 Components and Activities

Components are at a level below Scheme or Sub-Scheme. Each scheme can have multiple components and activities under each component it.

Components and activities are further defined as project based component and non-project based component, where project based component have details like project category, project location, name, implementing agency specified in addition to the details of the non-project based components. Project Based components have specific template for monitoring.

1.8.12 Annual Action Plan (AAP)

In some Schemes like NFSM, Livestock Health and Disease Control (LH&DC) ASCAD component, Extension Reforms Scheme etc, the Annual Action Plan is requested by the Centre from the states. States are requested to submit activity wise/intervention wise Physical target and financial requirement. In some of the Schemes, the tentative targets (annual outlays) are given by the GOI to each state, which in turn indicate component wise

district wise allocation. The agencies at the district level will prepare the annual action plan keeping in view their priority and potential and submit the plan to the State Level Agency. The targets are proposed by the States and the Centre/State level Committees approve/disapprove the targets and fund requirements. The releases are made on the basis of the approved targets.

1.8.13 Project Proposal

In some schemes like RKVY, States are required to prepare project proposal that are important for agriculture, horticulture and allied sector development, and submit to the State Level Committees for approval and Sanctioning of the amount. The state wise projects are in line with the SAP and DAP including SEWP. The project proposals cater to specify sector/area of focus. The monitoring of the progress made is project based monitoring. In NHM scheme also the project proposals are submitted by the State Horticulture Mission (SHM) to Central Ministry for approval.

1.8.14 Physical and Financial Targets

For monitoring of the physical and financial progress, the schemewise/subschemewise/componentwise/activitywise/sub-activitywise, physical and financial targets are specified by the GOI. For these set targets, achievement (progress) reports are submitted at various levels and monitored at affixed duration (monthly/quarterly/yearly etc). Unit for Physical Target is Nos/Lakhs/Crores/Acres/Hectares/Project etc. If for some of the component/activity/sub activity unit is project, then there is separate template for monitoring.

Funds are released yearly/installments based on the progress made.

1.8.15 Implementation Agency

Each Scheme is executed by the Implementing Agencies (IA). An Implementing Agency can be an institute, Government body, PSU, NGO etc. The responsibility of the IA is to execute the task assigned for particular scheme/sub-scheme/component/activity/sub-activity for which the funds were released to it on the basis of the targets fixed for them. The IA has to submit the progress report periodically and utilization certificate at the end of the financial year. The IAs can be linked with various other IAs below it and can monitor the IAs under it.

1.8.16 Beneficiaries

Under the various schemes of government, many benefits are provided. These benefits can be given to individual / community / self help group (SHG)/location/family.

For example: The beneficiary of National Scheme on Welfare of Fishermen, is a fisherman who receives financial assistance for construction of house, community hall for recreation and common working place and installation of tube-wells for drinking water and assistance during lean period through saving cum relief component.

An individual can be a woman, small farmer, marginal farmer, worker, SCST etc. Community can be benefitted when the benefit is for a large no. of people, in case building a farm pond. Some scheme target the whole family, for example subsidy on food items.

Benefits from the schemes can be some kind of material benefit, subsidy, training or loan to the beneficiary.

For Example: Material benefit in case of Scheme on Fisheries Training and Extension, to provide training for fishery sector so as to assist in undertaking fisheries extension programmes effectively and Loan in case of Gramin Bhandaran Yojna, for promotion of grading, standardization and quality control of agricultural produce to improve their marketability.

1.8.17 Restructuring of Schemes

Centrally Sponsored Schemes (CSS)

Need for Restructuring:

The number of CSS with small outlays do not do not achieve the objective of making an impact across the states. Such schemes are, therefore, not suitable as a CSS and need to be implemented by the States, unless required as part of convergence process of a broader scheme at the centre. 44% of the total CSS have an average annual outlay of less than Rs 100 crore. These schemes should either be weeded out or merged for convergence with larger sectoral schemes or be transferred to states, who can then continue with these schemes on their requirements.

A number of CSS aims to address issues which are important nationally, but the ground conditions amongst States requires different treatment. For example, development of animal husbandry infrastructure in different states requires different treatment. It is proposed that these schemes be restructured into ACA schemes in which, apart from core element, there if flexibility to the States to undertake activities depending on the developmental gaps in that area. This will require issuance of guidelines and flexibility to States to prepare schemes as in RKVY.

Restructured Categories:

The existing CSS will be categorized into three categories:

(a) <u>Category – 1: Flagship Schemes</u> which will address major national interventions required on education, health, irrigation, urban development infrastructure, skill development, employment and other identified sectors,

The Planing Commission has recognized 15 Flagship Schemes. These include 9 CSS schemes and 6 Schemes being implemented through Additional Assistance (ACA)/Central Sector (CS) Schemes. All these schemes have large outlays as mentioned earlier and the ability to make significant changes in the sectors to which these relate. These cover key areas of national importance like rural infrastructure, housing, employment, agriculture, education, health, power, irrigation, etc. Restructuring of these schemes will done after the review by the Steering committee so that the gaps are removed. It is suggested that the new Flagship schemes should have a minimum outlay of Rs 10, 000 crores over a periopd of Twelfth Plan.

(b) <u>Category – II: Major Sub-sectoral Schemes</u> to address developmental problems of sub-sectors of major sectors like **Agriculture**, Education and Health.

The second category should be schemes related to major depatments which have several sub-sectors. It will be useful to develop an sub-sectoral scheme for these sectors. Each sub-sector could have a core element which fully supports requirement of all states. The other component could be State specific component may vary in different states. A number of areas and interventions in it could be identified for this in the scheme and State Governments could choose from them. For this, States should have flexibility as part of the scheme. These Sub-sectors could be especially useful in Departments like Education, **Animal Husbandry** and Health. Guidelines for the schemes will be issued by the Administrative Ministry giving details of procedure at State/Central Government level.

(c) <u>Category-III: Sector Umbrella Schemes</u>, which will address the sectoral gaps to help improve effectiveness of plan expenditure.

The third category of schemes should be those which cover comparatively smaller Departments. To make an impact in development process at the national level, it is necessary that the size of schemes commensurate with this requirement. Earlier committee has recommended that schemes with annual plan outlay of Rs 300 crore may not be implemented as CSS. In view of thus, it will be useful that the schemes with small outlays should be either weeded out or merged as part of a large Umbrella Schemes. An Umbrella Scheme for the Department would provide flexibility to the implementing Departments to assess the sector's requirements in a comprehensive manner, identifying gaps and addressing these. It will have two parts. For the first part, Central Ministry would provide guidelines for the various components of the Umbrella Scheme, which it wishes to be implemented across the country in accordance with its norms. For the Second part, States will have flexibility to choose schemes for which a large list of areas, schemes and guidelines will be given by Administrative Minsitry similar to Category-II.

List of the Schemes in the above three categories is given in the Annexure-V

New CSS should focus only on major interventions required by national development needs. Such schemes should be Flagship Schemes (Category-I) and have a minimum Plan expenditure of Rs 10, 000 crore over the Five Year Plan period. New Schemes less than that should either be a part of the Major Sub-sectoral Schemes (Category-II) or Sector Umbrella Schemes (Category-III).

<u>ACA Schemes:</u> Funds are being transferred to States through ACA/Central Sector Schemes. The requirements of the States vary widely in some sectors. It will be useful to provide funds as ACA for such schemes in these sectors. RKVY will continue as Flagship schemes, after review and reforms by the Working Groups/Steering Committees.

Evaluation of CSS:

- Assessment by the professional Institutions
- Assessment by visits of experts to major project implementing States
- Assessment by other Individual experts by visits to the fields
- Sample survey may be carried out in selected states across the country to assess the impact and outcomes of the individual CSS.

Categorization of Schemes

SL.N	Ministry/Depart	Flagship	Sub-Sectorial Schemes	Umbrella	
0	ment	Programme		Schemes	

1	Department of Agriculture and Cooperation	 National Food Security Mission National Horticulture Mission National Mission on Seeds and Planting Material National Oilseed and Oil Palm Mission National Mission on Farm Mechanization and Energy National Mission on Sustainability Agriculture
2	Department of Animal Husbandry, Dairying & Fisheries	 National Plan for Dairy Development Development of Fisheries Managing Livestock
		4.

AININEAURE-IV

PROPOSED RESTRUCTURED CENTRALLY SPONSORED SCHEMES

	PROPOSED CENTRALLY SPONSORED SCHEMES				
SI. No.		2011-12 (BE) Rs. Crore	Schemes Proposed by CSS Committee		
	Schemes/Programmes		No. of Schemes	Details of the Schemes	
	DEPARTMENT OF AGRICULTUR	RE &	6		
	COOPERATION (13)		, in the second s		
1	National Food Security 1350			1. National Food Security	
1	Mission (NFSM)	1330		Mission (1)	
2	National Horticulture Mission	1200		2. National Horticulture	
-		1200		Mission (2 & 6)	
		1150		3. National Mission on	
3	Micro Irrigation			Sustainable Agriculture	
				(3,4,7,9,11 &13)	
4	Macro Management of	780		4. National Mission on Seeds	
	Agriculture (MMA) Scheme			and Planting Material (10)	
	Integrated Oilseeds, Oil Palm,			5. National Oilseed and Oil	
5	Pulses and Maize	550		Palm Mission (12, 8,5)	
	Development (ISOPOM)				
	Technology Mission on				
6	Horticulture for North East	500	500	6. National Mission on Farm	
	Region, including Sikkim,			Mechanization and Energy	
	Uttarakhand, H.P. and J&K				
_	Support to State Extension				
7	Programmes for Extension	500			
	Reforms				
8	National Bamboo Mission	100			
	Mission Mode Porject on				
9	Agriculture – National e-	90			
	Governance Plan (NeGP)				
	Governance Plan (NeGP)				

ANNEXURE-IV

PROPOSED RESTRUCTURED CENTRALLY SPONSORED SCHEMES

PROPOSED CENTRALLY SPONSORED SCHEMES				
SI. No.	Schemes/Programmes	2011-12 (BE) Rs. Crore	Schemes Proposed by CSS Committee	
			No. of Schemes	Details of the Schemes
10	National Mission on Seed (New Scheme)	50		
11	National Project on Management Soil & Health	30		
12	Technology Mission on Cotton (TMC)	14.95		
13	Rainfed Area Development Programmes	1		
	Sub-Total	6315.95		
D	DEPARTMENT OF ANIMAL HUSBANDRY, DAIRYING & FISHERIES (15)		3	
14	Livestock Health & Disease Control	395		1. Managing Livestock (ACA/CSS) (14, 15, 17, 20, 22, 25, 26, 27, 28)
15	National Project for Cattle & Buffalo Breeding	150		
16	National Diary Plan (Separate Scheme from 2011- 12)	100		2. National Plan for Dairy Development (16, 19, 21)
17	Special Package for 31 Suicide Prone Districts	98.69		
18	Development of Marine Fisheries, Infrastructure & Post Harvest Operations	71		3.Development of Fisheries (18, 23, 24) (ACA/CSS)

+

ANNEXURE-IV

PROPOSED RESTRUCTURED CENTRALLY SPONSORED SCHEMES

	PROPOSED CENTR	RALLY SPO	ONSORED	SCHEMES
Sl. Schemes/Programmes		2011-12	Schemes	Proposed by CSS Committee
No.	Schemes/Programmes	(BE) Rs. Crore	No. of Schemes	Details of the Schemes
19	Project for Dairy Development	51.25		
20	Centrally Sponsored Fodder Development Scheme	47.55		
21	Poultry Development (Improvement of poultry etc.)	45.7		
22	Livestock Insurance	40		
23	National Scheme of Welfare of Fishermen	39		
24	Development of Inland Fisheries & Aquaculture	24		
25	Establishment/modernisation of rural slaughter houses	3		
26	Utilisation of Fallen Animals	3		
27	Conservation of Threatened Livestock Breeds	2.5		
28	Livestock Extension and Delivery Services	0.01		
	Sub-Total	1070.7		

ANNEXURE-V

ADDITIONAL CENTRAL ASSISTANCE SCHEMES

ADDITIONAL CENTRAL ASSISTANCE (ACA) SCHEMES

si.	Schemes/Programmes	2011-12 (BE)	Schemes Proposed by CSS Committee	
No	Rs. Crore		No. of Schemes	Details of the Schemes
1	Jawaharlal Nehru National Urban Renewal Mission (JNNURM)	13700	1	JNNURM
2	Accelerated Irrigation Benefit Programme (AIBP)	12650	1	AIBP
3	National Social Assistance Programme (NSAP)	6158	1	NSAP
4	Rashtriya Krishi Vikas Yojana (RKVY)	7860	1	RKVY
5	Rajiv Gandhi Grameen Vidyutikaran Yojana (RGGVY)	6000	1	RGGVY
6	Restructured-Accelerated Power Development and Reform Programme (R-APDRP)	2034	1	R-APDRP
7	Backward Regions Grant Fund (BRGF), of which	9890	1	BRGF
	(a) State Component	4840		
	(b) District Component	5050		
	Total ACA	58292	7	
Note	Schemes 5 & 6 are Central Sector schemes w Implementing Agencies routed through REC and			

ANNEXURE-V

ADDITIONAL CENTRAL ASSISTANCE SCHEMES

OTHER ADDITIONAL CENTRAL ASSISTANCE (ACA) SCHEMES

SI. No	Other ACA Schemes	Proposed Scheme	2011-12 (BE)
1	Special Plan Assistance	To be continued	2600.00
2	Special Central Assistance (Untied)	To be continued	5400.00
3	Special Central Assistance, of which		4192.01
	(a) Grants under Proviso to Article 275(1)		1197.00
	(b) Border Area	To be continued	900.00
	(c) North Eastern Council		700.00
	(d) Bodoland Territorial Council		50.00
	(e)Development of Backward areas including Tribal Sub-plan, Bundhelkhand, KBK, Hill Areas & Other Backward Regions	To be continued as modified	1395.01
	ACA for Accelerated Programme for Restoration and Regeneration of Forest Cover	Part of 3(e)	0.00
	ACA for Drought Mitigation in Bundhelkhand Region	Part of 3(e)	1000.00
	Control of Shifting Cultivation	Discontinued and be taken up as part of overall Strategy of each State Plan	50.00
4	MPs Local Area Development Scheme	To be continued	1580.00
5	Additional Central Assistance for Externally Aided Projects	To be continued	11000.00
6	Assistance from Central Pool of Resources for NE & Sikkim	To be continued	800.00

ANNEXURE-V

SI. No	Other ACA Schemes	Proposed Scheme	2011-12 (BE)
7	Roads & Bridges	To be continued	2159.26
	National E-Governance Action Plan (NEGAP)	Can be merged with Central Sector Schemes of Department of IT	190.00
	Additional Central Assistance for Other Projects	can be merged with Normal Central Assistance	1000.00
		TOTAL	34213.28
Note:	 Till 2011-12, number of Other ACA Schem during 2011-12 are not included in the stat 	-	aving no allocation
	2. Normal Central Assistance to State/ UT's p	blan will continue	

ADDITIONAL CENTRAL ASSISTANCE SCHEMES

List of Division wise existing Schemes/Components and their Treatment in the XII Plan Period

ANNEXURE-II

(02.02.2012.)

			Treatment of the comp period i.e. Name of the the component is propo in XII PI	Scheme in which sed to be included
S.No.	Name of Division/ and existing Scheme	Components of the scheme mentioned in column 2	As intimated by DAC to Planning Commission vide letter dated 17th June, 2011	Present proposal
1	2	3	4	5
1	Agricultural Marketing Division			
1	National Institute of Agricultural Marketing (NIAM), Jaipur	Maintaining NIAM for running courses for agriculture graduates	Central Agriculture Infrastructure & Establishment Scheme (CAI&ES) (Marketing)	CAI&ES (Marketing)
2	Strengthening of Agmark Grading Facilities (SAGF)	Administering Agmark Act and modernisation of Laboratories	CAI&ES (Marketing)	CAI&ES (Marketing)
3	Small Farmers' Agriculture-Business Consortium-Agriculture- Business Development (SFAC)	Venture capital assistance for agri-business enterprises	To be scrapped	CAI&ES (Marketing)
4	Marketing Research and Information Network (MRIN)	and the second s	, Martine, e co autoria ante da constante alternation, alternation de la constante alternation, alternation	n an

Statement of restructuring proposal

		Developing and Maintaining AGMARKNET	CAIES (Marketing)	CAIES (Marketing)	
17.5		Computer, hardware and software is provided to State Agricultural Marketing Boards/Directorates	RKVY (Infra and Info)	CAI&ES (Marketing)	
5	Development/Strengthe ning of Agricultural Marketing Infrastructure, Grading & Standardization	Credit linked back ended subsidy is provided on capital cost for marketing infrastructure	RKVY (Infra and Info)	RKVY	
6	Gramin Bhandaran Yojana : A Capital Investment Subsidy Scheme for Construction/Renovatio n of Rural Godowns	Credit linked back ended subsidy scheme for construction of rural godowns	RKVY (Infra and Info)	RKVY	
п	Cooperation Division				
7	Cooperative Education and Training	Training and education of manpower in the cooperative sector	CAI&ES (Coopn.)	CAI&ES (Coopn.)	
8	Assistance to NCDC Programmes for Development of Cooperatives	Marketing, Processing Programmes in cooperatively under-developed states. Share capital participation in cooperative spinning mills.	CAI&ES (Coopn.)		
0		Integrated Cooperative Development Project in selected districts.			
		Assistance to National Cooperative Federations etc.			
9.	Rehabilitation and Reconstruction of Cooperatives.	niceshald) anno (hoda)	ne starten er sen e Ter sen er se er sen er sen		
10	Interest subvention on Loans provided by NCDC to Cooperatives			Schemes introduced in 2011-12 not yet approved.	
11	Support to NAFED		en of the second s	antino de la construcción Nel se angle travelar Nel se en angle travelar	
ш	Credit Division	grot statk,	Ittentos	and an an end of the	
12	Investment in Debentures of State Land Development Banks	Investment is made by NABARD, State Governments and GOI towards debentures floated by SLDBs / SCARDBs.	To be scrapped	To be scrapped. Central Government share may be financed either by NAFED or by State Government	

13	Pilot Modified National Agricultural Insurance Scheme (MNAIS)	Payment of premium subsidy	nha associant Allantici t	
14	National Agricultural Insurance Scheme (NAIS)	Corpus fund, indemnity claims, payment of premium subsidy etc	n an	
15	Pilot Weather Based Crop Insurance Scheme (WBCIS)	Payment of premium subsidy	National Farmers Income Security Scheme(NFIS)	National Farmers Income Security Scheme(NFIS)
IV	Crops division	CALES	r automnogo, rednistre	
16	Technology Mission on Cotton (TMC) – Mini Mission-II	Demonstrations, training, seed treatment, sprinkler sets, sprayers, surveillance of pests etc	To be scrapped	To be scrappedRKVY will take care of the activities.
17	Jute Technology Mission (JTM)- Mini Mission-II	Demonstrations, training, seed treatment, sprinkler sets, sprayers, surveillance of pests etc	To be scrapped	To be scrapped. RKVY will take care of the activities.
18	National Food Security Mission (NFSM)	Demonstrations, training, seed treatment, sprinkler sets, sprayers, surveillance of pests etc.	National Food Security Mission	National Food Security Mission
V	Agriculture Census Division	IANAGE BRADELL	e da promor 2	n manananan 1992: 1993: Shakaran Shar
1.00	Agriculture Census		nener på steller glød i 1919 – Aller	i and a second
19	angenal Rout de Stel	Quinquennial Agriculture Census through State Government-	CAI&ES	CAI&ES
	alle Learning	Situation Assessment Survey of Farmers - CAI&ES	(E&S)	(E&S)
VI	Dte. of Economics & Statistics	English St	in and	
	Studies on Inputs for Agricultural Economic Policy and Development	erotes que o restance front que o front que o restance re	Honey Marildon H Marine Anna A Marine Anna A Marine A Marine A	
20	a provid a c-sal-las geocretes totorio	Comprehensive Scheme for Studying the Cost of Cultivation of Principal Crops in India	na la senerios Máxilas senerios Martinesis mais Martinesis agos na la se	r s da as
	and	Agro-Economic Research Centers	CAI&ES	CAI&ES (E&S)
		Planning and Management of Agriculture	Milait	

		Strengthening of Agricultural Statistics and Policy Formulation		real Arrea Brainballé Arriñ Mitessauzetepia
		Drought Management (merged during 2007–08)	Billion and Constant and Consta	
21	Forecasting Agricultural Output Using Space Agro-meteorological and Land Based Observations (FASAL)	n and the second second more more	name Banda Banda Banda Banda	1444) 2 2 2 2 2 2 2 2 2 2 2 2 2 2 2 2 2 2
		National Crop Forecasting Centre etc. Institutionalization of space application in agriculture	CAI&ES	CAI&ES (E&S)
5.15	RA Diversion and	a superinterest.	hission - sand heads	· Feelmones
10.0	Improvement of	Timely Reporting Scheme (TRS)	igend jo Matematic inner Matematic inner	e Britania (Britania) Reference (Britania) Reference (Britania)
22	Agricultural Statistics (IAS)	Improvement of crop statistics (ICS) Establishment of an Agency for Reporting Agricultural Statistics (EARAS)	CAI&ES	CAI&ES (E&S)
	nak ana ta Lakaodala	Crop Estimation Survey on Fruits and Vegetables (CES- F&V))	CAI&ES	CAI&ES (Hort.)
VII	Extension Division	DORENK	lignen ist. Kolo verstand	D agree M
	Extension Support to Central Institutes/Directorate of Extension	Support to MANAGE, Hyderabad and Support to Extension Education Institutes	CAI&ES	National Mission on Extension
		National/International/Fairs/Exhi bitions	CAI&ES	National Mission on Extension
23	8.804C) 23.74	National Productivity Awards	CAI&ES	National Mission on Extension
		Gender Resource Centers	CAI&ES	National Mission on Extension
		Publicity Support to Agriculture	(CAI&ES	National Mission on Extension
		Human Resource Development Programme	CAI&ES	National Mission on Extension
24	Establishment of Agri-clinics and Agri- Business Centres	Delivery of extension and other services in a self- employment mode and implemented through identified nodal training institutions, MANAGE and	Scrapped as a separate scheme. Can be made a part of restructured sub- scheme of Support to Central Extension Institutes	National Mission of Extension

25	Mass Media Support to Agriculture	Provide informat		04/050	National Mission on
23	Extension	farmers throu Doordarshan an		CAI&ES	Extension
26	Support to State Extension Programame for Extension Reforms	Extension infrastr ATMA, Block Res Centre etc.		RKVY (Infra & Information)	National Mission on Extension
27	alden olden Alter ofge International	Conducting demon and using other agr extension tools trainings etc. for pr extension servi	iculture like oviding	RKVY (normal)	National Mission on Extension
vш	Information Technology Division	inser innedagt Noiseth	Land of Land	in tana an tanà. Ny INSEE dia mampina mandritra dia mampina mangkao minina mangkao minina minina minina minina minina minina mini Ny INSEE dia minina m	
	Strengthening /Promoting Agricultural Information System	stroh lanouaki Inisalist	ali bi investore bialed for projecta	nongran Ang Kapalan Mg Kapalan Mg Kapalan Mg Kapalan Mg	National Mission on Extension
	12 (m. 1944)	IT apparatus in D. field offices		CAI&ES	National Mission on Extension
28	Tot fampler plassif	Development of Agricultural Informatics and Communications, Agricultural Resources Information, Information Systems		CAI&ES	National Mission on Extension
	provid	AGRIS	NET	CAI&ES	National Mission on Extension
9	land D	Kisan Call	Centers	RKVY (Infra and Info)	National Mission on Extension
29	National e Governance Plan		notoriano nitrintat nitri glic	red gooing to be on a ficteriest of an and a registeries on	National Mission on Extension
IX	Horticulture Division			1	Pile Line
30	National Horticulture Mission (NHM)	Horticulture Develop selected districts of except in TMNE a	country	National Horticulture Mission	National Horticulture Mission
31	Technology Mission for Integrated Development of Horticulture in North Eastern States, Sikkim, Jammu & Kashmir, Himachal Pradesh and Uttarakhand (TMNF)	Mini Mission I: Res	search	Alterna Constantino de la constantino de constantino de la constantino de la const	National Horticulture Mission

ar 0.0	ally lagered	Mini Mission II: Production and Productivity	National Horticulture	National Horticulture Mission
		Mini Mission III: Post Harvest Management and Marketing	Mission	National Horticulture Mission
	nemari (Mini Mission IV: Processing		National Horticulture Mission
32	Micro Irrigation	Promotion of drip and sprinklers etc	National Sustainable Agriculture Mission	National Sustainable Agriculture Mission
33	National Bamboo Mission	End to end approach covering production, PHM and marketing for bamboo development	National Horticulture Mission	National Horticulture Mission
34	National Horticulture Board (NHB)	Back ended capital investment subsidy is provided for horticulture projects	National Horticulture Mission	National Horticulture Mission
ne nola Ni	104 incerto× lanatz I	Administration of National Horticulture Board	CAI&ES	CAI&ES
no tuolo m	Coconut Development Board including Technology Mission on Coconut	Integrated Development of the Coconut Industry	National Horticulture Mission	National Horticulture Mission
35	H. Garderick	Pilot Coconut Palm Insurance Scheme i.e. Payment of premium subsidy	e e e e e e e e e e e e e e e e e e e	National Horticulture Mission
	en de la companya de La companya de la comp	Administration of Coconut Development Board	CAI&ES	CAI&ES
36	Central Institute of Horticulture in Nagaland	Training, Demonstrations, Extension to farmers, entrepreneurs etc.		
37	Pilot Project for Replanting and Rejuvenation of Coconut Gardens in three districts of Kerala and Andaman & Nicobar Islands.	Rejuvenation of diseased and senile palms.	Should be scrapped. Remaining work can be done under RKVY	To be scrapped. RKVY only in r/o remaining work
x	Integrated Nutrient Management Division	ية من المربي (مربع	in di Notin	agalevec agalevec agalecitoH
38	The National Project on Management of Soil Health and Fertility	Grants to State Governments for Setting up of new soil testing laboratories	RKVY (Infra and Info)	National Mission of Sustainable

	no nomeniki Sectoreficiente (no	Grants to State Governments for Promoting use of INM	RKVY (normal)	Agriculture.
		Strengthening of central fertilizer quality control laboratories etc.	CAI&ES	CAI&ES
39	National Project on Organic Farming (NPOF)	Setting up of organic inputs units, training, demonstration and market development	RKVY (normal)	National Mission or Sustainable Agriculture.
		Maintaining National and Regional Centres of Organic Farming	CAI&ES	CAI&ES
XI	Macro Management Division	inite inite to the second	leved Bel	
1		(Nine components) i.e.ICDP- Rice.;ICDP-Wheat; ICDP- Coarse cereals; Integrated	nalat Talat	
- 199		Development Programme for Pulses and Oilseeds; SUBACS; Balanced and Integrated Use of Fertilizers	ing and a second se	
40	Macro Management of Agriculture (MMA)	and Pesticides;Promotion of Agricultural Mechanisation among farmers; National Watershed Development Project for Rainfed Areas;Soil Conservation in Catchments of	To be scrapped	To be scrapped.
		River Valley Projects and Flood prone Rivers; Reclamation and Development of Alkali and Acidic Soils.		antigers so Incorrectional Incorrectional Deservation Deservation
XII	Mechanization & Technology	-off and the second sec	An and Andrea (Ale Carl and Andrea Grant Andrea Martin and Andrea	
41	Promotion and Strengthening of Agricultural Mechanization through Training, Testing & Demonstration	Farm Machinery Training & Testing Institute (FMTTI) - (or Central institutions for Testing of Machines etc.)	Mission on Farm Mechanization and Energy	CAI&ES
		Training and demonstration by State Governments		Mission on Farm Mechanization and Energy

3	atriculty .	Grants to State	8 of shows	
	Post Harvest Technology and Management	Governments - Establishment of units to demonstrate and provide training on post harvest technology in association with ICAR –	RKVY (normal)	Mission on Farm Mechanization and Energy
кш	Natural Resource Management	CLOR SUR	na de la comencia	
	Soil and Land Use Survey of India	2011 YV241 1215 att		
-	6440	Conduct Rapid Reconnaissance Survey		
42		Conduct Detailed Soil Survey	CAI&ES (NRM)	CAI&ES (NRM)
		Development of Soil Resource Map Centres and Soil Information System		
		Soil Resource Mapping etc.		
43	Watershed Development Project for shifting Cultivation Area (WDPSCA)- Additional Central Assistance to State Plan Scheme	Administrative, development and rehabilitation of shifting cultivation areas.	Should be scrapped	National Mission o Sustainable Agriculture.
IVX	Plant Protection	policies and a second s	And an anna	
	Strengthening and Modernization of Pest Management Approach in India (SMPMA)		Frederika Re	
44		Promotion of IPM by: (i) Establishment of State Bio- Control Labs (SBCLs)/; (ii)State Pesticide Testing Labs (SPTLs);and (iii) Bio - pesticide Testing Facility to States.	RKVY(Infra.& Info)	RKVY
	Radin - CAD	Locust Control and Research	CAI&ES	CAI&ES
		Training in plant protection	CAI&ES	CAI&ES

		Integrated Pest Management including administration of	CAI&ES	CAI&ES
	- Instantin Stock mit	Central Integrated Pest Management Centres (CIPMCs)		CARLES
	in the second	Implementation of Insecticide Act	CAI&ES	CAI&ES
	egend a	And Anna Alberton (Printer	
45	Strengthening and Modernization of Plant Quarantine Facilities in India	Preclude entry of pest and diseases into the country through Plant Quarantine Stations	CAI&ES	-
46	Monitoring of Pesticides Residues at National Level	Monitoring of pesticide Residues through a chain of laboratories to create a national repository of pesticides analysis data	CAI&ES	CAI&ES
	National Institute of Plant Health Management (NIPHM)	Norman Marine Marine Marine Marine M	SANNAA .	
	généralti fina dange	Division of plant health	CAI&ES	
47	grinnell bra Ag 2011 (M	Division of plant quarantine and policy	· CAI&ES	
	Manual Dug	Division of pesticides and management	CAI&ES	CAI&ES
		Division of Information and Communication Technology	CAI&ES	
XV	Rainfed Farming System		o nat Tana alimina di banat Tana alimina	templand National
48	National Rainfed Area Authority (NRAA)	Advisory, policy making and monitoring body by rainfed agriculture in the country	CAI&ES	Transferred to Planning Commission
49	Rainfed Area Development Programme	Development of Rainfed Areas in the country	National Sustainable Agriculture Mission	National Sustainable Agriculture Mission
XVI	Secretariat Economic Service	at Paring Southers To be not	da Arreasen Antis en	
	Secretariat Economic		tines.	CAI&ES

	Service			
XVII	Seeds Division	PTAIAS STREAM		
8	Development and Strengthening of Infrastructure Facilities for Production and Distribution of Quality Seeds	Transport subsidy on movement of seeds	RKVY (Normal)	National Mission on Seeds and Planting Material.
	1	Establishment and Maintenance of Seed Bank	National Mission on Seeds and Planting Material	National Mission on Seeds and Planting Material
		Seed Village Scheme	National Mission on Seeds and Planting Material	National Mission on Seeds and Planting Material
50		Assistance for creation / strengthening of infrastructure facilities for quality seeds	Mission on Seeds and Planting Material	Mission on Seeds and Planting Materia
-		Assistance for boosting seed production in private sector	Mission on Seeds and Planting Material	Mission on Seeds and Planting Materia
		Assistance for seed export	Mission on Seeds and Planting Material	Mission on Seeds and Planting Materia
		Assistance for hybrid seed production	Mission on Seeds and Planting Material	Mission on Seeds and Planting Materia
		Application of bio-technology in agriculture	Mission on Seeds and Planting Material	Mission on Seeds and Planting Materia
-	ulite	National Seeds Research and Training Centre, Varanasi	CAI&ES	Mission on Seeds and Planting Material
		PPV&FR Authority		
		Strengthen and equip DUS Test Centers	Diversion 40 (ni) Communication	
-	Implementation of Protection of Plant	Establishment of library etc.	CANES	Neve 12-
51	Varieties and Farmers' Right Act, 2001	Establishment of Plant Varieties Protection Appellate Tribunal	- CAI&ES	CAI&ES.
		Contribution to Gene Fund	and the second second	- parting-
	ini magnati otanya	International seminars etc.	Developing of of	
xvm	Trade Division			
52	Capacity Building to Enhance Competitiveness of Indian Agriculture & Registration of Organic	Research studies, training data basis, registration charges etc.	To be scrapped	To be scrapped

1.8.18 As-Is and Gap Analysis

1.8.18.1 Scheme: National Horticulture Mission

1.8.18.1.1 Scheme Overview and As-Is

1	Name of Scheme	National Horticulture Mission (NHM)
---	----------------	-------------------------------------

2	Type of Scheme	Centrally Sponsored Scheme (CSS)
3	Year of	2005-06
-	Commencement	
4	Objectives	 To promote holistic growth of the horticulture sector through area based regionally differentiated strategies; enhance horticulture production and to assure nutritional security and income support to farm households and others. To establish convergence and synergy among multiple on-going and planned programmes for horticulture development and to promote, develop and disseminate technologies to generate employment for skilled and unskilled persons, especially unemployed youth.
5	Salient features	 The Mission envisages: An end-to-end approach covering production, post harvest management and marketing to assure appropriate returns to growers / producers Enhancement of acreage, coverage and productivity in potential belts / clusters. Adoption of a coordinated approach and promote partnership, convergence and synergy among R&D, processing and marketing agencies in public and private sector, at all levels. Promote, wherever practicable, National Dairy Development Board (NDDB) model of cooperatives to ensure support and adequate returns to farmers. Facilitate capacity-building and Human Resource Development.
6	Structure of Scheme	The Mission has a three-tier structure – National, State and District levels. National level: There is a General Council (GC) and an Executive Committee (EC).The GC, the policy making body, has been constituted under Chairmanship of the Union Agriculture Minister with the Ministers and Secretaries of Ministries/Departments concerned, Growers representatives and Experts, Chairperson, NABARD, and Director General, ICAR as Members. The Mission Director is the convener of the General Council. The Executive Committee (EC) headed by the Secretary (Agriculture & Cooperation) is oversees the activities of the Mission and approves the individual State Action Plans. State level: An Executive Committee under Chairmanship of the Agricultural Production Commissioner, Or Secretary (Horticulture/Agriculture) having representatives from the Departments concerned, the State Agricultural Research Institutes, Grower's Associations, etc. oversees the implementation of the programme in the State

	1	
		concerned. At the operational level, the State Governments have been given the freedom to nominate,(or create) a suitable autonomous agency registered under the Societies Registration Act for implementing the Mission at the State and District levels. District level. The District Mission Committee (DMC) is responsible for project formulation and monitoring. The DMC will generally be headed by the Chief Executive Officer (CEO) of Zilla Parishad /CEO of District Rural Development Agency (DRDA) having representatives from the line Departments concerned, Grower's Associations, Marketing Boards, Self Help Groups (SHGs) and other Non- Governmental Organisations as Members. The District Horticulture Officer / District Agriculture Officer will be the Member Secretary.
7	Funding Pattern	During Tenth Plan 100% assistance by Central Government and during 11th Plan 85% by Central Government and 15% by State Government.
8	Eligibility	The scheme is implemented by the State Horticulture Mission Societies and other Organizations who are provided grants-in- aid.
9	Area of Operation	All States & UTs except North Eastern States, Sikkim and the hilly States of Jammu & Kashmir, Himachal Pradesh and Uttarakhand.
10	Procedure to apply	Project proposals are to be submitted by the State Horticulture Missions to the Central Government for approval.
11	BE Outlay Year wise, during Eleventh Five Year Plan(Rs. crore)	2007-08 – 1150.00 2008-09 – 1100.00 2009-10 – 1100.00
12	Person to be contacted	Mission Director and Joint Secretary (NHM) Department of Agriculture and Cooperation, Krishi Bhawan, New Delhi-110114.

- The Mission has a three-tier structure National, State and District levels.
 - National level: There is a General Council (GC) and an Executive Committee (EC)
 - State level: State Level Executive Committee (SLEC)
 - **District level**: The District Mission Committee (DMC)
 - Structure and composition of NHM at National, State and District Level is shown in Annexure-II of guideline
 - Mission Interventions are well defined
 - Cost norm and pattern of assistance is listed in Annexure-II of guideline. It is given item wise
 - 85% by Central Government and 15% by State Government.
 - The scheme is implemented by the State Horticulture Mission Societies and other Organizations who are provided grants-in- aid.
 - State level agency will have the following functions:
 - I. Prepare Strategic/Perspective and annual State Level Action Plan in consonance with Mission's goals and objectives and in close coordination

with Technical Support Group, SAUs and ICAR institutes and oversee its implementation

- II. Organize baseline survey and feasibility studies in different parts (District, sub-District, or a group of Districts) to determine status of horticultural production, potential and demand, and tailor assistance accordingly. Similar studies would also be undertaken for other components of the programme
- III. Receive funds from National Mission Authority, State Government and other sources for carrying on mission's activities
- IV. Submit utilization certificate to concerned agencies.
- V. Release funds to implementing organizations and oversee, monitor & review implementation of the programmes.
- VI. Assist and oversee implementation of Mission's programmes in the State through Farmers, Societies, and NGOs, growers associations, self-help groups, State institutions and other similar entities.
- VII. Organize Workshops, Seminars and training programmes for all interest groups/associations at State level, with help of SAUs, ICAR Institutes, KVKs and other institutions having technical expertise.
- VIII. Furnish monthly progress reports to DAC and also upload same by 5 th of each month.
- IX. Operationalize Information Communication Technology (ICT) enabled Management Information System (MIS) up to grass root level and if need be develop and host its own web site.
- At District level, District Mission Committee (DMC) will be responsible for carrying forward the objectives of the Mission for project formulation, implementation and monitoring

1.8.18.1.2 Study of Existing MIS

There are two web based applications developed

- State Level Progress Monitoring System for National Horticulture Mission
- HORTNET

State Level Progress Monitoring System for National Horticulture Mission

- Basic mandate to facilitate physical and financial progress of NHM components
- Login is provided to
 - Centre
 - State
 - District
 - Agencies
- The physical and financial target data is entered by HQ for States with reference to annual action plans.
- The physical and financial target data is entered by State for District
- States compiles and enters physical and financial progress data on monthly basis.
- District compiles and enters physical and financial progress data on monthly basis.
- Agencies also reports physical and financial progress data on monthly basis
- Project based proposal under different category (Awareness program/FLD/GAP/HRD/Seed Infrastructure etc.) from states is captured in the system. Amount Proposed/Approved/Released is also captured.
- Fund is released in six installments center to state respectively.

- NHM HQ officials can also enter monthly physical and financial achievement data state wise if SHM officials have not entered data online
- Auto Feedback mechanism available where-in progress reports not submitted beyond cut-off dates are alerted and an auto email is sent to concerned.
- Generic reports are available at state and National Level

Features	Existing MIS	Gap Analysis with respect to E- monitor application
Scheme Information	Available	To be Provided as per standard framework.
Physical and Financial Progress Monitoring	Available. Till district level.	
Annual Action Plan(AAP)/ Project Proposal	Available Entered in the system by centre for information to states only.	Workflow based approval/Rejection/Pending not existing.
Utilization Certificates	Not Available	No workflow application for UC Automation
Fund Release/ Fund Utilization	Available Fund released information is maintained.	No details like BE, RE, Actual Expenditure, Major head, Minor head, Object and Funds pending. Flow of Fund below state is not there.
Beneficiary Detail	Not Available.	
Beneficiary Identification	Not Available	
Land Records Linkage	Not Available	
UID Linkages	Not Available	
Inputs Subsidy Request	Not Available	
Monitoring mechanism and Listing of Reports of Monitoring teams for each scheme	Not Available	
Listing Of Evaluation Reports and Calendar of activities	Not Available	
Calendar of activities for evaluation work	Not Available	
Convergence of schemes	Not Available	
Integration with other MIS	Not Available	
Search		
Grievance	Not Available	

HORNET

It is a workflow based application having following feature

Information Flow



- Preparation of Annual Action Plan
- Physical and Financial Monitoring
- Beneficiary Registration for availing benefits and status tracking.
- For getting the benefit one will have to register in the system. At the time of registration Personal Detail, ID(Ration Card No, PAN Card No, Election Voter ID No, Aadhaar No, Kisan Credit Card No), Address (State, District, Taluk, Hobli, Village, Habitation (for Karnatka)), Bank Detail, Land Record Detail(Survey No.(for Karnatka))
- Location based verification, progress monitoring and alerts.
- Some of the features are listed below

User	Features
Farmer	Farmer registration
	Apply for benefit like request for subsidy
	Subsidy details
	Grievance
	Grievance Status

Application filling Application verification Application Status Counselling Work progress/ achievement entry AAP- submission Grievance Reply/Forward
Application Status Counselling Work progress/ achievement entry AAP- submission
Counselling Work progress/ achievement entry AAP- submission
Work progress/ achievement entry AAP- submission
AAP- submission
Grievance Reply/Forward
Permit Generation
Application filling/ Approval
Fixing targets to Mandal Level Officers
Work progress/ achievement entry (Mandal Level Officer wise)
AAP (Mandal Level Officer wise)-submission
Grievance Reply
Expenditure Entry
Fixing targets of ADH official in district
Grievance reply/forwarding
View grievance reply
Application approval- project base
AAP Report
Budget release to district officer (non project based)
Achievement Report/ View
Expenditure report/ view
Monthly payment/Report

1.8.18.1.3 Gap Analysis and Conclusion:

Features	Existing MIS	Gap Analysis with respect to E- monitor application
Scheme Information	Available	To be Provided as per standard framework.
Physical and Financial Progress Monitoring	Available. Till mandal level. Target setting for State/District/Mandal level officer Achievement entry is done only	
Annual Action Plan(AAP)/ Project Proposal	at mandal level officer. Available AAP entry is done at Mandal level officer.	Workflow based approval/Rejection/Pending not existing. No request concept
Utilization Certificates Fund Release/ Fund	Not Available Available	No details like BE, RE, Actual
Utilization	Fund released information is maintained.	Expenditure, Major head, Minor head, Object and Funds pending. Flow of Fund below state is not there.
Beneficiary Detail	Available.	
Beneficiary Identification	For Farmer Registration, applying for benefit – verification is done by the concerned official by counselling. Farmer ID, personal, bank, land details are captured	
Land Records Linkage	Not Available It only capture Land Record information like khasra no, area and ownership details	
UID Linkages	Not Available It only capture UID (optional)	
Inputs Subsidy Request	Available	
Monitoring mechanism and Listing of Reports of Monitoring teams for each scheme	Not Available	

Features	Existing MIS	Gap Analysis with respect to E- monitor application
Listing Of Evaluation	Not Available	
Reports and		
Calendar of		
activities		
Calendar of	Not Available	
activities for		
evaluation work		
Convergence of	Not Available	
schemes		
Integration with	Not Available	
other MIS		
Search	Limited	
Grievance	Available	

1.8.18.2 Scheme: National Food Security Mission

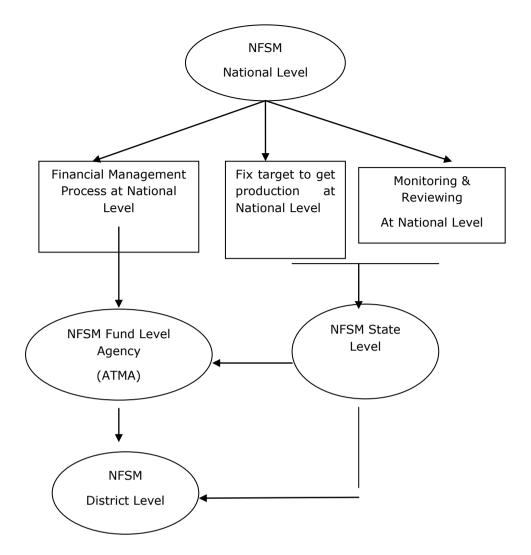
1.8.18.2.1 Scheme Overview and As-Is

1.	Name of Scheme	National Food Security Mission
2.	Туре	Centrally Sponsored Scheme
3	Year of Commencement	2007-08
4.	Objection	 Increasing production of rice, wheat and pulses by 10, 8, 2 million tonnes respectively through area expansion and productivity enhancement in a sustainable manner in the identified districts of the country. Restoring soil fertility and productivity at the individual farm level. Creation of employment opportunities. Enhancing farm level economy (i.e. Farm profits) to restore confidence amongst the farmers.
5	Salient features	 To achieve the above objectives, the Mission would adopt following strategies: Implementation in a mission mode through active engagement of all the stakeholders at various levels. Promotion and extension of improved technologies i.e. seed, Integrated Nutrient Management including micronutrients, soil amendments, IPM and resource conservation technologies along with capacity building of farmers. Non treasury route of funds flow to identified states and districts. Dedicated manpower in the form of Project management Teams is provided at National, State and District levels to catalyze involvement of technical and administrative institutions for improving the quality of service delivery.

		 Flow of funds would be closely monitored to ensure that interventions reach the target beneficiaries on time. Constant monitoring and concurrent evaluation for assessing the impact of the interventions for a result oriented approach by the implementing agencies.
6	Structure of Scheme	The Scheme is implemented with a well structured Framework. At National level Mission Director (NFSM) is supported by PMT and NFSM Cell. A similar structure is also provided at State and district level. The General Council under Agriculture Minister is the apex body for approving policy decisions other than change in pattern and rate of subsidy for different components. The State Action Plans are approved by NFSMEC chaired by Secretary (A&C). The Plans emanate from districts which are compiled at state level for the states concerned, and approved by SFSMEC under the chairmanship of Chief Secretary before submitting to NFSMEC.
7	Funding Pattern	100% Central Assistance
8	Eligibility	Identified districts in selected states depending upon Coverage and productivity of a crop.
9	Area of Operation	312 districts in 17 states.
10	BE Outlay Year wise, during 11 th Five Year Plan (Rs. Crore)	2007-08-400.00 2008-09-1100.00 2009-10-1350.00
11	Person to be contacted	Joint Secretary(Crops)/ Mission Director(NFSM), Department of Agriculture & Cooperation, Krishi Bhavan, New Delhi-110114.Ph:011-23381176 Director (Crops)/(NFSM), Department of Agriculture & Cooperation, Krishi Bhavan, New Delhi-110114. Ph: 011-23388579

- The National Development Council (NDC) adopted a resolution to launch a Food Security Mission comprising Rice, Wheat and Pulses to increase the production. Accordingly, a Centrally Sponsored Scheme, 'National Food Security Mission', was launched.
- National level Mission Director (NFSM) is monitoring at central level.
- Each state has NFSM Mission Directors for monitoring
- The National Food Security Mission has three components.
 - National Food Security Mission Rice (NFSM-Rice)
 - National Food Security Mission Wheat(NFSM-Wheat)
 - National Food Security Mission Pulses (NFSM-Pulses)
- Non treasury route of funds flow to identified states and districts
- 100% Central Assistance
- Districts are identified for each crop.

- State Agricultural Management & Extension Training Institute (SAMETI) at the State Level are the Implementation Agencies and the Agricultural Technology Management Agency (ATMA) at the district level are the Implementation Agencies.
- State Level Agency will receive fund directly from the National Food Security Mission to execute the approved Action Plan for the State.
- The State Level Agency will provide the required funds to the District Level Agency for execution of the programme at the district / Sub-District level.
- Mechanism of Fund Flow
 - Funds for implementing the Mission's programme will be directly released to the State Level Agency with the approval of the NFSMEC. The State Level Agency would make funds available to the District Level Agency in accordance with approved programme of the district. Funds would be released in instalments based on the progress reports and submission of utilization certificates.
 - The funds for the implementation of the activities of the components will be released by the State/District Level Agency to the nodal departments which will procure the required inputs for the district. The nodal departments will submit the utilization certificate to the State/District Level Agency which, will be compiled and a consolidated utilization certificate, duly authenticated by the DFSMEC and SFSMEC will be submitted to the Ministry of Agriculture, Govt. of India for further releases.
- Beneficiaries.
 - $\circ~$ At least 33% allocation of the fund is to be made for small, marginal and women farmers
- Pattern of assistance (Demonstration, Production, Maintenance, Distribution, Farm Machinery, Irrigation Devices, Plant Protection etc have the provision) is given into Annexure -III as Guidelines. It is component wise
- Pattern of assistance-RICE (Demonstration, Demonstration on System of Rice Intensification, Support for Promotion, Assistance etc have the provision) is given into Annexure- III as Guidelines (a). It is component wise
- Pattern of assistance-Wheat (Demonstration, Replacement, Assistance for local initiatives etc) is given into Annexure -III Guidelines (b). It is component wise
- Pattern of assistance-Pulses is given into Annexure -III as Guidelines (c). It is component wise



1.8.18.2.2 Study of existing MIS

Single Web enabled MIS has developed for monitoring of this scheme which includes following features.

- Three type of login's are been provided in the system
 - o Central
 - o State
 - o District
- In system Crop, Category, Intervention, Subcomponent wise physical and financial target and its achievement is maintained.
- Only Centre, State and District level users are only authenticated to use the system.

- For beneficiary purpose State, District, Sub-District, Panchayat wise
 - o Beneficiary Name, Father Name, Address, Khasara No., Phone No., Driver
 - Drive License, Kisan Card, Patta, Voter Card and others are captured for specific identification.
- Supplier database is maintained
- Input Supply information is also maintained. There are various items which are classified under Interventions by which subsidy is provided to the beneficiaries.
- Action Plan feature is available to find out the physical and financial requirement before setting the physical and financial target.
- Centre can fix the physical target and financial outlay for state after approval of State Action Plan.
- State can fix the physical target and financial outlay for district after approval of District Action Plan.
- Crop wise fund is maintained
- Quarterly progress is submit by district
- Fund allocation, unspent, expenditure and released is maintained
- Tour monitoring module is part of this system.
- State can even enter the data of district also.
- Progress monitoring can be done by National and State Level Bodies
- Report (T& A) can be taken category, crop wise
- Report (T& A) can be taken intervention, crop wise
- Base Line survey Module is also included in the system. The Objective of the base line survey is to establish the food security status of households in the project area before the start of project activities Provide information to measure the impact of project activities on household food security status.

1.8.18.2.3 Gap Analysis and Conclusion:

Features	Existing MIS	Gap Analysis with respect to E-monitor application
Scheme Information	Available	To be Provided as per standard framework.
Physical and Financial Progress	Available. Till district level.	
Monitoring		
Annual Action Plan/ Project Proposal	 Available Action Plan term is used for this feature. It is used by Centre and State only These three information is captured Tentative Target Proposed by GOI Target Proposed by State Target Finally Approved by GOI 	Workflow based approval/Rejection/Pending not existing.
Utilization	Not Available	No workflow application for UC
Certificates		Automation
Fund Release/ Fund	Available	No details like BE, RE, Actual

Features	Existing MIS	Gap Analysis with respect to
	-	E-monitor application
Utilization		Expenditure, Major head,
	Fund allocated and Fund	Minor head, Object and Funds
	released information is	pending.
	maintained.	Flow of Fund below state is not
Panafician / Datail	Available.	there.
Beneficiary Detail	Available.	
Beneficiary	Not Available	
Identification		
Land Records	Not Available	No linkages of beneficiary with land records.
Linkage	Only Khasara No of beneficiary is captured with respective	land records.
	different states land record	
	structure.	
UID Linkages	Not Available	No linkages of beneficiary with
		UID.
Inputs Subsidy	Not Available	
Request		
	Input supply information related	
	to beneficiaries are entered in	
BA 10	the system	
Monitoring	Not Available	
mechanism and		
Listing of Reports of Monitoring teams for		
each scheme		
Listing Of	Not Available	
Evaluation Reports		
and Calendar of		
activities		
Calendar of	Not Available	
activities for		
evaluation work		
Convergence of	Not Available	
schemes		
Integration with Not Available		
other MIS	Not Available	
Grievance	Not Available	

1.8.18.3 Scheme: Rashtriya Krishi Vikas Yojana (RKVY)

1.8.18.3.1 Scheme Overview and As- Is

1.	Name of the Scheme	Rashtriya Krishi Vikas Yojana
2	Туре	State Plan Scheme in the form of Additional
		Central Assistance
3.	Year of Commencement	2007-08
	Scheme	
4	Objectives	The broad objective of RKVY is to increase public investment to achieve 4% annual growth in agriculture and allied sectors in the 11th Five

		Year Plan by ensuring a holistic Development of Agriculture and allied sectors.
5	Salient features	The envisaged outlay of the Scheme is Rs.25000 crore for the 11th Five Year Plan. The scheme requires the States to prepare District and State Agriculture Plans. States will be eligible for receiving RKVY funds only if the baseline share of expenditure of the Agriculture and allied sectors in its total State Plan (excluding RKVY fund) is at least maintained and the District Agriculture Plan and State Agriculture Plan have been formulated by the State Government. The funds under the scheme are provided to the States as 100% grant. The distribution of the funds among the States is in two streams– Stream-I and Stream- II. Under Stream-I, at least 75% of the RKVY funds are made available for specific projects as part of the State and District Plans. Under Stream-II, up to 25% of the total RKVY funds to a State are made available for strengthening existing State Sector Schemes and filling the resource gap of the States. However, a state may choose to use its entire allocation under Stream-I but the reverse is not permissible. RKVY funds are routed through the State treasury and the State Agriculture Department, which is the nodal Department for implementing of RKVY in the State/UT.
6	Structure of the Scheme	RKVY is a State Plan scheme and funds are Routed through the State Treasury and State Agriculture Department is the nodal Department for implementation of the scheme which in turn reallocates the same to the concerned implementing departments/agencies.
7	Funding pattern	100% grant-in-aid as additional Central Assistance (ACA) to the State.
8	Eligibility	Assistance is provided only to the state Governments and UTs which fulfil the eligibility criteria mentioned in the guideline.
9.	Area of operation	All States and Union Territories.
10	BE Outlay, year wise, during 11 th Five Year Plan (Rs.in crore)	The details of the proposed outlay during the 11 th Five Year Plan are as under:- 2007-08 - 2008-09 - 2009-10 - Rs.5875 2010-11 - Rs.5875 2011-12 -
11	Person to be contacted	Joint Secretary(RKVY),Department of Agriculture & Cooperation, Krishi Bhawan, New Delhi-110114.

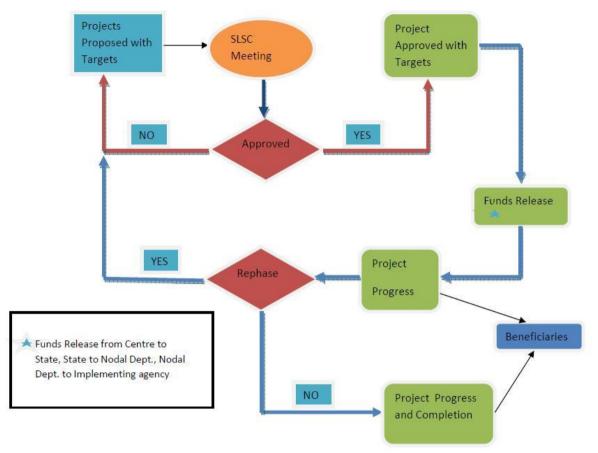
- RKVY is a State Plan Scheme, being implemented by the States; Respective States are required to take appropriate steps for identification of the projects that are important for agriculture, horticulture and allied sector development.
- The State Level Sanctioning Committee (SLSC) constituted under the Chairmanship of the Chief Secretary of the concerned State Government/UT approves the projects under RKVY.
- Funds are released to state government by the central government for implementation of the projects approved by the State Level Sanctioning Committee (SLSC).
- The funds under the scheme are provided to the States as 100% grant. The distribution of the funds among the States is in two streams Stream-I and Stream-II. Under Stream-I, at least 75% of the RKVY funds are made available for specific projects as part of the State and District Plans. Under Stream-II, up to 25% of the total RKVY funds to a State are made available for strengthening existing State Sector Schemes and filling the resource gap of the States.
- Stream-I is project-based.
- Stream-II processes are relatively more conventional.
- Fund is released in installment.
- RKVY funds are routed through the State treasury and the State Agriculture Department is the nodal Department for implementation of RKVY in the State/UT.
- State Agriculture Department (nodal Department) reallocates the fund to the concerned implementing departments\agencies.
- RKVY is applicable to the entire State Plan for Agriculture and allied sectors and seeks to encourage convergence with the schemes like NREGS, SGSY and BRGF.
- Area of focus under RKVY is defined. Under this there are components / activities which would be eligible for project based assistance under the Stream-I of the RKVY. For more detail please see its guideline (Please See Annexure –II)
- The State Agriculture Department is the nodal department for the implementation of the scheme. For administrative convenience and ease of implementation, the state governments may identify, or create an exclusive agency for implementing the scheme on the fast-track. The nodal agency/Agriculture department will be responsible for the following:
 - Preparing State Agriculture Plans (SAP) and ensuring the preparation of the District Agriculture Plans (DAP).
 - Effectively coordinating with various Departments and implementing Agencies, with respect to the preparation and appraisal of projects, implementing, monitoring, and evaluating them.
 - Management of funds received from the Central, and State Governments and Disbursement of the funds to the implementing agencies.
 - Furnishing of utilization certificates and quarterly physical & financial progress reports to the Department of Agriculture and Cooperation.
 - Establishing an effective Management Information System that is I.T. based as well as web enabled.

1.8.18.3.2 Study of existing MIS

There is only one MIS developed for monitoring of this scheme which has following features.

Original User Manual as Annexure-II

The system follows the flow which is stated as below:-



- Feature to Login is provided to States, Consultants and DAC only.
- States provide the proposed project detail with target. Component is also added if there are components.
- State can modify the status of proposed project as approved self, after getting approval in SLSC meeting.
- State can provide achievement for each project, quarterly.
- State can provide completion details for each project.
- State can provide beneficiary details for each project respectively.
- State can feed the data related to releasing of funds on the basis of project.

Note: - For more details see Annexure-II

1.8.18.3.3 Gap Analysis and Conclusion:

This MIS is used to monitor by centre only. States are entering data. There is no role below the state even no agency is using this.

Features	Existing MIS	Gap Analysis with respect to E-monitor application
Scheme Information	Available This is project based monitoring. Details of project cover district name as lowest information.	To be Provided as per standard framework.

Features	Existing MIS	Gap Analysis with respect
	No information below district level is	to E-monitor application
	there.	
Physical and Financial Available. Progress Monitoring Only state is providing input for projects.		State below agency is not involved in this system.
Annual Action Plan/ Project Proposal	Not Available States enter the proposed project and modify its status as approved after getting approved in SLSC meeting	Workflow based approval/Rejection/Pending not existing
Utilization Certificates	Not Available Project wise status of UC submission is there.	No workflow application for UC Automation
Fund Release/ Fund Utilization	Available Project wise fund is released in instalments to state level agencies only.	No details like BE, RE, Actual Expenditure, Major head, Minor head, Object and Funds pending. Flow of Fund below state is not there.
Beneficiary Detail	Available. Project wise beneficiaries (Others/SHG, Women, Small, Marginal, SC, ST)	
Beneficiary Identification	Not Available	
Land Records Linkage	Not Available	No linkages of beneficiary with land records.
UID Linkages	Not Available	No linkages of beneficiary with UID.
Inputs Subsidy Request	Not Applicable	
Monitoring mechanism and Listing of Reports of Monitoring teams for each scheme	Monitoring Format is available and List of filled Reports are not available	
Listing Of Evaluation Reports and Calendar of activities	Not Available	
Calendar of activities for evaluation work	Not Available	
Convergence of schemes	Not Available	
Integration with other MIS	Not Available	
Search	Project based search is only available, Across project search cannot be made	
Grievance	Not Available	

1.8.18.4 Support to State Extension Program for Extension Reforms

1.8.18.4.1 Scheme Overview and As- Is

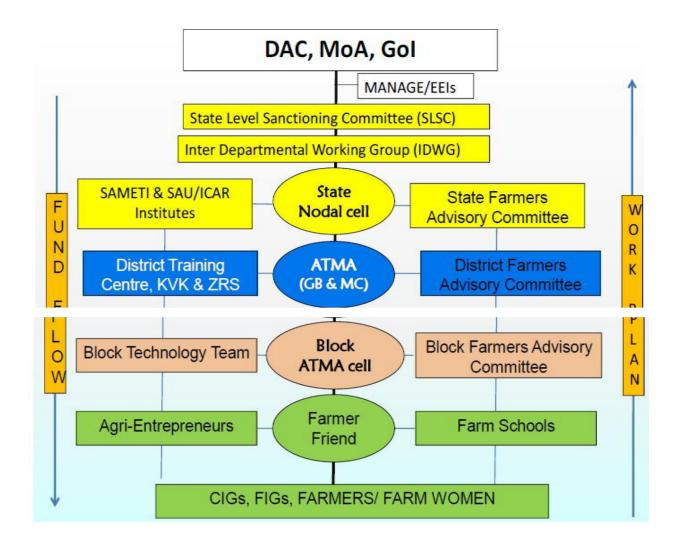
1	Name of Scheme	Supp	oort	То	State	Extensior	ר Pr	ogramme	For
		Exte	nsion	Refo	orms			-	
2	Туре	Centrally Sponsored Scheme (CSS)							
3	Year of Commencement	2005-06							
4	Objectives	The	sche	eme	aims	at provi	ding	decentral	ized,

		demand driven and
		Farmer-friendly extension services through active involvement of farmers, subject matter specialists, Non-Government Organizations, Krishi Vigyan Kendras (KVKs), etc. with a bottom-up approach.
5	Salient features	 Farmers are provided financial assistance to organize themselves in the form of groups around a particular commodity i.e. a Commodity Interest Groups (CIG), largely consisting of about 20 farmers. Such a farmers group could also be provided revolving fund assistance. Financial assistance is also provided to farmers for the following extension activities in agriculture and allied sectors : Training of farmers – within district, within state and inter-state. Demonstration on the field for farmers. Exposure visit to other districts within the State and to other States. Kissan Melas at district level. Setting up of Farm Schools at Sub-District / Panchayat level. A Farmers' Advisory Committee (FAC) is constituted to articulate farmer's interests within the Sub-District – preferably the leaders of Commodity Interest Groups at the Sub-District level to promote bottom -up planning and a scertain farmers' extension needs. In essence, FAC has a major role in ensuring that Government funds are utilized in line with the identified needs of the farmers. The highest decision making forum under Agriculture Technology Management Agency (ATMA) is its Governing Body which consists of officials concerned as well as representatives of farmers and others. The Governing Body of ATMA approves extension activities required to be implemented in the district and sanctions funds for the purpose. It also monitors implementation of the extension activities by the Governing Body of ATMA and this could be implemented by farmers' group
		 themselves. Other implementing agencies could be agri. entrepreneurs, NGOs, cooperatives, panchayats, private sector, BTT members etc. Another major feature of ATMA scheme is that it provides funds for extension activities in not only the agriculture sector but also all other allied sectors such as dairying poultry, fisheries,
		sericulture, horticulture etc.

		 Women farmers play a very significant role in farming operations. With a view to provide extension support, minimum 30% of funds under ATMA scheme are to be utilized for the benefit of women farmers.
6	Funding Pattern	90% by the Government of India and 10% by the State Governments
7	Eligibility	States Governments and Union Territory Administrations
8	Area of Operation	588 districts in all States and UTs except Chandigarh during Eleventh Plan period.
9	Procedure to apply	N.A.
10	BE Outlay Year wise,	2007-08 - 230.00 2008-09 - 298.00 2009-10 - 298.00 2010-11 - 676.99 2011-12 - 789.50
11	Person to be contacted	Joint Secretary (Extension), Department of Agriculture & Cooperation, Krishi Bhavan, New Delhi-110114.

- The institutional mechanism for extension under the Scheme has hitherto been as follows:
 - SAMETI is the State level institution catering to the training and HRD needs of extension functionaries.
 - Agriculture Technology Management Agency (ATMA) is an autonomous institution, is responsible for coordination and management of agricultural extension related work in the District.
 - Sub-District Technology Team (BTT) consisting of line department representatives in the Sub-District.
 - Farmers Advisory Committees at Sub-District level comprising a group of farmers to advise and provide inputs to the BTT.
 - The Farmer Friend (FF) will serve as a vital link between extension system and farmers at village level (one for every two villages).
- Supports to take up training and extension initiatives at State, District and Sub-District level
- Funding is 90:10 ratio between and center and state.
- Extension related activities are broadly termed as ATMA Cafeteria.
- As per the Cafeteria given by the center states submits the physical and financial requirement.
- The formal extension mechanism below the Sub-District level was mainly through Farm Schools.
- The State Level Sanctioning Committee (SLSC) set up under Rashtriya Krishi Vikas Yojana (RKVY) approves State Extension Work Plan (SEWP) which is a part of the State Agriculture Plan (SAP).

Navayuga Infotech



- Fund is released in installment
- Fund transfer
 - Centre to State(SAMITIs)
 - State(SAMITIs) to District(ATMA)
 - o Districts(ATMA) to line departments/ other agencies

1.8.18.4.2 Study of existing MIS

A web enabled MIS developed for the monitoring of this scheme which has the following features.

- Three type of login in provided in the system
 - Central (DAC)
 - o State
 - o District
- Component, Activity, Sub Activity wise physical and financial target and its achievement is maintained in the System.
- Target and Achievement are gender and category wise (male, female then Gen/SC/ST/OBC/Min). These categories are handled by making it as Sub Activity in the system, and it's optional.

- Only Centre, State and District level user is using the system
- Targets are set annually
- Monthly Progress Submission(Physical and Financial)
- Budget Module-Fund received and expenditure is maintained month wise for states, opening balance is also maintained in the system
- Original User Manual as Annexure-II

1.8.18.4.3 Gap Analysis and Conclusion

Features	Existing MIS	Gap Analysis with respect to E-monitor application
Scheme Information	Available	To be Provided as per standard framework.
Physical and Financial Progress	Available.	
Monitoring Annual Action Plan/ Project Proposal	Till district level. Not Available	
Utilization Certificates	Not Available	
Fund Release/ Fund Utilization	Available Fund received and expenditure is maintained month wise for states	No details like BE, RE, Actual Expenditure, Major head, Minor head, Object and Funds pending. Flow of Fund below state is not there.
Beneficiary Detail	Not Available.	
Beneficiary Identification	Not Available	
Land Records Linkage	Not Available	
UID Linkages	Not Available	
Inputs Subsidy Request	Not Available	
Monitoring mechanism and Listing of Reports of Monitoring teams for each scheme	Not Available	
Listing Of Evaluation Reports and Calendar of activities	Not Available	
Calendar of activities Not Available for evaluation work		
Convergence of schemes	Not Available	
Integration with other Not Available MIS		
Customized Search	Not Available	
Grievance	Not Available	

1.8.18.5 Agricultural Informatics and Communication Network (AGRISNET)

The objective of AGRISNET Project is to create a sustainable data bank of all Agricultural Inputs in the State of West Bengal containing entries for all relevant information pertaining to Agriculture and its related activities and to access the same through a secured Network

- AGRISNET is a Mission Mode Project under National e-Governance Plan of Government of India, Department of Agriculture & Co-operation, and Ministry of Agriculture has decided to launch a Central Sector Scheme titled, "Strengthening / Promoting Agricultural Informatics & Communications" of which one component is AGRISNET.
- This portal shall provide relevant information and services to the farming community and private sector through the use of information and communication technologies, to supplement the existing delivery channels provided for by the department.
- The portal provides the end users with the ability to access services through an online platform at their door-step.
- Development of Citizen Centric Applications and making the services available.
- Establishment of networking among all Agricultural Offices up to Sub-District level with State Department of Agriculture for improving information access and to provide advisory services to the farming community through use of ICT.
- The offices of Agriculture Department including the District/Sub-Division/Sub-District level offices need to be connected through a Network based on WBSWAN / NICNET.
- Improved information access and effective delivery of services to the farming community
- Establishing Agriculture on-line
- Faster and efficient Redressal of Farmers' Grievances
- Efficient and improved communication system among all the offices of the department of Agriculture in the state through the use of e-mails services
- Improved transparency and accountability of the Department
- Direct feedback from farming community to the decision makers in the state
- Better monitoring of Government Schemes, which directly impact the farmers
- Efficient management (Development, Conservation, allocation and utilization) of resources
- Improved productivity and profitability of farmers through better advisory systems
- Efficient & Increased utilization of Information by Stakeholders for their decisionmaking
- Foundation for development of e-business in Agriculture
- Better organizational efficiency and productivity
- Four Citizen Centric Applications and one Portal has been developed and implemented under this project. Citizen centric applications are:
 - Fertilizer Control & Management System
 - Certificate and Quality Control of Integrated Seed Management Information System
 - Project Monitoring System
 - o Generation of Soil Health Card
 - Agri-Portal(a Portal in Agriculture & allied sectors)

- o Information System on Plant Protection & Quality Control of Pesticides
- o Weather Watch Information System
- Under the project the following district has been covered so far: Malda, Murshidabad, Purba Medinipur, Bankura, Nadia, North 24-Paraganas, Coochbehar and Paschim Medinipur
- The DPR (Detailed Project Report) for the Govt. Of West Bengal has been submitted to DAC

Project Monitoring System (PMS)

- Generation of Target
- Generation of Procurement Orders.
- The offices of Agriculture Department including the District/Sub-Division/Sub-District level offices need to be connected through a Network based on WBSWAN / NICNET.
- Generation of information on allocations (Plan/Non-Plan) DDO-wise
- Generation of information on utilization of funds (Plan/Non-Plan) DDO-wise

Project Monitoring System has been developed for the Department of Agriculture, Government of West Bengal to ease the complexity and criticality of proper funds flow management, better management of projects and, may act as a bridge between the Department of Agriculture and the Finance Department.

This shall greatly facilitate the DDOs and their staffs who handle the funds, management decisions taken particularly those outside their individual programs, can have significant impact on the successful completion of their programs. The efforts shall be thus organized.

This application shall strive to address the following functionalities within the government domain:

Management Planning & Control of a Project/Accounting/Decision making on a PROJECT/IMPACT OF FINANCING a PROJECT/FINANCE/ACCOUNTABILITY. This would enable the Department of Agriculture, Government of West Bengal to retain the Physical and Financial achievement of a project undertaken.

For further Details please see Annexure-II

1.8.18.6 Development and Strengthening of Infrastructure facilities for Production and Distribution of Quality Seeds

1	Name of Scheme	Development and Strengthening of Infrastructure facilities for Production and Distribution of Quality Seeds
2	Туре	Central Sector Scheme
3	Year of Commencement	2005-06
4	Objectives	Up gradation of infrastructure facilities for production and distribution of quality seeds
5	Salient features	 To develop and strengthen the seed infrastructure facilities relating to processing, storage, production and distribution of certified/quality seeds and quality control arrangement of seeds To undertake measures for upgrading quality of

1.8.18.6.1 Scheme Overview and As- Is

		 farmer's saved seed, provide technical know-how to farmers in seed production To provide assistance for boosting seed production in private sector To establish and develop seed bank To promote use of biotechnology in agriculture To promote cereal hybrid seeds To make available seeds to the farmers during natural calamities like droughts, floods, disease outbreaks etc. To provide Transport Subsidy on movement of seeds for North Eastern States, Sikkim, Himachal Pradesh, Jammu & Kashmir, Uttarakhand and thehilly areas of West Bengal to ensure timely availability of certified/quality seeds at reasonable price to the farmers in remote areas. To strengthen the Seed Quality Control Organisations i.e. State Seed Certification Agencies and Seed Testing Laboratories to regulate the quality of seeds distributed to the farmers To promote seed production for exports to augment income of farmers, create employment opportunities and earn foreign exchange. To establish and strengthen the National Seed Research and Training Centre (NSRTC), Varanasi to impart training to people working in the seed sector To provide Secretariat support to Central
		Seed Committee(CSC) and Central Seed Certification Board (CSCB)
6	Structure of Scheme	 Components of the scheme are Transport Subsidy on Movement of Seeds Establishment and Maintenance of Seed Bank Quality Control Arrangement on Seeds – National Seeds Research and Training Centre (NSRTC), Varanasi, UP). Seed Village Scheme Assistance for creation/strengthening of infrastructure facilities for production and distribution of quality seeds Assistance for Seed Export Assistance for Hybrid Seed Production Application of Biotechnology in Agriculture
7 8	Funding Pattern Eligibility	100% assistance by Government of IndiaAgricultureDepartmentOperationOperationDepartmentOperation
0		Governments/Union Territory Administrations, State

		Seeds Corporations, State Seeds Certification Agencies, National Seeds Corporation, State Farm Corporation of India, Krishi Vigyan Kendras, State Agricultural Universities, ICAR, NCDC, nationalized banks, cooperatives, farmers, NGOs and the private sector.
9	Area of Operation	All States and Union Territories in India
10	Procedure to apply	As per detailed guidelines for each component of the scheme
11		2005-06 - 25.50 2006-07 - 90.00 2007-08 - 97.57 2008-09 - 150.00
12	Person to be contacted	Joint Secretary (Seeds), Department of Agriculture & Cooperation, Krishi Bhavan, New Delhi-110114. Director (Seeds), Department of Agriculture & Cooperation, Krishi Bhavan, New Delhi-110114.

- Transport Subsidy on Movement of Seeds
- Establishment and Maintenance of Seed Bank
- Quality Control Arrangement on seed Bank
- Seed Village Programme
- Quality Control Arrangement on Seeds- National Seeds Research and Training Center
- Assistance for creation of infrastructure facilities in public sector
- Assistance for boosting seed production in private sector
- Human Resource Development
- Assistance for seed Export
- Promoting Hybrid seeds in Rice
- Formulation and Implementation of Policy and Programmers on quality seed production.
- To recommend proposals for import and export of seed planting materials.
- To Supplement the efforts of states/union/ territories in production and distribution of certified / quality seeds.
- To deal with matters relating to intellectual property rights in agriculture, biodiversity, international treaty on plant generic resources for food and agriculture, UPOV Convention, import/Export of seeds.
- Matters relating to central PSUSs-National seeds Corporation and state farms corporation of India.
- Matters relating to protection of plant 'varieties and farmers' rights (PPV&FR) Authority and national seeds research and training center (NSRTC), Varanasi.

1.8.18.6.2 Study of existing MIS

No MIS for study.

1.8.18.6.3 Gap Analysis and Conclusion:

Features		Gap Analysis with respect to E-monitor application
Scheme Information	Available	To be Provided as per standard framework.
Physical and Financial Progress Monitoring	Not Available.	
Annual Action Plan/ Project Proposal	Not Available	
Utilization Certificates	Not Available	
Fund Release/ Fund Utilization	Not Available	
Beneficiary Detail	Not Available	
Beneficiary Identification	Not Available	
Land Records Linkage	Not Available	
UID Linkages	Not Available	
Inputs Subsidy Request	Not Available	
Monitoring mechanism and Listing of Reports of Monitoring teams for each scheme	Not Available	
Listing Of Evaluation Reports and Calendar of activities	Not Available	
Calendar of activities for evaluation work	Not Available	
Convergence of schemes	Not Available	
Integration with other MIS	Not Available	
Customized Search	Available	
Grievance	Not Available	

1.8.18.6.4 Input Subsidy

As-Is Process on dissemination of Input subsidy under Farm Machinery in 7 Pilot states

Input Subsidy on Farm Machinery to Farmers:

Process identifies in Applying Subsidy at BAO/DAO office till its disbursement

- Enquiry and filling of Application to apply for subsidy in purchase of Implement
- Consultation at BAO/DAO office with briefing on the financial assistance can be given through various schemes and necessary documents required
- Submission of Application along with required documents
- Application Verification at BAO/DAO office
- Processing of Application for issuing POs to vendors/farmer to deliver/procure the sanctioned implement
- The processing of Application form, approval for disbursement and issue of Pos can take place between District Agriculture Office, Engineering and Horticulture office.

Case – 1: PO is issued to Vendor – Vendor delivers the sanctioned item to farmer while farmer pays the remaining amount (other than subsidy amount). Vendor submits the proof of delivery at DAO to claim the subsidized amount.

Case -2: PO is issued to farmer - He Purchases the implement from the Govt. authorized dealer by paying 100% amount and submits the bills to DAO to claim the subsidy amount. After verification, the subsidized amount is released to farmer.

Case – 1: Subsidy is given to Farmer and claim is made by Vendor (As Is Process):

The subsidy amount with respect to price of the Implement is provided by the government on the Farm machinery equipment under various schemes. This subsidy amount can be different for the same Farm Machinery under different schemes.

The below section describes the how the subsidy benefit is availed by the farmer and payment of subsidy amount goes to the Vendor.

- 1. The Farmer goes to agriculture office at Sub-District/Taluka/sub-divisional level /DOA and applies on application Form to avail subsidy.
- 2. The Agriculture officer tells the scheme under which the Farm machinery equipment can be bought and necessary document required along with application
- 3. The Farmer applies for buying the Farm Machinery under a particular scheme
- 4. At local level a committee is formed, which decides whether the farmer can be given the Farm machinery as per the document provided by farmer
- 5. The member of this local level is not fixed.
- 6. This application is then send to DoA.
- 7. The Farmer pays the amount excluding subsidy amount of Farm Machinery to DoA.
- 8. The DoA then issues the Purchase Order to the Vendor empanelled with DoA.
- 9. The Farm machinery is delivered to the farmer.
- 10. The Vendor submits the documents to DoA regarding the delivery of Farm machinery to the Farmer
- 11. The DoA pays the subsidy amount to the vendor.

Case -2: Subsidy is claimed by Farmer after purchase (As Is Process)

The below section describes the how the subsidy is claimed by the farmer and payment of subsidy amount to the farmer.

- 1. The Farmer goes to agriculture office at Sub-District/Taluka / sub-divisional level /DOA to buy Farm machinery equipment.
- 2. The Agriculture officer tells the scheme under which the Farm machinery equipment can be bought and necessary document required along with application
- 3. The Farmer applies for buying the Farm Machinery under a particular scheme
- 4. At local level a committee is formed, which decides whether the farmer can be given the Farm machinery.
- 5. The member of this local level is not fixed.
- 6. This application is then send to DoA
- 7. DOA issues sanction for purchase the implement.
- 8. The Farmer pays the subsided amount of Farm machinery to DoA.
- 9. The DoA then issues the Purchase Order to the Vendor empanelled with DoA.
- 10. The Farm machinery is delivered to the farmer.

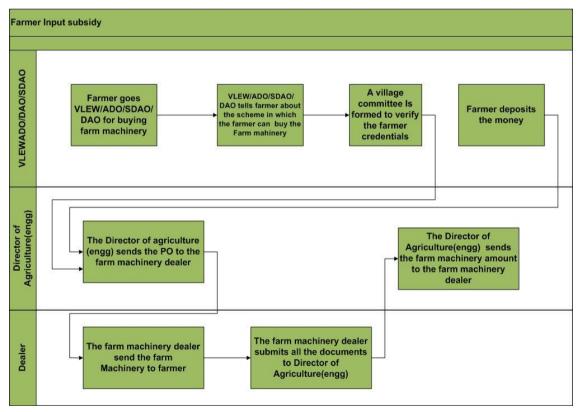
11. The DoA Pays the subsidy amount to the vendor.

Study on Process of Disbursement of Input Subsidy given to Farmer for Procurement of Farm Machinery in 7 Pilot States and Non-Pilot State – Orissa

1. <u>Assam</u>

As Is Process

- 1. The Farmer goes to the (Village level extension worker) VLEW/ADO/SDAO/ DAO/Director of agriculture to apply for farm machinery.
- 2. The VLEW/ADO/SDAO/DAO/ Director of agriculture tells the farmer in which scheme run by Assam State Govt. can the farm machinery can be purchased.
- 3. A committee at Sub-District level is formed to verify whether the farmer application can be processed.
- 4. Once the application is approved then this application is send to the Director of agriculture Engg. Section. This application is send to Asst Engg. or Executive Engg.
- 5. The Director of agriculture Engg. Section sends the Purchase order to the farm machinery dealers registered with them.
- 6. The farmer deposits the amount to the Director of agriculture
- 7. The farm machinery dealer sends/deliver the farm machinery equipment to the farmer.
- 8. The farm machinery dealer submits the entire relevant document to the Director of agriculture Engg. section for getting the subsidy amount
- 9. The subsidy amount get transferred to dealer's bank account/collect the draft.



Part payment made by farmers and Subsidy is claimed by dealer after delivery (Received from DIO, Tezpur)

- 1. The District Agriculture Officer (E.E.Agril) shall provide the details of farm machineries, its prices and its dealer's details to Sub-District Agril. Officer.
- 2. The farmers shall get the details of his credentials (Land holding caste, gender, bank passbook & group photo as well as registration certificate in Case of S.H.G, Identification letter from Panchayat) and as per eligibility criteria selects a suitable scheme under guidance of Sub-District Agril Officers.
- 3. The farmers shall submit forms/incorporate in the prescribed format the details of credentials as stated above which are specially developed to suit specific machinery under a particulars scheme/Project. Other necessary certification such as irrigation potentiality, fertilizer consumption and any other measurable agriculture based assessment shall be done by the Sub-District Agril. Officer. Scanned copy of documents is submitted in support of the application. The farmer receives SMS/alert on application submission.
- 4. The Sub-District Agril. Officer shall receive alert massage for the application received. He shall verify the details and forward the application to District Agril. Officer (Executive Engineer Agril). The farmer gets SMS /alerts on rejection / suggestions for modification with the reason or escalation to the next level.
- 5. The District Agril. Officer (E.E. Agril) shall receive the alert message for the forwarded application the District Agril office (E.E.Agril) shall examine the application and places before the selection committee.
- 6. The sanction of approval to farmer is done by District Agril. Officer (E.E.Agril) the farmers get the SMS/ alert on approval. Further the farmer is asked to deposit beneficiary share of the machinery except the subsidy amount.
- 7. The farmer deposits the required amount in form of Bank Draft pledged in favor of respective dealer & purchases the implements from one of the earmarked dealers.
 - The beneficiaries share is released to the dealer directly by Dist. Agril. Office (EE Agril.)
 - The dealer submits the billing detail of purchase countersigned/ certified by Dist. Agril. Office (EE Agril) to Directorate of Agriculture (C.E. Agriculture).
 - The Directorate of Agriculture (C.E. Agril.) shall examine the purchase details and prepare the release of subsidy to the dealer.
 - The dealer get SMS alert on reimbursement of subsidy amount to collect subsidy from Directorate of Agriculture.
 - The subsidy is collected by dealer.

2. Himachal Pradesh

No information on the process of farm machinery subsidy, except during conversation a list having Farm machinery s along with the subsidy, was provided by Dr. R.S.Thakur, Agriculture Directorate, Shimla, HP.

Process-II: Subsidy on Farm & Machinery Implements (Mail received on 04/04/2012).

- 1. Panchyats give their demand to AEO/ADO circle.
- 2. AEO/ADO submits the compiled demand to SMS Development Sub-District (Sub-District Hq.).

- 3. SMS Development Sub-District compiles the demand and submits to the Deputy Director of Agriculture (Distt. Hq.).
- 4. Deputy Director of Agriculture compiles the demand and submits to the Director of Agriculture (State Hq.).
- 5. Director of Agriculture give the supply order to the firm, having rate contract of controller of store as per requirement and subsidy allocation of the District.
- 6. Deputy Director of the concerned District receives the supply after pre-dispatch inspection by him.
- 7. Deputy Director further supplies the implements to the Sub-Districts and ultimately it reaches to ADO/AEO circle.
- 8. The farmers receive the implements on subsidy after doing the codal formalities of filling up the subsidy forms and its verification by the Pradhan/ Patwari of the concerned Panchyat.
- 9. AEO/ADO raises the subsidy bills to Deputy Director of Agricultureafter physical implement/ion of the machineryvarificat through SMS of concerned Development Sub-District.

3. Jharkhand

No information regarding Farm Machinery from Jharkhand. Shri RP Singh, Director, Soil Conservation & Farm Machinery, had clearly denied giving any information because he had recently appointed head of the Farm Machinery Department.

4. <u>Karnataka</u>

Case 1-Subsidy is given to Farmer for purchase of Farm Machinery

- 1. The farmer shall get the details of his credentials under the guidance of RSK or ADA agriculture officer
- 2. Following RSK as the lower level of Farmer's Credential Verification
- 3. Manufacturer collects the application by farmer and submit application and upload documents
- 4. Application Verification done by ADA (Taluk Assistant Director of Agriculture)
- 5. Approved application goes to JDA for verification (District Joint Director of Agriculture)
- 6. JDA will forward the application to Head office and the sanction of approval to farmer is done by Head office by examining the application and the availability of funds under the proposed schemes
- 7. Farmer will submit the Farmer share depend upon the selection criteria to ADA and the same will be sent to the concerned Manufacturer
- 8. ADA will prepare a DC bill against the Manufacturer under specific Head Of Account which has sufficient grants
- 9. The Manufacturer get SMS/alerts on re-imbursement of subsidy amount to collect the draft from the ADA
- 10. The subsidy amount get transferred to manufacture's bank account/collect the draft

Case 2- Subsidy claimed by farmer (100% Paid by Farmer)

- 1. The farmer shall get the details of his credentials under the guidance of RSK or ADA agriculture officer
- 2. Manufacturer collects the application by farmer and submit application and upload documents
- 3. Application Verification done by ADA and selected farmers list goes to JDA. JDA will forward the application to the Head Office, from head office sanction of approved farmers list will be sent to ADA and SMS/alert's sent to Farmers
- 4. Manufacturer submit the sanction letter of purchase implements to ADA
- 5. ADA examines purchase details and prepare the DC Bill on behalf of Farmer name
- 6. Farmer gets SMS/alerts re-imbursement of subsidy amount to collect draft from the ADA
- 7. The subsidy amount is released through cheque to Farmer.

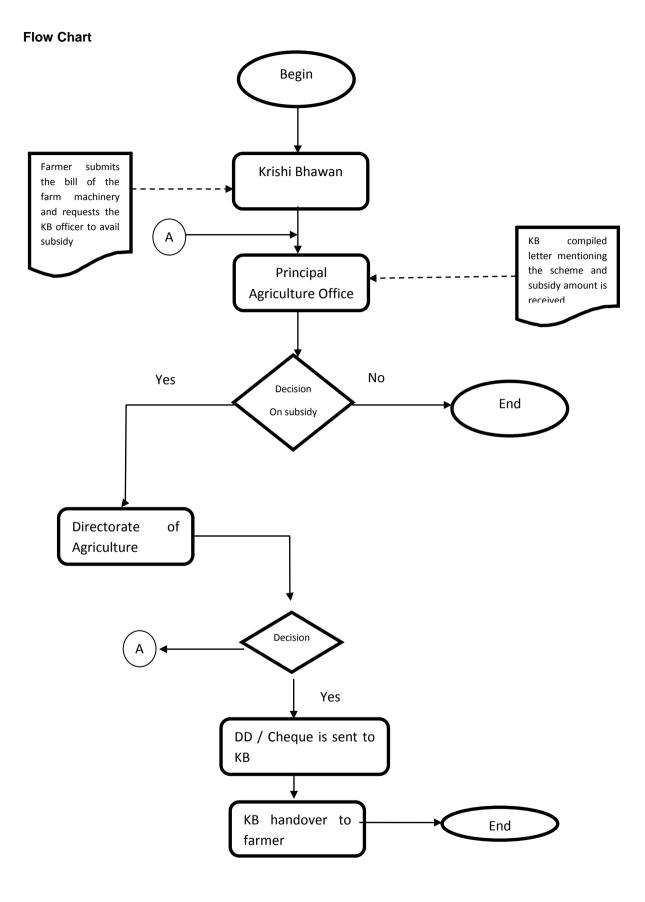
5. <u>Kerala</u>

As-Is-Manual

- 1. Three schemes available for farm machinery
- 2. Agriculture Officer's (AOs) and Engineers will collect requirements / need of the Farm Machinery from each Panchayat and submits the report to DOA.
- 3. Director of Agriculture (DOA) will then send a report to central as per the need.
- 4. Later, DOA will allocate funds to each district which in-turn will be used to procure machinery as per requirement and distributed to farmers.

Subsidy:

- 1. Farmer will produce the bill in the nearest Krishi Bhawan and asks the AO's help to avail subsidy under a scheme.
- 2. AO will then compile a letter to DOA to issue a cheque for the subsidy amount to be given to farmer.
- 3. DOA will review the bill and any previous records of the person (whether he availed any subsidy earlier or is this misuse etc.)
- 4. DOA then issues and sends a check which amounts as per the government guidelines.
- 5. Support: there are also engineers under each Sub-District who supports the farmers in repairing / using the Farm machinery's.



6. Madhya Pradesh

Mr. Anil Porwal, Agriculture Engineer of DAE, MP State said that they are not satisfied with their existing Subsidy transfer process. The new process of subsidy transfer is under study. However, the existing methodologies of disbursement are as follows.

- 6. Farmer shall approach the District Agriculture Office and fill up the application form and submit the same to the DAO.
- 7. DAO shall examine the application, asses the fund availability and calls the applicant to advice for schemes and funds to be provided. The Applicant is also advised for necessary documents (Photo, personal and Land Credentials details verified by Panchayat).
- 8. The DAO office asses the complete application and approves it.
- 9. The sanction letter is issued to Farmer to get the Implement purchased by 100% payment from Govt. authorized dealer.
- 10. The Applicant submits the proof of purchased implement (Bills and delivery challan) to claim the subsidy.

7. <u>Maharashtra</u>

No information on the process of farm machinery subsidy, except that it was told that, it is based on the Budget Distribution System (BDS).

Non-Pilot States - Orissa

The system is implemented and the descriptions are as follows:

- 1. Farmer will fill up the application form and submit to the DAO.
- 2. DAO will then register this application according to the availability of the target and system will generate the permit order.
- 3. After generation of Permit order SMS and Email will be generated and sent to the concerned vendor for the supply of the Machinery.
- 4. Registered vendor will supply the machine. Then he will fill up the machine Details online and computer generated SMS will go the concerned AAE for verification automatically.
- 5. AAE will check the details and set the date for verification of machinery.
- 6. After verification, computer generated SMS will go to the registered vendor.
- 7. Then vendor will submit their bill directly to APICOL for release of subsidy.
- 8. APICOL will verify all the details related to this and then finally release the subsidy to the farmers/ vendor accordingly.

Agriculture Promotion and Investment Corporation of Orissa Ltd. (APICOL) is a corporation of Govt. of Orissa.

Chhattisgarh:

- 1. System starts from district and partially workflow process is computerized ;
- 2. Farmer is called for schemes and benefits, no On-line guidance

Andhra Pradesh: As-Is-Manual

- 1. The Allocation of funds is given to the JDA of the district from O/o C&DA.
- 2. The funds (component wise i.e., Gen, SCP and TSP) are reallocated to respective ADA Division wise by JDA concerned. ADA has to allocate to the mandals in the division.
- 3. The information on subsidy set by the Department for different items will be made available with Mandal Agricultural officer and Agros and farmers.
- 4. Applications are to be obtained from the farmer in the format sent (in telugu) for collecting the information in the month of February 2012) during Rythu bata programme. Same can also be used in Rythu Chaitanya Yatra Programme.
- 5. Farmers can directly submit the applications downloaded from the website *http://www.apagrisnet.gov.in/, http://www.apagri.gov.in/* to either ADA or JDA. MAO should supply information of Companies list and subsidy portion to the farmer.
- 6. Mandal Agricultural officer will enquire and list out and submit the eligible beneficiaries on priority basis.
 - o The Mandal Agricultural officer has to prioritize based on the following points
 - 1. Farmers who have not availed earlier should be given preference
 - 2. SC or ST or Women beneficiaries to be given preference.
 - 3. Practicing farmer should be given preference category-wise.
 - \circ 4. Farmers who apply for standard equipment should be given preference.
- 7. MAO has to recommend the application to the ADA of the division.
- 8. ADA has to accord the sanction letter for eligible beneficiaries along with the booklet giving details of the items and subsidy allowed along with the addresses of the approved suppliers.
- 9. Beneficiary will directly apply to the company of his choice along with the DD (for the non subsidy portion) payable by him in the name of the supplier.
- 10. Beneficiary has to submit the copy of the purchase order, along with Xerox copy of the DD given to Mandal Agricultural officer.
- 11. Supplier has to submit the invoice, UC, photograph (of beneficiary along with the implement taken on the day of supply). The photograph should be taken by a camera by setting the mode in the camera to print the date and time on the photograph.
- 12. UC should be directly be submitted by the supplier to ADA Office. Copies should be marked to JDA and MAO.
- 13. JDA has to consolidate the UCs and invoices and send them to Agros District office.
- 14. Mandal Agricultural officer should record the stock supplied to the beneficiary in the Stock book to be maintained at the office. Format is given.
- 15. Agros District offices forward the consolidated UCs and invoice copies and sends to Agros Head office.
- 16. Agros Head office submits an invoice claiming for subsidy to be given to suppliers.
- 17. Agros Head office will transfer the subsidy amount through RTGS/ NEFT/ DD to the supplier bank account.
- 18. District level **Quality Control Teams** will be constituted by JDA with following members

- 19. Representative from University
- 20. Farmer representatives from ATMA Board

1.8.18.7 E-Monitor & CPSMS integration

1.8.18.7.1 Introduction

Central Plan Scheme Monitoring System (CPSMS) is a web enabled application, developed by the office of the CGA to serve as a common platform for monitoring of the Central Sector and Centrally Sponsored Schemes

1.8.18.7.2 About CPSMS

There are over a 1045 Centrally Sponsored and Central Sector Schemes being implemented through the different ministries of the Government of India. Given the diversity in the implementation hierarchy, the number of implementing units and the geographical reach of these schemes it has been a challenge to have meaningful information on these schemes. Thus the need for a central monitoring, evaluation and accounting system for the Plan Schemes has been widely acknowledged. This not only effects the monitoring of the Plan Schemes but also has implications for financial management in the public sector.

The Economic Survey (2007-08) emphasized the need of output and outcome monitoring and creating knowledge-based expertise for effective financial monitoring of the Plan Schemes. Subsequently the Finance Minister in his Budget Speech (2008-09) announced the setting of the Central Plan Schemes Monitoring System towards establishment of a comprehensive Decision Support System and Management Information System. The intended outcome is was to generate and monitor scheme-wise and State-wise releases for the Central Plan and Centrally Sponsored Schemes.

A web enabled application (CPSMS) was developed by the office of the CGA to serve as a common platform for monitoring of the Central Sector and Centrally Sponsored Schemes. The Sanction ID Generation (SID) Module was accordingly launched on 1st April 2008 and was hosted on the e-Lekha platform. All sanctions issued by the Central Ministries under the Plan Schemes are now identified with a unique Sanction ID that enables the tracking of releases as per their accounting and budget heads across the different implementing agencies.

1.8.18.7.3 Features of CPSMS

Note: The analysis is based on the discussions held with CPSMS team and the study was carried out on the CPSMS database structure for possible integration with the e-Monitor application.

- It establish a common platform for monitoring of disbursements under the Central Plan Schemes of the Government of India with the objective of instituting a meaningful information system for the stakeholders and improving the payment system for the intended beneficiaries.
- All Central Ministry is using this system for fund releasing to various agencies for Plan scheme only. It covers the creation of sanction/ advice, bill generation, fund transfer through bank.
- The organizations which are responsible for executing schemes and receiving fund are considered as agencies.

- More than 6, 00,000 agencies are now registered on CPSMS and benefiting from it.
- Agency Management- This includes new agency registration, approval, editing, blacklisting, agency-scheme mapping, and agency-bank account mapping features.
- User Registration and Login- This includes new user registration, approval, editing, enabling (locking), disabling (unlocking) etc.
- In CPSMS the last agency / vendor are considered as beneficiaries
- It covers only plan schemes.
- It caters to fund flow only. It does not cover the physical or physical v/s financial monitoring.
- It track fund transfer from higher level agency to lower level agency.
- Tracking of fund till last level agency for SPV root only.
- It is integrated with Bank. Payment is done through Bank. Online fund is transfer in bank account of agencies.
- Integration with state treasury (Maharashtra only) for tracking of the scheme fund flow for the last level agency.
- Data on the following parameters will be available from e-lekha :
 - PrAO (controller),
 - o PAO
 - o DDO
 - o Grants
 - Object heads
 - o Categories
 - PrAO grant mapping
 - o Bank/ branch master data
- Location hierarchy follow as of ministry rural development department
 - o State
 - o District
 - Sub-District
 - o Panchayat
 - o Village

1.8.18.7.4 Technology used in CPSMS

The Technology stack used for development in CPSMS is

- ASP.NET 3.5
- .Net Framework 3.5
- Microsoft Visual Studio Team System 2008
- Microsoft Enterprise Library 4.1
- Microsoft Sync Framework 2.0
- SQL Server 2008
- Windows Server 2008

1.8.18.7.5 Analysis:

Following information of CPSMS can be used in E- Monitor

- o Scheme Information
- Function head information
- Agencies registered in CPSMS

- Fund released by central government
- Fund released to Agencies(SPV & Treasury root)
- Other associated Information which is required by above feature.
- The Scheme/Component/Activity/Project hierarchy is not maintained in CPSMS yet, as per the requirement of Ministry of Agriculture for monitoring of physical and financial progress.
- Fund Sanctioning and Releases are made through CPSMS by the PD(s) (Program Divisions) of Ministries of Agriculture.
- In CPSMS last level agency receiving funds is considered as beneficiary (vendor/agency) but in E-Monitor the beneficiary can be a citizen, group, area, receiving the benefit from scheme.
- Tracking of fund till last agency for SPV root only. It does not track the funds which are routed through treasuries.
- CPSMS Integration with Treasuries is going on.
- CPSMS does not monitor physical progress.
- CPSMS does not monitor the physical and financial progress (activity/ project wise) as required by ministry.

For more details Please see the Annexure-II

1.8.18.8 State wise study

As-Is and Gap Analysis

List of schemes in various states related to central, state, districts are listed below. The proposed E- Monitor solution can be used for these schemes. Using this system, all the scheme can be created and monitored at various levels.

1. State: Assam

Schome and Components
Scheme and Components Welfare of Women Farmers
Chief Minister's Grow More Vegetables
5
Distribution of potato tuber(seeds)
Distribution of mancozeb -75 WP for potato crops
Gaon Chalo Programme
Repairing of Bandh, Dong etc.
Infrastructure development of agricultural market at Ulubari agriculture campus
Disaster Management
Fertilizer Distribution
Sugarcane Development
Assistant to Landless small and marginal farmers
Power Tiller
Organic Farming
Agriculture Information
Crop Insurance
Assam Bikash Yogana
Land Reclamation
Agriculture Mechanization
Tractor To Farmer 50% subsidy
Cash Assistance for Agricultural inputs to small and marginal farmers
Chief Minister's special Programme Distribution of Power Tiller to Each Lac
RKVY
 STW with Pump set /LLP
 Installation of power line at seed farm
 Irrigation at Departmental farm
 Soil Testing Lab
 Soil Health Management Administrative Expenditure
 Green manuring of Improvement of Soil
 Marketing Support to farmer through auto
van Community Floor (PCC) for threshing of crops
Jute Technology Mission
NFSM
Rice
Pulse
Accelerated Pulse protection Programme(APPP)
National Mission on Medicinal Plant

2. State: Maharashtra

Scheme and Components
Promotion of Organic Farming
Setting up Agro-Polyclinics
Support to State Extension Programme for Extension reforms
Information Support for Agriculture Extension
Production & Use of Vermicompost & Biofertilizers
Seed Treatment Campaign
Seed Production Programme in Selected Villages
Technology Mission for Cotton Development Programme
Integrated Oilseed Development Programme
Sugarcane Development Programme
Integrated Maize Production Programme
Integrated Cereal Production Program
Study Tour of Farmers outside the country
Vasantrao Naik State Agriculture Management Training Institute
Comprehensive Crop Insurance Scheme Including Vidarbh Package
Personal Accident Insurance Scheme for Farmers
Promotion for Agricultural Mechanization
RKVY:
Oil Palm
Timely Reporting of Agriculture Intelligence Stastics
Improvement of Crop Stastics
Crop Estimation Survey on Fruits, Vegetables and Commercial minor crops
World Agriculture Census
Strengthening of Fertilizer Testing Laboratories
Strengthening of Insecticide Testing Laboratories
Strengthening of Seed Testing Laboratories
Strengthening of Training Institute
Strengthening of Agri Poly Clinics
Technology Mission on Dryland farming
Strengthening of Soil Survey & Soil Testing & Biocontrol/IPM Lab
Strengthening of Taluka Seed Farm
Demonstration of Newsly Developed Agriculture & Horticulture Equipment on
Vaidarbha Package for Six Districts - Assistance to Economically Backward Farmers for
Agriculture Production
25% Additional Subsidy on Agriculture equipments
Oilpam Plantation
Horticulture Plant Protection
Kitchen Garden in Melghat Region
National Horticulture Mission
Coconut Development Board Scheme
Establishment/Strengthening of Residue Testing Laboratory
Coconut Development Board(CDB) Sponsored Programme
Sprinkler & Drip Irrigation System for Horticulture
Grant in Aid to Dr. Panjabrao Deshmukh Krishi Vidyapeeth
Grant in Aid to Marathwada Krishi Vidyapeeth
Grant in Aid to Dr. Balasaheb Sawant Konkan Krishi Vidyapeeth
Grant in Aid to Mahatma Phule Krishi Vidyapeeth
Assistance to farm families under scheduled caste sub plan to bring them above poverty line
Assistance to farm families under tribal sub plan to bring them above poverty line

Assistance to farm families under outside tribal sub plan to bring them above poverty line
Special Component Plan Subsidy for installing Sprinkler Irrigation System
Horticulture Nursaries
NFSM
Accelerated Pulses Production Programme (A3P)
Soil Health Mission
Training Of Fisher Youths
Establishment Of Fish Seed Centers
Fish Farming In Impounded Waters
Concession In Electricity Bill For Ice Factories And Cold Storages Of Fisheries Co-
Operatives
Providing Infrastructures Facilities On Fish Landing Centers - Crash Program
Development Of Fisheries Co-Operatives Societies
Assistance On Purchase Of Fishery Requisites
Reimbursement Of VAT On HSD
Assistance For Installation Of OBM & IBM – CSS
Establishment Of Fish Farmers Development Agency - CSS
Establishment Of Brackish Water Fish Farmers Development Agency - CSS
Fishermen Development Rebate On HSD Oil – CSS
Mechanisation & Improvement Of Fishing Crafts - NCDC
Preservation, Transportation And Marketing – NCDC
Establishment Of National Fish Seed Center
Establishment Of Fresh Water Prawn Hatchery
Reservoir Fisheries Development – CSS
Inland Fisheries Statistics Development
Assistance To Maharashtra Fisheries Development Corporation For Implementations Of
Fishery Projects
Minor Works From Discretionary Grants
Assistance On Purchase Of Modern Equipments For Marine Fishing Vessels
Fisheries Training And Extension - CSS
National Scheme Of Welfare Of Fishermen – CSS
Establishment Of Fishing Harbours And Fish Landing Centres - CSS
Group Accident Insurance For Active Fishermen – CSS
Providing Share Capitol To Fisheries Co-Operatives Societies – NCDC
NFDB Schemes
Assistance For Installation Of OBM & IBM – CSS
Establishment Of Fish Farmers Development Agency - CSS
Establishment Of Brackish Water Fish Farmers Development Agency
Fishermen Development Rebate On Hsd Oil
Reservoir Fisheries development – CSS
Fisheries Training And Extension
National Scheme Of Welfare Of Fishermen
Establishment Of Fishing Harbours And Fish Landing Centres
Group Accident Insurance For Active Fishermen
Mechanisation & Improvement Of Fishing Crafts
Preservation, Transportation And Marketing
Providing Share Capitol To Fisheries Co-Operatives Societies
Provide Link To NFDB Site

3. State: Kerala

Scheme and Components PURCHASE OF FISHING NETS

MODERNISATION OF COUNTRY CRAFTS
GROUP INSURANCE TO ALLIED WORKERS
GROUP INSURANCE TO FISHERMEN
PENSION TO FISHERMEN
INSURANCE TO FISHING IMPLEMENTS
HOUSING SCHEME
MATSYAKERALAM
SAVING CUM RELIEF SCHEME
EDUCATIONAL CONCESSION

4. State: Karnataka

Scheme and Components

Scheme and Components
AGRISNET
CSS Mini Mission-II Technology mission on cotton
CSS - Integrated Scheme for Oilseeds, Pulses, Oil palm & Maize (ISOPOM)
CSS - Micro irrigation
Development of Agriculture under New Macro Management Mode
Agricultural Technology Management Agency (ATMA) Model
Rashtriya Krishi Vikasa Yojane
Directorate of Agriculture
Supply of Seeds and Other Inputs
Seed Risk Fund
Manures and Fertilizers - Soil Health Centres
Fertilizer Interest Subsidy
Plant Protection - Insecticides Control Laboratory
Farm Related Activities
Subsidy for Crop Loan
Other Agricultural Schemes
Organic Farming
New Agricultural Promotion Schemes
Bio fuel
Enrichment of Soil Fertility
Integrated Agriculture Extension System
Agri-Business Investment Fund
Compensation to Snake bite
Farmers Super Store
Up-gradation of District Agriculture Training Centre
Krishi Mela
Farmers' Study Tour
Karnataka Agriculture Mission
Capital Outlay
Raitha Samparka Kendra
Micro Irrigation Corporation
Shimoga Agriculture University
No Schemes
CSS Mini Mission-II Technology mission on cotton
CSS - Integrated Scheme for Oilseeds, Pulses, Oil palm & Maize (ISOPOM)
Development of Agriculture under New Macro Management Mode Agricultural Farms and
Development Centres Assistance to Farmers Drip Irrigation Farm related Activities
Agricultural Fairs and Exhibitions Agricultural Office Buildings Other Agricultural Schemes

Organic Fertilisers.

Suvarna Bhoomi Yojane

K-KISAN (Karnataka Krishi Information System Services and Networking

5. State: Himachal Pradesh

Scheme and Components
Pt. DDKBSY-Part I(Pt.Deeoatn Dayal Kisan Bagwan Samiridhi Yojna)
Pt. DDKBSY – Part II(Pt.Deen Dayal Kisan Bagwan Samiridhi Yojna)
Manure and Fertilizers
Quality Seed Multiplication and Distribution
Soil Testing
Plant Protection
Agricultural Marketing
Provision for JICA Project
Agricultural Engineering
Crop Protection
Seed Potato Development
Vegetable Development Project
Ginger Development
Agriculture Marketing
Farmers Trainings and Education
Agricultural Research and Education
Soil and Water Conservation
Agricultural Economics and Statistics
Tea Development
RKBY – Rashtriya Krishi Bima Yojna
RIDF
ISOPOM – Integrated Scheme of Oilseed, Pulses, Oil Palm and Maize
Biogas Development Programmes
Work Plan for Accelerated Growth of Agriculture
Promotion and Strengthening of Agriculture Mechanisation through training, testing and
demonstration
Restructures Scheme for Development and strengthening of Infrastructure Facilities for the
Production
and Distribution of Quality Seeds
Seed Village Programme
Farm Women Empowerment
Support to State Extension Programmes for Extension Reforms
Mass Media Support to Agriculture Extension
National Project on Organic Farming
Special Project on Diversification of Agriculture through Micro Irrigation and other related
Infra-Structure in Himachal Pradesh
Rural Infrastructure Development Fund(R.I.D.F)
Macro Management
MILCH LIVESTOCK INSURANCE SCHEME
SHEPHERD INSURANCE SCHEME
Dairy Entrepreneur Development Scheme (Doodh Ganga Scheme)

Integrated Development of Small Ruminants and Rabbits
(Bhed Palak Samridhi Yojna)
BackYard Poultry Development Scheme
(Centrally Sponsored Scheme on 75:25 (Central Share:State Share Scheme)
200-Chick Scheme (State Scheme)
Assistance to States for Control of Animal Diseases
National Project on Cattle and Buffalo Development
Assistance to State for Control of Animal Diseases(ASCAD)
Centrally Sponsored Schemes under Distt . Rural Development Agency (DRDA)
Centrally Sponsored Schemes in Poultry Sector
Centrally Sponsored Schemes in Sheep Development
Mukhyamantri Arogya Pashudhan Yojna
Establishment and Strengthening of Veterinary Hospitals & Dispensaries
Setting up of Embryo Transfer Technology lab at Palampur
Livestock Insurance Scheme
Shepherd Insurance Scheme
Angora Rabbit Breeding Programme
Conservation of Threatened Breeds of Livestock
Fodder Development Programme
Fodder Development under convergence with MANREGA
Provision of Chaff Cutters at 75% Subsidy under Feed & Fodder Development Scheme
Chegu Goat Breeding Farm
National Rural Employment Guarantee Act
Sampuran Gramin Swarojgar Yojna
Indira Aawas Yojna
Integrated Waste land Development Project
Total Sanitation Campaign
Rajiv Gandhi Aawas Yojna/ Atal Aawas Yojna
Matri Shakti Bima Yojna
Guru Ravi Dass Civic Amenities
National Family Benefit Scheme,
Aid and Appliances
Saving-cum-Relief Scheme (Close Season Assistance)
Fishermen Risk Fund Scheme
Grant-in-Aid For the Purchase of Fishing Equipment
Grant-in-Aid / Subsidy to River-Ravine
Fishermen
Grant-oin-Aid / Subsidy For The Construction of Fish Ponds
Renovation/Reclamation of ponds and Tanks
Construction of New Ponds
Assistance for setting up integrated units including hatcheries for Ornamental Fishes
Construction of Fresh Water Prawn & other Fish Hatchery
Establishment of Fish Feed Unit
Construction of Community Ponds
Setting up of integrated units including hatcheries for ornamental fishes
Subsidy on 1stYear Inputs
Integrated Fish Farming
Freshwater Fish Seed Hatchery
HORTICULTURE DEVELOPMENT SCHEME
PLANT NUTRITION SCHEME
DEVELOPMENT OF APICULTURE
DEVELOPMENT OF FLORICULTURE SCHEME
ESTABLISHMENT/MAINTENANCE OF GOVERNMENT ORCHARDS / NURSERIES

DEVELOPMENT OF MUSHROOM SCHEME
HORTICULTURE TRAINING AND EXTENSION
FRUIT PROCESSING AND UTILIZATION
MARKETING AND QUALITY CONTROL
Market Intervention Scheme
Hortculture Mission for North Eastern and Himalayan States
Additional Central Assistance Scheme 'Rashtriya Krishi Vikas Yojna
National Mission on Medicinal Plants
National Mission on Micro Irrigation
Horticulture Technology Mission
MGMNREGA
NHM

DEPARTMENT OF AGRICULTURE

		scheme	Availability
	AGRICULTURE AND ALLIED ACTIVITIES		· · · · ·
	CROP HUSBANDRY:-		
1.	DIRECTION AND ADMINISTRATION	State	Not Available
2.	QUALITY SEED MULTIPLICATION		
	AND DISTRIBUTION	State	Not Available
3.	MANURE AND FERTILIZERS:-		
	i) Distribution of fertilizers	State	Not Available
	ii) Soil Testing center	State	Not Available
4.	CROP INSURANCE SCHEME	State	Not Available
5.	PLANT PROTECTION SCHEME	State	Not Available
6.	COMMERCIAL CROPS:-		
	i)Development of seed potato including MIS	State	Not Available
	ii)Development of vegetables including farms	State	Not Available
	iii) Development of Ginger	State	Not Available
	iv) Tea Cultivation	State	Not Available
7.	EXTENTION AND FARMERS TRAINING	State	Not Available
8.	AGRICULTURE ENGINEERING	State	Not Available
9.	MAJOR WORKS(CAPTIAL OUTLAY)	State	Not Available
10.	SCA FOR TRIBAL POCKETS	State	Not Available
11.	RASHTRIYA KRISHI VIKAS YOZANA		
	(RKVY)(ACA)	State	Not Available
12.	JICA(CROP DIVERSIFICATION)	State	Not Available
13.	BACKWARD AREA SUB PLAN—MAJOR WORKS	State	Not Available
 1.	SOIL AND WATER CONSERVATION:- WATER CONSERVATION AND DEVELOPMENT		
1.	WATER CONSERVATION AND DEVELOPINENT	State	Not Available
2.	RIDF(Small Farmers Development Agency) POLY HOUSES AND MICRO IRRIGATION PROJECT	State	Not Available
3.	RASHTRIYA KRISHI VIKAS YOZANA(RKVY)(ACA)	State	Not Available
4.	SCA FOR TRIBAL POCKETS	State	Not Available
5.	BACKWARD AREA SUB PLAN—		
0.	MAJOR WORKS	State	Not Available

Sr.	SCHEME AND COMPONENTS	TYPE OF	MIS
No		SCHEME	AVAILABLE
111	CENTRALLY SPONSORED SCHEMES:-	Centre	Not
1.	INTEGRATED SCHEME OF OIL SEEDS		Available
	,PULSES,PALM OIL AND MAIZE(ISOPOM)		
2.	MACRO MANAGEMENT OF AGRICULTURE	Centre	Not
	(work plan for accelerated growth of Agriculture)		Available
3.	AGRICULTURAL ECONOMICS AND STATISTICS :-	Centre	Not
	Section of Agricultural Statistics(TRS)		Available

ii)	Diagnostic Sample Survey and Study(ICS)	Centre	Not Available
iii)	Survey and Crop Estimation of Vegetables and Minor Crops	Centre	Not Available
4.	BIO GASS DEVELOPMENT PROGRAMME	Centre	Not Available
5.	PROMOTION AND STRENGTHENING OF AGRICULTURE MECHANISATION THROUGH TRAINING, TESTING AND DEMONSTRATION	Centre	Not Available
6.	SUPPORT TO STATE EXTENSION PROGRAMMES FOR EXTENSION REFORMS	Centre	Not Available
7.	RESTRUCTURES SCHEME FOR DEVELOPMENT AND STRENGTHENING OF INFRASTRUCTURE FACILITIES FOR THE PRODUCTION AND DISTRIBUTION OF QUALITY SEEDS	Centre	Not Available
8.	SEED VILLAGE PROGRAMME	Centre	Not Available
9.	FARM WOMEN EMPOWERMENT	Covered under Macro Managem ent of Agricultur e	
10.	MASS MEDIA SUPPORT TO AGRICULTURE EXTENSION	Centre	Not Available
11.	KISAN CALL CENTRE	Centre	Not Available

List of Schemes---Department of Horticulture

Sr. No.	Scheme and Components	Type of Scheme	MIS availability
1	HORTICULTURE DEVELOPMENT SCHEME	State	
2	Plant Protection (Horticulture)	State	NIL
3	PLANT NUTRITION SCHEME	State	NIL
4	DEVELOPMENT OF APICULTURE	State	NIL
5	DEVELOPMENT OF FLORICULTURE SCHEME	State	NIL
6	ESTABLISHMENT/MAINTENA NCE OF GOVERNMENT ORCHARDS / NURSERIES	State	NIL
7	DEVELOPMENT OF MUSHROOM SCHEME	State	NIL
8	HORTICULTURE TRAINING	State	NIL

	AND EXTENSION		
9	FRUIT PROCESSING AND UTILIZATION	State	NIL
10	MARKETING AND QUALITY CONTROL	State	NIL
11	Market Intervention Scheme		NIL
12	Hortculture Mission for North Eastern and Himalayan States	Centre	NIL
13	Additional Central Assistance Scheme 'Rashtriya Krishi Vikas Yojna	Centre	NIL
14	National Mission on Medicinal Plants	Centre	NIL
15	National Mission on Micro Irrigation	Centre	NIL
16	MGMNREGA	Already listed	NIL

List of Schemes - -- Department of Fisheries

Sr. No	Scheme and Components	Type of Scheme	MIS availability
1	Reservoirs Fishermen Accident Insurance Scheme	State/ Central Share	-
2	Saving-cum-Relief Scheme (Close Season Assistance)	State/Central Share	-
3	Fishermen Risk Fund Scheme	State	-
4	Grant-in-Aid For the Purchase of Fishing Equipments	State/Central RKVY	-
5	Grant–in-Aid / Subsidy to River Ravine Fishermen	State	-
6	Grant-in-Aid / Subsidy For The Construction of Fish Ponds	State /Special Central Assistance	-
7	Renovation/Reclamation of ponds and Tanks	Centre/ State Share	-
8	Construction of New Ponds	Centre/ State Share	-
9	Assistance for setting up integrated units including hatcheries for Ornamental Fishes	Covered under "Integrated Fish Farming" Centre/ State Share	-
10	Construction of Fresh Water Prawn & other Fish Hatchery	Centre/ State Share	-
11	Establishment of Fish Feed Unit	Centre/ State Share	-
12	Construction of Community Ponds	State	-
13	Setting up of integrated units including hatcheries for ornamental fishes	Centre / State Share	-
14	Subsidy on 1stYear Inputs	Centre / State Share	-
15	Integrated Fish Farming	Centre/ State Share	-
16	Freshwater Fish Seed Hatchery	Centre / State Share	-

17	National Family Benefit Scheme,	Centre	-
	Aid and Appliances		

Brief Description of the Schemes of Department of Fisheries

A. State/ Central Share Schemes:

1. Reservoirs Fishermen Accident Insurance Scheme

State Govt : 14.5 /- annually Central Govt: 14.5 /- annually

- Criteria: Must be the License holder of Reverine/Reservoir sectors
- Limit: Insured for Maximum one lakh on death or having permanent disability and 50,000 on partial permanent disability.
- Application Form: No Application is being used license holder automatically insured as soon as he procures the license.
- Claim Attachments: Post marten certificate, FIR, Report of fisheries
- Claim Form send to the concerned fisheries officer of that area and is further send to the FISHCOFED (Mediator between fisherman and the Insurance schemes).

2. Saving-cum-Relief Scheme (Close Season Assistance):

- Criteria: Must be the License holder of Reservoir fisherman.
- Each fishermen who is member of the cooperative society deposits Rs. 40/- for ten consecutive fishing months.
- Proportionate amount is contributed by the Central and State Government with contribution of Rs. 400/- and400/- respectively
- Total 40+400+400=1200/- given to fisherman per closed season in two installment (600+600)
- In case of fishermen caught doing fishing in closed season than he will be forfeited for the closed season assistance.

FFDA SCHEMES (Central: 75, State: 25) (Fishing Farmer Development Agency) (Development Schemes for the Fishing culture)

3. Grant -in-Aid for the purchase of fishing equipments ():

- Criteria: Must be the License holder of Reservoir fisherman.
- Rs 3000/- per fisherman is being given

• Note: No Provision for the current financial year (2012-2013)

4. Construction of New Ponds

- The unit cost of the scheme is Rs 4.00 lakhs per hac. (Unit cost is the predefined estimated cost of the pond)
- subsidy @ 20% for Non Scheduled Castes / other fish farmers= Rs. 80,000/-.per ha
- subsidy @ 25% for S.C/S.T = Rs. 1,00,000/-.per ha
- Criteria: possession of the land or land on lease, facility of the water supply.
- How to apply: Farmer apply In the prescribed Performa of the FFDA and send to the concern fisheries Officer and send to the Ass Director fisheries which is further send to the CEO FFDA where estimation is being carried out by the JE.
- The amount is being given in the 2 installment.

5. Renovation/Reclamation of ponds and Tanks

- The scheme envisages renovation/reclamation of ponds and tanks which are owned or taken on lease by the farmers. (See scheme 4)
- The estimated Unit cost = Rs. 75,000 per hectare
- Subsidy @ 20% for Non Scheduled Castes / other fish farmers= Rs. 15,000/-.per ha
- Subsidy @ 25% for S.C/S.T = Rs. 18,750/-.per ha
- Criteria: Same for all FFDA schemes
- How to apply: Same for all FFDA schemes

6. Assistance for setting up integrated units including hatcheries for Ornamental Fishes (Integrated fish farming)

- The scheme help the fish farmer to setting up a unit of 5-10 Million fish fry (seeds)
- The estimated unit cost for such unit is the 15 lakh.
- Subsidy @ 10% with a maximum ceiling of Rs. 1.50 lakh is admissible for each unit.
- Eligibility & apply: same for all FFDA schemes

7. Freshwater Fish Seed Hatchery (Construction. Of fresh water prawn & other fish hatchery)

- Rs. 16.00 lakh with 10 million (fry) capacity for the hill States/ districts.
- Subsidy with maximum Rs. 1.60 lakhs in the hilly areas @ 10%
- Eligibility Criteria & application : same for all FFDA schemes

8. Establishment of Fish Feed Unit

- For setting up of a fish feed unit the Govt. of India sanctioned the cost@ Rs. 7.5 lakh for building, machinery and equipment.
- Subsidy @ 20% with a maximum ceiling of Rs. 1.50 lakh is admissible for each entrepreneur.
- Eligibility Criteria & How to apply

9. Subsidy on 1stYear Inputs

- Eligibility Criteria: fish farmers who avail the benefits of Grant-in-Aid subsidy for the renovation and construction of ponds (scheme 4) are also provided subsidy on the purchase of 1st year inputs such as fish seed, feed and manure etc.
- 20% with a maximum ceiling of Rs 10,000/- per hactare for all farmers except SC's/ST's
- 25% with a maximum ceiling of Rs 12,500/- per hactare for SC's/ST's
- The total cost per hac. has been allowed Rs.50,000/-
- How to apply: apply in simple application along with the bills of the fishing equipment purchase.

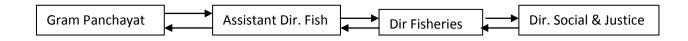
B. State Schemes:

10. Fishermen Risk Fund Scheme

- Criteria: Must be the License holder of Reservoir (not for Reverine fishing)
- 20/- premium is being given yearly as soon as he procure the license (license is valid only for current year except the closed season)
- Maximum 27,000 can be given:
- Only 33% of (amount of damaged) is being reimbursed.
 - o Gill Net: 2000/-
 - o Tent : 5000/-
 - o Boat : 20,000/-

11. Construction/Renovation of Community ponds:

- Criteria: Only for the SC people in SC Concentrated village
- Limit: 100% Subsidy subject to Maximum Limit is 1 lakh per pond.
- Application Form: Form 'A' (Att.1) is being used.
- Attachments: No need of attachment



The Gram panchayat approaches to Department of fisheries and Panchayat Resolution is being made accordingly Engineer will make an estimate and given to the Assistant Dir. Fish and further given to Dir Fisheries. 50 % of the amount estimated is given in advance and 50% after utilization certificate from the Gram Panchayat.

Gram Panchayat give the pond on lease for minimum 5 years.

12. Construction/Renovation of Community ponds under Tribal Sub Plan:

- Criteria:SC/ST: 50% of the total cost
- Requires personal land and personal Source of water
- Limit: Maximum 5000
- Application Form: Form 'A' (Att.1) is being used.
- Attachments: Tribal Certificate, Revenue Paper of Land, Sign of Agreement
- money given only after the completion of work (UC Certificate Att.2)

List of Schemes --- Department of Animal Husbandry

Sr. No.	Scheme and Components	Type of Scheme	MIS availability
1	MILCH LIVESTOCK INSURANCE	Centrally sponsored scheme	
2	SHEPHERD INSURANCE SCHEME	Centrally sponsored scheme	
3	Dairy Entrepreneur Development Scheme (Doodh Ganga Scheme)	State	
4	Integrated Development of Small Ruminants and Rabbits (Bhed Palak Samridhi Yojna)	Centrally Sponsored Scheme with assistance of NABARD	
5	BackYard Poultry Development Scheme (Centrally Sponsored Scheme on 75:25 (Central Share:State Share Scheme)	(Centrally Sponsored Scheme on 75:25 (Central Share State Share Scheme)	
6	200-Chick Scheme (State Scheme)	State	
7	Assistance to States for Control of Animal Diseases	Centre	
8	National Project on Cattle and Buffalo Development	Centre	
9	Assistance to State for Control of Animal Diseases(ASCAD)	Already listed above	
10	Centrally Sponsored Schemes	Centre	

Sr. No.	Scheme and Components	Type of Scheme	MIS availability
	under Distt . Rural Development Agency (DRDA)		
11	Centrally Sponsored Schemes in Poultry Sector	Centre	
12	Centrally Sponsored Schemes in Sheep Development	Centre	
13	Mukhyamantri Arogya Pashudhan Yojna	State	
14	Establishment and Strengthening of Veterinary Hospitals & Dispensaries		
15	Setting up of Embryo Transfer Technology lab at Palampur	Centre	
16	Livestock Insurance Scheme		
17	Shepherd Insurance Scheme	Already Listed above	
18	Angora Rabbit Breeding Programme		
19	Conservation of Threatened Breeds of Livestock		
20	Fodder Development Programme		
21	Fodder Development under convergence with MANREGA		
22	Provision of Chaff Cutters at 75% Subsidy under Feed & Fodder Development Scheme		
23	Chegu Goat Breeding Farm		

6. State: Madhya Pradesh

Scheme and Components RKVY

7. State: Jharkhand

Scheme and Components
RKVY
Macro Management Mode
Extension Reforms
Mausam Adharit Krishi Bima yojna
Sooksham sinchain yojna
Roshrtiya Khad suraksha mission
Mrida swasth urvarta prabandhanki rashtriya yojna
Beej utpadan vitran hetu addarbhoom sanrachna ka vikas
Map tol ke aadhaar
Oshadhi faslo ka rashtriya mission
Beej vinimay vitran yojna

Beej gunan prashetra mei beej utpadan yojna
Parikshan pratyachan evav prasar karyakram
Ganna vikash karyakaram
Mukhyamantri kisaan khushhali yojna
Udyaan vikas ke liye nai takneeeki protsahan karyakaram
Kand fasal vikas yojna
Bhu- sanrakshan
Anusandhan evam prashikshan karyakaram
Banjar bhoomi evam dhan kheti ke uprant parti bhoomi ke vikas ka karyakaram
Samekit Telhan vikas karyakaram
Mote anaaj Vikas karyakaram
National Mission on Medicinal Plant

2 Standard Framework

In order to develop a Single Centralized Scheme Monitoring System (e-Monitor) under NeGP-A, a standard framework for monitoring of all the schemes (Schemes with Existing MIS, Non MIS and New Schemes) has been proposed.

Depending upon the nature and its monitoring type the schemes can be categorised in three ways

- Category 1- Activity wise
- Category 2- Project wise
- Category 3- Object Head wise

Category 1- Activity wise

Organization of Scheme (Hierarchy):

The complete structure of scheme can be defined as Scheme, Sub scheme, Component and Activity.

Scheme: It will have components and activities, if there is no sub scheme. It can have sub schemes also.

Sub Scheme: It is itself like scheme but it cannot contain the sub scheme further. It has its own set of data like scheme.

Component: A group of activities can be defined as component. It can contain only components and activities.

Activity: It is the last level activity which cannot be again divided in to anything.

Scheme |_Sub-Scheme (Optional)

|_Component

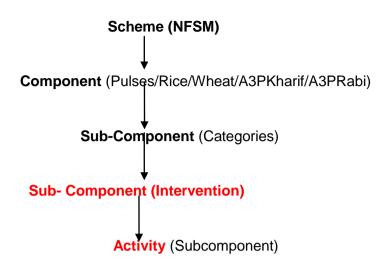
_Activity

All the above four (scheme, sub scheme, component and activity) are arranged in hierarchal order. Based on these structure activities is the last node in hierarchal order.

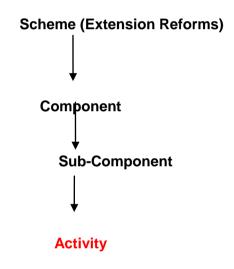
The monitoring is done scheme\component\activity wise

For Example:

1. Scheme Name- NFSM, Extension Reform

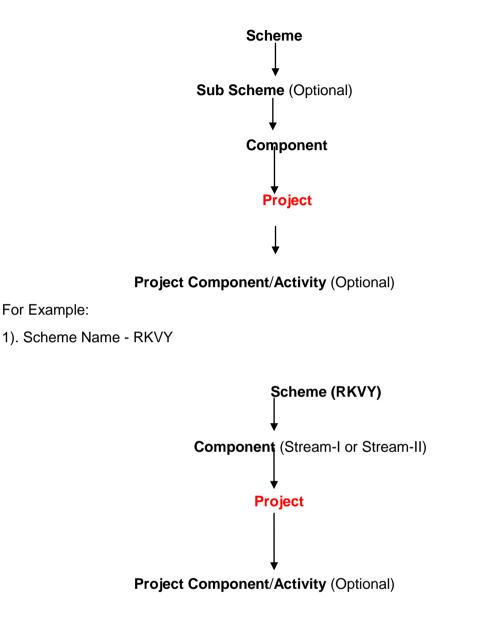


2. Scheme Name- Extension Reform



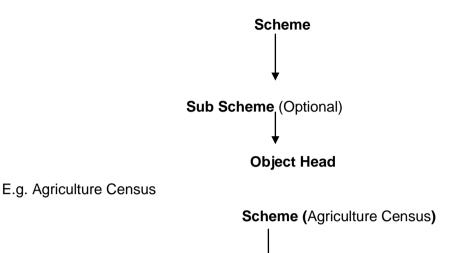
Category 2- Project wise

There are some schemes (like RKVY) which follow **Project based monitoring** (Not Component/activity wise). The monitoring is done project wise.



Category 3- Object Head wise

There are some schemes (like Central Sector Scheme) which are monitored by its object head of budget (like Salaries, Wages, Domestic Travel Expenses).



Object Head (Salaries, Office Expenses ...)

2.1 Scheme Creation & its Monitoring

2.1.1 Category 1- Activity wise

2.1.1.1 Scheme Creation

2.1.1.1.1 Scheme:

Parameters	Values			
Name of Scheme	<nameofscheme></nameofscheme>			
Type of Scheme	Centrally Sponsored Scheme/ Central Sector			
	Scheme/Centrally Assistance Scheme			
Nature of scheme	Plan/ Non Plan			
Creation of scheme at	Central(Ministry)/State /District			
	If Creation of scheme at="Central" Then			
	Ministry Name			
	Department			
	Division			
	If Creation of scheme at="State" Then			
	Name of State			
	Ministry Name			
	Department			
	Division			
	If Creation of scheme at="District" Then			
	Name of State			
	Name of District			
	Ministry Name			
	Department			

Parameters	Values	
	Division	
Sector (Main)		y/ Dairying/ Fisheries/ Urban
	Development (Agriculture	
Associated Other Sector	1. Dairying	
	2. Poultry	-
	3 Fisheries	_
		_
	Development	_
	Multi-selection	
	E.g. In case of schemes, whic	h touches more than one sector.
Focus Area		based on selection made for
	sector(main) and Associated (Other Sector
	Sub Sector	Focus Area
	CROP DEVELOPMENT	PADDY
		WHEAT
		COARSE CEREALS
		OILSEEDS & PULSES
		SUGARCANE
		COTTON
	ANIMAL HUSBANDRY	FEED & FODDER
		BREED
		IMPROVEMENT
		ANIMAL HEALTH
		POULTRY
		INFRASTRUCTURE
		EXTENSION &
		TRAINING
	Urban Development	
	User can select more than one	e focus area.
Year of Commencement	1970-71/ 1990-91 (Financial Y	′ear)
Frequency of Monitoring	Daily/Weekly/ Monthly/Quarte	rly/ Half-Yearly/ Yearly
Objective		
Categorization of	Flagship Programmes, Su	b-Sectoral Scheme.
Schemes		- ,
	Umbrella Scheme	
Salient features		
Structure of Scheme		
Outputs		
Outcomes		
Vision statement		
KPI		
Guidelines		
Funding Pattern	Description in text format	
Project based Monitoring	Yes /No	

Parameters	Values					
	In case of project based monitoring the scheme hierarchy					
	and monitoring will be just like RKVY					
Reporting	Discrete / Continuous					
	In case of discrete reporting, data entry will take pla					ill take place at
	various level for compilation					•
						Il take place the
					compilation	on at any level a
	continuous rep				(5)	
Proposed Area of					me of Dis	strict/Name Sub
Coverage	district/ Name of Normal/NE/ Tri		age or Iow	/n		
List of Sharing Type			ing can ba	مام	ctod (Scho	ma Spacific)
Sharing of funds (Ex)	More than One	Shar	ing can be	Sele	cieu (Sche	
Sharing of funds (EX)	Ch e rin r			1		Other
	Sharing	Hig Leve			ver Level	Other
	type		ncy(HLA	Age	ncy(LLA	
)		/		
		,		0.5		
	Normal	75		25		
	NE	90		10		
	One can ado	d ma	ore than	one	sharing	type and the
	value(sharing p			one	Sharing	type and the
		01001	lugo)			
Eligibility criteria	Description in t	ext fo	rmat			
Procedure to apply						
			1		T	
Agency, Area of	Agency		Area	of	Sharing 1	
operation and Sharing			operatio	n		be fetched
Туре						Sharing of
					funds" de	efined above
	Department	of	Uttar		Normal	
	v	Uttar	Pradesh			
	Pradesh					
	Department	of	Assam		NE	
	Agriculture, As					
	•					
	Same Agency	can h	ave differ	ont Q	haring der	pending upon its

Parameters	Values			
	Area of Operation.			
	Here sharing type will be displayed as described above in			
6	"Sharing of funds".			
Persons to be contacted	Total Cost			
Scheme outlay at the time of announcement	Total Cost:			
lime of announcement	Financial Proposed			
	Year Outlay			
Cab area Outlas				
Scheme Outlay-	Financial Anticipated			
Anticipated	Year Outlay			
Scheme Outlay- Year				
wise	Financi BE RE/FE			
	al Year			
	Prerequisite: Detail Demand Grant should be mapped with			
	scheme			
	This data need not to be entered in the system at the time of			
	scheme creation. This data will be taken from CPSMS (for			
	plan schemes) and E-Lekha (for Non Plan schemes) An			
	interface for scheme and Detail Demand Grant will be			
	developed for which no mapping is done in CPSMS and E-			
	Lekha. For current year it will be calculated (BE/RE/FE) and			
	show. For Previous year calculated value will be saved at the			
	beginning of new financial year BE, RE/FE amount is			
	combination of Plan and Non Plan fund., based on DDG			
Special Type	Flagship scheme/ Tribal scheme/ Special components			
Association	One can select more than one type(option)			
Annual action plan	Yes/ No			
UC to be calculated :				
Physical and financial				
achievement / Only				
Financial Achievement				
Work Progress	Yes /No			
Target Beneficiaries	Individual/ Community/Women/Family/ Location/ Children			
rarget beneficiaries	5			
	/Others			
	In appa of other more option will be evaluable like			
	In case of other more option will be available like			
	Farmer/ Minorities/ Economically weak/ Farmers'			
	Organizations/ Research Institutions / Fishery Personnel/Old			
	Age People/ Farmers (large/small/marginal) /Fishermen/			
	Animal			

Page 111 of 424

NIC

Parameters	Values				
Benefit Types	One can select more than one option. Material Benefit/ Subsidy/ Training/ Loan/Full Cost/ Other				
	In case of other more option will be available like Road Facility/ Insurance Benefit/ Infrastructure Creation/ Infrastructure Renovation				
	One can select more than one option				
Budget outlay at the time of scheme announcement					
Current Status	Ongoing/ Suspended				
Meta tag Search					
Theme of Scheme	Agricultural Marketing/ Horticulture/ Technology/ Plant Protection/ Seeds				
Type of Assistance and	E.g. For Scheme: National Horticultur				
Pattern of Assistance	S.N * Type of Assistance o.	Pattern of Assistance			
	1. Vegetable Seed Production (Maximum 5 hectare/ beneficiary) Subsidy 50% Maximum Per Unit Cost (ha*) ` 50,000/-				
	2. Model/Large Nursery (2-4 ha) Small Nursery (1ha) Small Nursery (1ha) Lakh				
Remarks					

Actions: One can perform the following actions at scheme level

- Fund release
- Physical Vs Financial Set Target for Physical and Financial activity wise
- Physical Vs Financial Submit the Physical and Financial achievement
- Annual Action Plan- Request
- Annual Action Plan -Submit the Physical and Financial requirement activity wise
- Work Progress

2.1.1.1.2 Sub Scheme:

It will include the parameters which are defined for scheme

Parameters		Values	
Name of	Sub		
Scheme			
Parent Scheme			
Focus Area		This list will be displayed sector(main) and Associated Oth	based on selection made for her Sector
		Sub Sector	Focus Area
		CROP DEVELOPMENT	PADDY
			WHEAT

Parameters	Values			
	ANIMAL HUSE		 OILSEE PULSEE SUGAR COTTO FEED 8 BREED IMPRO ANIMAI POULT 	S CANE N FODDER VEMENT HEALTH RY STRUCTURE SION &
	Urban Develop	ment		
		more than one for		
Year of	1970-71/ 1990-9	91 (Financial Yea	ar)	
Commencement				o rlu (
Frequency of Monitoring	Daily/Weekly/ M	ionthiy/Quarterly/	Half-Yearly/Ye	ariy
Objective				
Salient features				
Structure of Sub				
Scheme				
Outputs				
Outcomes				
Vision statement				
KPI Guidelines				
Funding Pattern	Description in te	ext format		
Proposed Area of			ame of District/N	lame Sub district/
Coverage	Name of Village			
List of Sharing Type	Normal/NE/ Trib			
Sharing of funds	One can	select more that	n one	
Shanny of funds	Sharing type	Higher Lovel	Lower Level	Other
	Sharing type	Higher Level Agency(HLA)	Agency(LLA)	Other
	Normal	75	25	
	NE	90	10	
	<u> </u>			
	·			
	.			

Parameters	Values				
	.				
	 One can add more than one sharing type and the value(sharing percentage) Sharing type information will be fetched from above described list. 				
Eligibility criteria	Description in text for	mat			
Procedure to apply					
Agency, Area of operation and Sharing Type	Agency	Area of operation	Sharing Type * It will be fetched from "Sharing of funds" defined above		
	Department of Agriculture, Madhya Pradesh	Madhya Pradesh	Normal		
	Department of Agriculture, Arunachal Pradesh	Arunachal Pradesh	NE		
	Here one can select more than one agency involved in which are and what is the sharing type. Here sharing type will be displaye as described above in "Sharing of funds".				
Person to be contacted Sub Scheme's fund					
allocation		ihal aabama/Orasi I	00mm0nc=1-		
Special Type Association	Flag ship scheme/ Tr One can select more	•	•		
Association Annual Action Plan	Yes/ No		1		
UC to be calculated Physical and financial achievement	Yes /No				
Work Progress	Yes /No				
Target Beneficiaries					
	In case of other more option will be available like Farmer/ Minorities/ Economically weak/ Farmers' Organizations/ Research Institutions / Fishery Personnel/Old Age People/ Farmers (large/small/marginal) /Fishermen/ Animal				
	One can select more than one option.				

Parameters	Values				
Benefit Types	Material Benefit/ Subsidy/ Training/ Loan/Full Cost/ Other				
	In case of other more option will be available like				
	Road Facility/ Insurance Benefit/ Infrastructure Creation/ Infrastructure Renovation				
	One can select more than one option.				
Scheme outlay at the	Total Cost:				
time of	Financial Proposed				
announcement	Year Outlay				
Scheme Outlay-					
Anticipated	Financial Anticipated				
	Year Outlay				
Scheme Outlay- Year					
Wise	Financial BE RE/FE				
	Year				
	Prerequisite: Detail Demand Grant should be mapped with scheme				
Moto tog	This data need not to be entered in the system at the time of scheme creation. This data will be taken from CPSMS (for plan schemes) and E-Lekha (for Non Plan schemes) <i>An interface for scheme and Detail Demand Grant will be developed for which no mapping is done in CPSMS and E-Lekha.</i> For current year it will be calculated (BE/RE/FE) and show. For Previous year calculated value will be saved at the beginning of new financial year BE, RE/FE amount is combination of Plan and Non Plan fund., based on DDG				
Meta tag					
Current Status	Ongoing/ Suspended				
Theme of Scheme	Agricultural Marketing/ Horticulture/ Irrigation/ Machinery and				
	Technology/ Plant Protection/ Seeds				
Type of Assistance and Pattern of Assistance	S.No * Type of Assistance Pattern of Assistance				
Dementer					
Remarks					

Each sub scheme will have its own set of data described above.

Actions: One can perform the following action at scheme level

- Fund release
- Physical Vs Financial Set Target for Physical and Financial activity wise
- Physical Vs Financial Submit the Physical and Financial achievement
- Annual Action Plan- Request
- Annual Action Plan -Submit the Physical and Financial requirement activity wise
- Work Progress

*Can we associate "Type of Assistance" with Component/Activity of Scheme?

2.1.1.1.3 Component:

Each scheme/ sub scheme may have components under it with the following parameters:

Parameters	Values			
Name of Component				
Name of Parent				
Scheme /Sub				
Scheme				
Name of Parent				
Component				
Year of	1970-71/ 1990-9	91 (Financial Yea	ar)	
Commencement				
Objective				
Salient features				
Outputs				
Outcomes				
KPI				
Sharing of funds	 It will fetch the sharing type and its value from scheme/sub scheme. If there is no sub scheme then sharing type and its value will be fetched from scheme. One can change the value (sharing percentage) at component level also (for example- Training, the sharing value can be different). This change will be applicable to its child node (component). Sharing Type will not change. 			
	Sharing type	· · ·	Lower Level Agency(LLA)	
	Normal	90	10	
	NE	100	0	
	•			
	Can it be depen	dent on financial	year	
Persons to be contacted				
Work Progress	Yes /No			

Parameters	Values
Metatag	
Remarks	

Actions: Work Progress

2.1.1.1.4 Activity:

Component may contain activity. The activity is the last level node which cannot be further divided. It has the following parameters:

Parameters	Values
Name of Activity	
Name of Parent	
Scheme /Sub	
Scheme	
Name of Parent	
Component	
Type of Assistance	E.g. For Scheme: National Horticulture Mission(NHM)
and Pattern of	S. Th * Type of Pattern of List of particular and its
Assistance	N e Assistance Assistance pattern of assistance
	0. m
	1. Vegetable Subsidy Particular Pattern Seed 50% of
	Production Maximum Assistan
	(Maximum Per Unit ce
	5 hectare/ Cost (ha*)
	beneficiary 50,000/- Select particular from list
) of particulars
	2. Model/Lar Subsidy
	ge 50%
	Nursery Maximum
	(2-4 ha) Per Unit Small Cost (ha*) `
	Nursery 6.25 Lakh
	(1ha)
Norms	
Month for availing	
benefit	
Unit	
Year of	1970-71/ 1990-91 (Financial Year)
Commencement	
Objective	
Salient features	
Outputs	
Outcomes	
KPI	
Person to be	
contacted	
Work Progress	Yes /No
Metatag	
Remarks	

Actions: Work Progress

2.1.1.1.5 Particular List

Parameter	Description	
Particular Code		
Particular Name		
Particular Description		
Theme		

2.1.1.1.6 Theme

Parameter	Description
Theme Id	
Theme Name	
Theme Description	
Theme Abbreviation	

Sharing of funds (fund sharing information)

Fund related details to be shared between the higher level agency and lower level agency for any scheme/ sub scheme/ component. Means sharing of funds can be defined at Scheme/ Sub Scheme/ Component level.

- If the sharing information is defined at component level will overrule the sharing information defined at scheme/ sub scheme level. The components/ activities under this (child nodes) component will considered as the final fund of sharing information.
- If the sharing information defined at sub scheme level. The components/ activities under this (child nodes) sub scheme will consider the final fund of sharing information.
- If the sharing information is defined at scheme level. The components/ activities under this (child nodes) scheme will consider the final fund of sharing information.

Agency involved, Area of Operation and Sharing of fund

Agency is the implementing Agency linked to Scheme and location with more than one sharing type. The above described set of three (agency, area of coverage and type of sharing) can be defined only at scheme/ sub scheme.

- If the set of three is defined at sub scheme level. The component and activity will take the information from sub scheme level.
- If the set of three is defined at scheme level, component and activity will take the information from scheme level.

2.1.1.2 Monitoring

Activity wise physical and financial monitoring is done.

2.1.1.2.1 Physical Vs Financial

There are two type of action is performed

• Setting of targets annually- target related to physical and financial can be set annually activity wise by higher level agency.

• Getting achievement periodically- achievement against the target can be send periodically (daily/weekly..) by lower level agency.

2.1.1.2.2 Physical Vs Financial- Set target

The setting of target can be done annually by higher level agency. For one will have to select scheme/ sub scheme, implementation agency, area of operation and the data entry against each activity can be done.

The targets can be further divided into categories i.e. Level 1 and further subcategories i.e. level 2.These categories and sub categories are optional.

These level 1 and Level 2 categorizations will be managed through master tables. The category wise summation will also be calculated, giving out the total of physical and financial targets.

Parameters	Va	lues										
Date												
Scheme/ Sub scheme												
Agency												
Area of Operation												
Financial Year												
Physical and Financial												
target can be set for each												
activity only												
Activities (In hierarchal	Phy	sical	Target				Fin	anci	al Ta	rget		
order having compc Level 1	ale	Э		Ferr	nale		Ма	le		Fer	nal	
and activities) Level 2										е		
	30	ST	OBC	SC	ST	OB C	S C	ST	OB C	SC	ST	OBC
Activity1												
Activity 2												
Total												
Total												
Remarks												

Target setting for each agency, area of operation will be done separately.

2.1.1.2.3 Physical Vs Financial- Submitting Achievement

The achievement can be submitted by lower level agency periodically against target set for him. The setting of target can be done annually by higher level agency. For one will have to select scheme/ sub scheme, implementation agency, area of operation and the data entry against each activity can be done.

Parameters							
Date							
Scheme/ Sub scheme							
Agency	jency						
Area of Operation							
Financial Year							
Physical and Financial target can be	Physical and Financial target can be set for each activity only						
Activities Physical Achiev	vement	Financial Achie	evement				
(In Level 1 fale hierarchal Level 2	Femal e	Male	Female				

Parameters												
order	SC	ST	OBC	SC	ST	OB	SC	ST	OBC	SC	ST	OBC
having						С						
component												
and												
activities)												
Activity1												
Activity 2												
Total												
Total												
Remarks												

2.1.2 Category 2- Project wise

2.1.2.1 Scheme Creation

2.1.2.1.1 Scheme

Please refer Scheme table of Category 1

2.1.2.1.2 Sub Scheme

Please refer Sub Scheme table of Category 1.

2.1.2.1.3 Component

Please refer Sub Scheme table of Category 1.

2.1.2.1.4 Project

Parameters	Values
Scheme\ Sub Scheme	
Component	Stream in the case of RKVY
State	
Project id	
Name of Project	
Flagship Project	Yes/ No
Coverage	(Entire State/ List of Regional/List of District)
Sector	
Subsector	
Category of Project	
	(this is defined as focus area in the guideline in RKVY)
Classified under existing scheme	
	Classification of the Project in terms of Schemes of Agriculture Ministry; If it does not belong to any particular Scheme, State Specific Innovative Scheme

Parameters	Values									
	List of Sc compendiur		(These	list	of	schemes	is	not	as	per
Implementing Department in state	It may be A	gency								
Implementing Agency (no master list)										
Total Project Duration (in Year)										
Expected Total Project Cost										
Commencement Year										
Expected physical target	Expected physical target (Numeric)									
	Remark									
Physical unit of project (Nos/Lakhs/Crores/Ace rs/Hectares.)										
Expected Completion Date										
Expected number of Beneficiary										
Expected Output										
Expected Outcome										
Expected Growth Impact										
Project to be taken in SLLC meeting no										

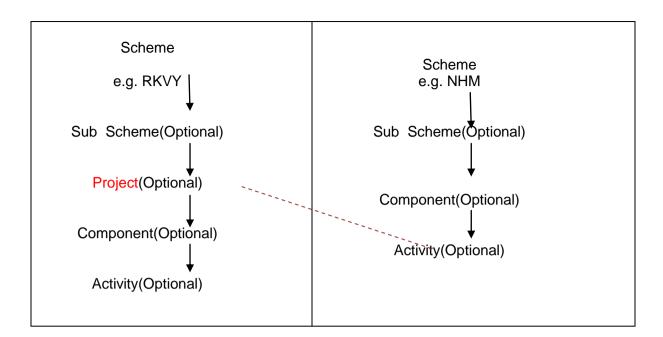
2.1.2.1.5 Project Component

Parameters	Values
Component	
Cost of Component	
Physical Unit	
Remarks	

2.1.2.2 Monitoring

Project Based Monitoring	Activity based monitoring
E.g. RKVY	E.g. NHM

Remark



2.1.2.2.1 Project Base Monitoring- Set Target

Parameters	Values
Project	
Financial Year	
Physical Target (Annual)	Physical Target (Numeric) Remark
Financial Target (Annual)	Financial Target/ Outlay (Numeric) Remark
Expected Beneficiary (Annual)	Expected Beneficiary (Numeric) Remark
Remarks	

Target is set after the approval of the project. Means the Physical Target, Financial Target and Expected Beneficiary will be approved data.

2.1.2.2.2 Project Base Monitoring- Get Achievement

Parameters	Values
Project	
Financial Year	
Period	
Date	
Physical Achievement	Physical Achievement (Numeric) Remark
Financial Achievement	Financial Achievement (Numeric) Remark

Parameters	Values
Actual Beneficiary	Beneficiary
	(Numeric)
	Remark
Project Status	In Progress/ Completed
Project Completion Date	
Actual Output	
Actual Outcome	
Growth Impact	
Remarks	

(RKVY include Expenditure Incurred and Expenditure Committed as financial achievement)

2.1.2.2.3 Project Base Monitoring- Project Completion Detail

If project is complete fill the following detail

Parameters	Values				
Project					
Financial Year					
Period					
Date					
Physical Achievement	Physical Achievement (Numeric)	Show from Achievement			
	Remark	Show from Achievement			
Financial Achievement	Financial Achievement (Numeric)	Show from Achievement			
	Remark	Show from Achievement			
Actual Beneficiary	Beneficiary (Numeric)	Show from Achievement			
	Remark	Show from Achievement			
Project Status	In Progress/ Comple	ted Show from Achievement			
Project Completion Date	Show from Achieven	nent			
Actual Output	Show from Achieven	nent			
Actual Outcome	Show from Achieven	nent			
Growth Impact	Show from Achieven	nent			
Assessment Report Submitted	Yes/No				
Case Study Done	Yes/No				
Utilization Certificate Submitted	Yes/No				
Utilization Certificate Date					
Remarks					

The beneficiary should also be stored in system. This can be done by

- Register Beneficiary (It will give Beneficiary ID)
- Associate Benefit from beneficiary

2.1.3 Category 3- Object Head wise

2.1.3.1 Scheme Creation

2.1.3.1.1 Scheme

Please refer Scheme table of Category 1.

2.1.3.1.2 Sub Scheme

Please refer Scheme table of Category 1.

2.1.3.1.3 Component

Please refer Scheme table of Category 1.

2.1.3.1.4 Object Head

This is same as object head defined in CPSMS (or budget)

2.1.3.2 Monitoring

2.1.3.2.1 Object Head wise- Set target

Parameters					
Date					
Scheme/ Sub schem	e				
Agency					
Area of Operation					
Financial Year					
Financial target can	be set for each obj	ect head wise			
Object Heads	BE		RE		
under scheme	Plan	Non Plan	Plan	Non Plan	
Object Head 1					
Object Head 2					
Total					
Total					
Remarks					

Target setting for each agency, area of operation will be done separately.

2.1.3.2.2 Object Head wise - Submitting Achievement

The achievement can be submitted by lower level agency periodically against target set for him. The setting of target can be done annually by higher level agency. For one will have to select scheme/ sub scheme, implementation agency, area of operation and the data entry against each object head wise can be done.

Parameters		
Date		
Scheme/ Sub schem	e	
Agency		
Area of Operation		
Financial Year		
Financial achieveme	nt can be set for each object head	wise
Object	Plan	Non Plan
Heads		
under		
scheme		
Object Head 1		
Object Head 2		
Total		
Remarks		

2.2 Gathering Requirement before Monitoring start

2.2.1 Category 1- Activity wise

For gathering the requirement before monitoring starts there is a process which is called Annual Action Plan (AAP)

2.2.1.1 Annual Action Plan (AAP)

There are three type of action is performed

Request for submitting AAP- Higher level agency can request to lower level agency to submit physical and financial requirement before setting the annual target.

Submission of AAP- Lower level agency can submit the physical and financial requirement to the higher level agency.

Approval of AAP- Higher level agency can approve/reject AAP submitted by lower level agency.

2.2.1.2 Annual Action Plan (AAP)-Request

Higher level agency can request to lower level agency to submit physical and financial requirement. These are the parameters

Parameters	
Scheme/ Sub scheme	
Financial Year	
Agency	
Area of Operation	
Deadline Date	
Remark	

2.2.1.3 Annual Action Plan (AAP)-Submission

Lower level agency can submit the physical and financial requirement to the higher level agency. These are the parameters

Parameters								
Scheme/ Sub scheme								
Financial Year								
Agency								
Area of Operation								
Deadline Date								
Physical and Financial requirem	ent c	an be s	et for ea	ach act	ivity or	nly		
Activities (these will be	Phy	/sical			Fina	ncial Ach	ieveme	nt
displayed in hierarchal	Male	e	Female		Male		Fem	ale
order having	SC	ST	SC	ST	SC	ST	SC	ST
component and					† T			
activities								
Activity1								
Activity 2								I
Remark								

2.2.1.4 Annual Action Plan (AAP)-Approval

Higher level agency can approve/reject AAP submitted by lower level agency. These are the parameters

Parameters								
Scheme/ Sub scheme								
Financial Year								
Agency								
Area of Operation								
Physical and Financial requirem	ent c	an be s	een for	each a	ctivity	only		
Activities (these will be	Physical			Fina	Financial Achievement			
displayed in hierarchal	Male		Female		Male	Male		ale
order having	SC	ST	SC	ST	SC	ST	SC	ST
component and								
activities								
Activity1								
Activity 2								
Remark								
Approve/ Reject								

2.2.2 Category 2- Project wise

For gathering the requirement before monitoring starts there is an process which is called Project Proposal.

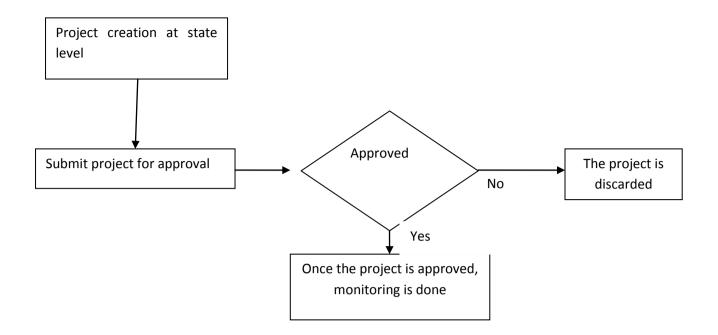
2.2.2.1 Project Proposal

There are two type of action is performed

Submission of Project Proposal- Lower level agency can submits the project proposal including the physical and financial requirement to the higher level agency.

Approval of Project Proposal- Higher level agency can approve/reject project proposal submitted by lower level agency.

Project Plan



2.2.2.2 Project Proposal- Submission on the basis of Project

After creation of projects it can be send for approval

Lower level agency can submit the physical and financial requirement to the higher level agency. These are the parameters

Deremetere	
Parameters	
Scheme/ Sub scheme	
Financial Year	
Agency	
Area of Operation	
Deadline Date	
Physical and Financial requirement can be set for each project only	
Projects	List of projects Physical and financial requirement (Expected Total Project Cost and Expected physical target) is covered at the time of project creation. If Physical and financial requirement (Expected Total Project Cost and Expected physical target) is not captured at the time of project creation. It can be done here
Remark	

2.2.2.3 Project Proposal- Submission on the basis of Document

Lower level agency can submit the physical and financial requirement to the higher level agency. These are the parameters

Parameters	
Scheme/ Sub scheme	
Financial Year	
Agency	
Area of Operation	
Deadline Date	
Document will be uploaded	It will include the Physical and financial requirement (Expected Total Project Cost and Expected physical target) project wise
Remark	

2.2.2.4 Project Proposal – Approval for Project

Higher level agency can approve/reject project proposal submitted by lower level agency. These are the parameters

Paramete	rs							
Scheme/ S	Sub schen	ne						
Financial `	Year							
Agency								
Area of O	peration							
Deadline I	Date							
			-	-				
Project	Approve (Yes/No)	Expecte d Physical target	Approve d Physical target	Expecte d Total Project Cost	Approve d Project Cost	Expected number of Beneficiar y	Approved number of Beneficiar y	Remar k
Project 1								
Project2								
Remark								

2.2.2.5 Project Proposal – Approval for Document

Higher level agency can approve/reject project proposal submitted by lower level agency. These are the parameters

Parameters	
Scheme/ Sub scheme	
Financial Year	
Agency	
Area of Operation	
Deadline Date	
Document	Containing the Physical and financial

Parameters	
	requirement (Expected Total Project Cost and Expected physical target) project wise
Document after approval	Containing the approved Physical and financial requirement (Expected Total Project Cost and Expected physical target) project wise
Remark	

2.2.3 Category 3- Object Head wise

For gathering the requirement before monitoring starts there is a process which is called Annual Requirement (AR)

2.2.3.1 Annual Requirement (AR)

There are three type of action is performed

Request for submitting AR- Higher level agency can request to lower level agency to submit financial requirement before setting the annual target.

Submission of AR- Lower level agency can submit the financial requirement to the higher level agency.

Approval of AR- Higher level agency can approve/reject AAP submitted by lower level agency.

2.2.3.2 Annual Requirement (AR)-Request

Higher level agency can request to lower level agency to submit financial requirement. These are the parameters

Parameters
Date
Scheme/ Sub scheme
Financial Year
Agency
Area of Operation
Deadline Date
Remarks

2.2.3.3 Annual Requirement (AR)- Submission

Lower level agency can submit the financial requirement against each object head to the higher level agency. These are the parameters

Parameters	
Date	
Scheme/ Sub scheme	

Parameters				
Financial Year				
Agency				
Area of Operation				
Deadline Date				
Financial requiremer	nt can be set for ea	ch object head v	vise	
Object Heads	BE		RE	
under scheme	Plan	Non Plan	Plan	Non Plan
Object Head 1				
Object Head 2				
Total				
Total				
Remarks				

2.2.3.4 Annual Requirement (AR)- Approval

Higher level agency can approve/reject AR submitted by lower level agency. These are the parameters

Parameters				
Date				
Scheme/ Sub schem	е			
Financial Year				
Agency				
Area of Operation				
Deadline Date				
Financial requiremen	nt can be seen for	each object head	l wise	
Object Heads	BE		RE	
under scheme	Plan	Non Plan	Plan	Non Plan
Object Head 1				
Object Head 2				
Total				
Total				
Remarks				
Approve/ Reject				

2.3 Implementation Agency

These are the agencies who are supposed to participate in workflow. These are the various parameters

Parameters	Value
Agency Name	
Agency Type	Central Gov./State Gov./
	If it is a state/ district/autonomous government department keep it reference
Address	
Ministry	
Department	

Parameters	Value
Division	
State	
District	
Sub district	
Village	
Town	
Registration No.	
Registration Date	
Registering Authority	
Registered State	
TIN Number	
TAN Number	
Contact Person	
PAN Number	
UID	
Phone	
Mobile	
Email	
Remark	
Status	Active/Suspended

Note: The agencies which are in CPSMS system will be used/ link here. In CPSMS fund is released to these agencies. If agencies are not present in CPSMS one can create here.

2.4 Work Progress

Lower level agency can submit additional information about progress like photographs etc. the parameters

Parameters	
Date	
Scheme / Sub scheme	
Components	
Activities	
Agency	
Area of Operation	
Remark	
Expenditure	
Work assigned	
Work done	
% of work completed	
Utilisation Certificate	Issued/ Not Issued
Location	
(State/District/Subdistric.)	
Attachment	
Note	

Action:

Work progress can be submitted for scheme/ sub scheme/ component/ activity.

2.5 Fund Utilization

2.5.1 Allocation

2.5.1.1 Simple Allocation

Scheme/ Sub scheme	
Component/Project	
Date	
Financial Year	
From Agency	
From Area	
To Agency	
To Area	
Allocated Amount	

2.5.1.2 Detail

Scheme/ Sub scheme				
Component/Project				
Date				
Financial Year				
From Agency				
From Area				
To Agency				
To Area				
Controller				
Grant				
Function Head (13 digit)				
Object Head (2 digit)				
Category				
Allocated Amount		•		
	BE		RE	
	Plan	Non	Plan	Non
		Plan		Plan
		(2)		

There should be option if one does not have information (Controller, Grant, Function Head, Object Head, Category, BE, RE and, Plan/Non pan) should be able to fund allocate.

2.5.2 Fund Release

Fund release is done by higher level agency to lower level agency. Fund can be released at scheme/sub scheme level only. These are the various parameters

It will include the release amount, spent amount and the revalidation amount. It will fetch the fund data from "tblFund Released" and "tblFundTransactionDetails" if it is available in CPSMS.

2.5.2.1 Simple

Scheme/ Sub scheme	
Component/Project	
Date	
Financial Year	
Sanction Number	
Sanction Date	
IFD Date	
IFD Number	
Advice Number	
Advice Date	
Clearance Memo Number	
Clearance Memo Date	
From Agency	
From Area	
To Agency	
To Area	
Release Amount	
Sanction Type	Transfer/ spent
	Enrich this

2.5.2.2 Detail

Scheme/ Sub scheme	
Component/Project	
Date	
Financial Year	
Sanction Number	
Sanction Date	
IFD Date	
IFD Number	
Advice Number	
Advice Date	
Clearance Memo Number	
Clearance Memo Date	
From Agency	
From Area	
To Agency	
To Area	
Controller	
Grant	
Function Head (13 digit)	
Object Head (2 digit)	
Category	
Fund Release Amount	
	Plan Non Plan
Sanction Type	Transfer/ spent

Enrich this

There should be option in fund release if one does not have information (Controller , Grant, Function Head, Object Head, Category and Plan/Non pan) should be able to fund release/ spent.

*Only plan data is available with CPSMS which can be displayed and fund release is available which is done by ministry to states, not below this.

2.5.3 Fund Revalidation

It will include the requested revalidation amount.

Scheme/ Sub scheme	
Component/Project	
Date	
Financial Year	
From Agency	
From Area	
To Agency	
To Area	
Revalidation Amount	
Request No.	
Remark	

2.5.4 Fund Surrender

It will include the fund surrender

Scheme/ Sub scheme	
Component/Project	
Date	
Financial Year	
From Agency	
From Area	
To Agency	
To Area	
Surrender Amount	
Request No.	
Remark	

2.5.5 Fund Received

This will store the fund received through

- Fund transfer by another agency or state government or central government
- Income from interest
- Income from fixed investment (fixed deposit, regular deposit etc)
- Other sources (Word Bank, UNICEF)
- Opening balance (when a particular implementing agency start using CPSMS system)

The records in this table are inserted upon acknowledgement by the receiving agency or itself.

It will fetch the fund data from "tblFund Received" if it is available in CPSMS.

Scheme/ Sub scheme	
Component/Project	
Date	
Financial Year	
Sanction Number	
From Agency	
From Area	
To Agency	
To Area	
Received Amount	
Received Date	
Fund ReceiveTypeID	
SanctionNumber_StateGovt	Sanction number through which the income
	was received.
SanctionDate_StateGovt	Sanction date
StateSchemeName	Name of the state scheme, useful when the
	scheme is not present in master database
IsReversal	Flag to indicate whether the entry is a
	reversal entry to deduct the opening
	balance amount
PeriodFrom	Period from which the interest is recorded
PeriodTo	Period to which the interest is recorded
InvestmentType	Representing the type of the investment
	e.g. Fixed Deposit, Recurring Deposit, etc.
SourceType	Representing income source e.g. World
	Bank, UNICEF etc.

2.6 Utilization Certificate

2.6.1 Utilization Certificate-Submission

It is submitted by lower level agency to higher level agency for given scheme/ sub scheme. It will include the following parameter

Parameters	Values
Scheme/ Sub scheme	
Component/Project	
Financial Year	
Implementation agency	
Area of Operation	
Fund Released Detail	List of fund released and revalidation having S.N., date, sanction no. and amount
Budget Allocated (current year)	
Budget Unspent (previous year)	
Budget Utilised	It will fetch the data from Physical Vs Financial Achievement

Parameters	Values
Budget Unutilized	
State Share Utilized	
Name of issuing Authority	
Designation	
Date	
Current Status	
Attachment	
Antinu	

Action:

UC will be submitted at scheme/ sub scheme level only.

2.6.2 Utilization Certificate-Approved/ Rejected

The UC submitted by lower agency can be approved / rejected by higher level agency with proper reason.

2.7 Restructuring of Schemes

Handling of Schemes and Components in the XIIth Plan

Scheme Type:

- Central Sponsored Schemes
- Central Sector Schemes
- ACA

Categorization of CSS Schemes:

- Flagship Programmes
- Sub-Sectoral Scheme
- Umbrella Scheme

Restructuring of Schemes

S No	XIth Plan	XIIth Plan	Route (Parts)
1	Existing Scheme	 Scheme – Continuing/Merged/Scrapped If Merged with Scheme then Name of New Scheme and Category If Merged as component of Another Scheme then Name of New Scheme/Component and Category 	Normal Route and State Specific
2	Not Existing Schemes	New Scheme/Components/Activities and Category	Normal Route and State Specific
3	Existing Sub-Scheme of Scheme	f Now Component of Scheme (New/Existing) Normal Route and and Category State Specific	
4	Existing Component of Scheme	New Scheme or Component of New/Another Scheme and Category	

2.8 Monitoring mechanism and listing of report of monitoring team

2.8.1 Monitoring Details

The following master information at schemes level has to be maintained.

Parameters	
Scheme/ Sub Scheme	
Monitoring Name	(Name will be given by user)
Duration	
Start Date	
End Date	
Monitoring Frequency (Period)	Half Yearly/One Year/Two Every/Three Year/Four Year/ Five Year/ Mid Term
Monitoring Type	Internal/ External (third party)/ Internal and External
Consultant/ Institute/Agency	Name, Address, Mandate, Members of the team, details of the members
Monitoring Done By	Department /State Department/District Department/Professional
(Organization Category)	Institute/Independent Agency/Experts/ Researchers/ University/ Colleges/ Research Organization/ NGO/Consultant/State Agricultural University/Experts/Institutes
	Multi selection
Level of Monitoring Methodology	National Level/ State Level/ District Level/ Survey/Monitoring /Field Visit/ Sampling/
	Reports/Interfaces/Conferences/ Orientation for Study/training/capacity building of farmers/entrepreneurs/ Opinion of officials – awareness, implementation issues/ Opinion of farmers – quality of service, acceptance, adoption, Opinion
	Multi selection
Monitoring Team Detail	Structure of team (Name, Address, Role, Designation, Contact, Team Name, Name and address of nodal person)
Officer Monitoring/ Supervision of Monitoring Team	, , , , , , , , , , , , , , , , , , ,
Awareness level of the scheme/Component	High/Medium/Low

2.8.2 Scheme Monitoring- Calendar of Activities

The following master information at schemes level has to be maintained.

Scheme/ Sub Scheme	
Monitoring Name	
Start Date	
End Date	
Activity Description	
Current Status	Completed/ Ongoing/ Pending/ Not Start/
	Approaching
Remarks	

2.8.3 Scheme Monitoring Calendar- Implementing Agency/ Monitoring Team wise Details

Scheme wise monitoring study and calendar details by implementing agencies/monitoring Team.

Paraneters		
Scheme/ Sub Scheme/Project		
Monitoring Name		
Monitoring Name Local	This will be given by in	plementing agency
Implementing Agency		
Area		
Start Date		
End Date		
Monitoring Type	Internal/ External/ Inter	
Monitoring By	Example :- It will Includ	
	Name & Address	Name & Address
	of the Organization	of the Main Resource Person
	Arunabhashree Society, T-6, 4th Floor, Gorakhnath Colony, Boring Road, Lucknow	Shri Mukesh Prasad, President, T-6,4th floor, Gorakhnath Complex, RC Singh Path, Boring Road, Lucknow
	Multi selection	
Monitoring Level	National Level/ State L	evel/ District Level/
Monitoring/Supervision Observation of the scheme/component		
Methodology	Reports/Interfaces/Cor for Study/training/ca farmers/entrepreneurs, awareness, implemen of farmers – quality o adoption, Opinion	ield Visit/ Sampling/ offerences/ Orientation opacity building of / Opinion of officials – tation issues/ Opinion f service, acceptance,
	Multi selection	
Monitoring Team Detail	will include Name Designation, Contact, and address of noda Comtt.)	Team Name, Name I person, State Level
Monitoring Report for each of Project(s) Visited Overall Impressions about each project	visited	of the Project Site ng Agency Coverage

Paraneters	
Summary of Projects undertaken and Financial Position for each of district offices visited	Objectives of the Project Intervention Project Intervention Period Project Intervention Unit Cost Describe field Implementation of the Project Intervention Funds allocated for the Intervention to the District, Received and Used (sl. No., Particulars (Funds Allocated, Funds Received, Expenditure Actually Incurred, Unspent Balance, and Expenditure Committed), Amount) Expenditure Actually Incurred, Benefits of Project Intervention, Status of Output and Outcome Projects/Parts/ Components of the Projects dealt with by the District office Sectors/Sub- sectors General details of physical and financial status up date of the scheme Status
	of Completed/ ongoing projects(year- wise)Details of Fund Received, Expenditure Incurred and Fund Utilization, Year, Funds Received, Expenditure Incurred, Unspent balance, Funds Utilized(percentage)
Terms of Reference (ToR)	
Reference Period	Example: - From April 2007 to March 2012 (5 years). Only those projects will be considered which are sanctioned before 31.3.2012
Objective of Monitoring	
Scope of Monitoring	 Reference Period Methodology Sampling Design Sample Size
Approach for Monitoring	
Time Frame	
Orientation for the Study	
Monitoring/Supervision of the field work and the study	
Officer Monitoring/ Supervision of Monitoring	(Name with contact information)
Data Compilation and Transmission	Progress Reports Physical and Financial ,UCs, Audited Reports, other Reports
Impact/ Finding by Monitoring	
Convergence	 a. nature-inter agency/ departmental, inter sectoral, and intra agency b. Multiple agencies/departments, PRI, farmers Co operatives, and other ongoing projects of the Department of Agriculture utilizing the resources in the component / activity/ project activities
Shortcoming/Problems/Major Issues, Critical Gaps, Bottlenecks in executing	
scheme	
Recommendation for better performance	
Status of implementation	Date/Month of Sanction, Date/Month of

Paraneters	
	Actual Start, Date/Month of completion
Gains in Productivity & Production	Scheme wise/Component/Project/Sector/Sub sector/ Increase in Production
Overall Performance of the Scheme/Component/Project – Year wise/State wise/Sector wise Agency wise Performance	
	Release, Physical Target and Achievement
Financial Performance	
Specific Observations/ Suggestions	
Innovative Projects	Name, Sector/Subsector, Description
Best Practices	
Reasons for poor utilization of fund and steps taken to speed up implementation	
Status of Output and Outcome	SI. No., Details, Output, Outcome
File(s) upload	Description + attachment
Current Status	Completed/ Ongoing/ Pending/ Not Start/ Approaching
Field Visit Observation	
Photographs	
Remarks	

2.8.4 Scheme Monitoring Calendar of Activities- Implementing Agency/ Monitoring Team wise Activity Detail

Details for calendar of activities will be provided by implementing agencies/ Monitoring team.

Scheme/ Sub Scheme	
Monitoring Name	
Monitoring Name Local	
Implementing Agency	
Area	
Start Date	
End Date	
Activity Description	
	e.g. Review Meetings, Field Visit
Current Status	Completed/ Ongoing/ Pending/ Not
	Start/Approaching
Remark	

The Monitoring Mechanism of the schemes details like Type, Team Structure, Frequency, approach, ToR, etc at the center/state level schemes will be defined. The calendar details of this Monitoring will also be listed. Then each implementing agency/ Monitoring Team will list out the similar details for the Monitoring study in their location which may be same or different for each state. Monitoring reports of the monitoring team would be posted for

different schemes at the end of scheduled work. There would be calendar of activities listed for approaching and ongoing Monitoring work.

For more Details Refer Annexure-V

2.9 Evaluation- Calendar of activities and listing of evaluation reports

2.9.1 Scheme Evaluation Detail

The following master information at schemes level has to be maintained.

Parameters	
Scheme/ Sub Scheme	
Evaluation Name	Yearly Evaluation/ Mid-Term Evaluation
	(Name will be given by user)
Start Date	
End Date	
Evaluation Category	Baseline survey/Concurrent Evaluation/ Mid Term Evaluation/ Impact Evaluation Study/Final Evaluation
	Multi selection
Evaluation Frequency (Period)	Half Yearly/One Year/Two Every/Three Year/Four Year/ Five Year/ Mid Term
Evaluation Type	Internal/ External (third party)/ Internal and External
Evaluation By	Department /State Department/District
(Organization Category)	Department/Professional Institute/Independent Agency/Experts/ Researchers/ University/ Colleges/ Research Organization/ NGO
	Multi selection
Level	National Level/ State Level/ District Level/
Methodology	Survey/Monitoring/ Visiting/Field Visit/ Sampling/ Reports/Interfaces/Conferences/ Orientation for Study
	Multi selection
Evaluation Team Detail	Structure of team (Name, Address, Role, Designation, Contact, Team Name, Name and address if nodal person)
Officer Monitoring/ Supervision of Evaluation	
Terms of Reference (ToR)	
Approach for Evaluation	
Objective of Evaluation	
Scope of Evaluation	 Reference Period Methodology Sampling Design Sample Size
Time Frame	
Orientation for the Study	
Monitoring/Supervision of the field work	

Parameters	
and the study	
Impact/ Finding by Evaluation	
Shortcoming in executing scheme	
Recommendation for better performance	
File(s) upload	Description + attachment
Current Status	Completed/ Ongoing/ Pending/ Not Start/
	Approaching
Remarks	

2.9.2 Scheme Evaluation - Calendar of Activities

The following master information at schemes level has to be maintained.

Parameters	
Scheme/ Sub Scheme	
Evaluation Name	
Start Date	
End Date	
Activity Description	
Current Status	Completed/ Ongoing/ Pending/ Not Start/
	Approaching
Remarks	

2.9.3 Scheme Evaluation Calendar- Implementing Agency/ Evaluation Team wise Details

Scheme wise evaluation study and calendar details by implementing agencies.

Parameters		
Scheme/ Sub Scheme		
Evaluation Name		
Evaluation Name Local		
	This will be given by im	plementing agency
Implementing Agency		
Area		
Start Date		
End Date		
Evaluation Category	Baseline survey/Conc Term Evaluation/ Study/Final Evaluation	urrent Evaluation/ Mid Impact Evaluation
Evaluation Type	Internal/ External/ Inter	nal and External
Evaluation By	Example :- It will Include	
	Name & Address of the Organization	Name & Address of the Main Resource Person
	Arunabhashree Society, T-6, 4th Floor, Gorakhnath Colony, Boring Road, Lucknow	Shri Mukesh Prasad, President, T-6,4th floor, Gorakhnath Complex, RC Singh Path,

Parameters	
	Boring Road,
	Lucknow
	Multi selection
Level	National Level/ State Level/ District Level/
Methodology	Survey/Monitoring/ Visiting/Field Visit/
	Sampling/ Reports/Interfaces/Conferences/
	Orientation for Study
	Multi selection
Evaluation Team Detail	Structure of team and other information (It
	will include Name, Address, Role,
	Designation, Contact, Team Name, Name
T (D ((T D)	and address of nodal person)
Terms of Reference (ToR)	
Reference Period	Example: - From April 2007 to March 2012 (5
	years). Only those projects will be considered which are sanctioned before 31.3.2012
Objective of Evaluation	which are sanctioned before 31.3.2012
Scope of Evaluation	Reference Period
	MethodologySampling Design
Approach for Evaluation	Sample Size
Time Frame	
Orientation for the Study	
Monitoring/Supervision of the field work	
and the study	
Officer Monitoring/ Supervision of	(Name with contact information)
Evaluation	
Data Compilation and Transmission	Progress Reports Physical and Financial
	,UCs, Audited Reports, other Reports
Impact/ Finding by Evaluation	
Shortcoming in executing scheme	
Recommendation for better performance	
File(s) upload	Description + attachment
Current Status	Completed/ Ongoing/ Pending/ Not Start/
	Approaching
Remarks	

2.9.4 Scheme Evaluation Calendar Activities- Implementing Agency wise Activity Detail

Details for calendar of activities will be provided by implementing agencies.

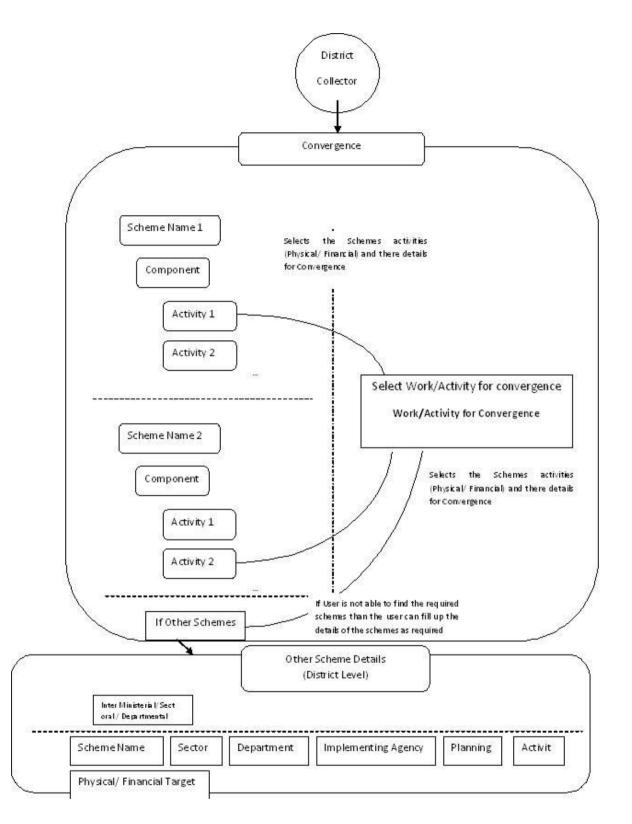
Parameters	
Scheme/ Sub Scheme	
Evaluation Name	
Evaluation Name Local	
Implementing Agency	

Parameters	
Area	
Start Date	
End Date	
Activity Description	
	e.g. Review Meetings, Field Visit
Current Status	Completed/ Ongoing/ Pending/ Not
	Start/Approaching
Remark	

The Evaluation of the schemes details like Type, Team Structure, Frequency, approach, Tor, etc at the centre/state level schemes will be defined. The calendar details of this evaluation will also be listed. Then each implementing agency will list out the similar details for the evaluation study in their location which may be same or different for each state. Evaluation reports would be listed for different schemes for the past five evaluations. There would be calendar of activities listed for approaching and ongoing evaluation work. For more Details Refer Annexure-V

2.10 Convergence of Schemes

This is generally done at district level



2.10.1 Mark for Convergence

At district level the activities related to different schemes can be mark as eligible activity for convergence. These activities will be displayed at the time of convergence.

Parameters	Description	Description		
Scheme Name	Support to state	Support to state Extension Reform		
Activity eligible for convergence	Activity	Eligible (Yes/No)	Remarks	
	Demonstration	Yes		
	Training			

Convergence will be based on Program Area and its work/activity. Some data related to this is listed out

2.10.2 Data related to Type of Program Area

Parameter	Description
Program Area	 Water Conservation/Harvesting,
	 Drought Proofing,
	 Water Conservation/Harvesting
	Drought Proofing
	Irrigation
	Renovation
	Land Development
	Flood Control
	Rural Connectivity

2.10.3 Data related to Type of Work/Activity for Program Area

Parameter	Description
Program Area	
Work/Activity	
	Example Under Program Area: Water Conservation/Harvesting,
	 Catchment Area(Ha)
	Check Dam (No)
	 Ponds(No)
	Percolation tank
	 Others structures (no)(ponds, artificial recharge, tank & well)

S No	Program Area	Work/Activity Name
1.	Water Conservation/Harvesting,	Catchment Area(Ha)
		Check Dam (No)
		Ponds(No)
		Percolation tank
		 Others structures (no)(ponds,
		artificial recharge, tank & well)
2.	Drought Proofing,	Afforestation (Ha)
		 Tree Plantation(Ha)
		 Horticulture Plantation(Ha)
3.	Irrigation	 Irrigation Canal(Km)
		 Minor Irrigation (Km)
		 Micro Irrigation(No)
		Irrigation facility to SC./ST/BPL/IAY
4.	Renovation	Desilting
		Repair
5.	Land Development	Common Land
		 Individual(SC/ST/BPL/IAY)
6.	Flood Control	Flood Control
		Protection Work

Drainage(Ha)

Fair weather Road

•

•

2.10.4 Data related to programme area and work/activity

The parameters for convergence

Rural Connectivity

7.

2.10.5 Work/Activity for Convergence

Parameters	Description
Type of Program Area	
	E.g. (Water Conservation/ Rural
	Connectivity etc.)
Type of Work/ Activity	
	E.g Ponds(No)
Coordinator	DC
Financial Year	
Number of works identified for	
convergence	
Location of Work	
Name of Implementing Agency(Local)	
who is actually executing the work	
Convergence Area Modality	If it providing benefit to more beneficiary which
	are not eligible under the schemes for
	converges may be explained here
Start Date	
End Date	
Type of Convergence	Inter Ministerial/ Inter Sectoral / Departmental
Implementing Agencies	

Parameters Description								
Total Cost for convergence								
Programs/Activities identified for convergence	Scher es		Activit y	Physic al	Financi al	Cap ty Buil g (Ye No)	s/	Re ma rk
Physical and financial progress of each work done for this convergence	Wor k Deta il	Lo ca tio n	sica	Financi al	Status		Rem	hark
					Pending	g /		

2.10.6 Other Schemes & Activities (For Convergence) at District Level

Parameters	Description	
Name of Scheme		
Type of Scheme		
Nature of scheme		
Creation of Scheme	Name of State	
	Name of District	
	Ministry Name	
	Department	
	Division	
Sector (Main)		
Objective		
Structure of Scheme		
Guidelines		
Funding Pattern	Description in text format	
Implementing Agency		
Activities/ Project	Activity/Project Eligibility	

2.10.7 Physical Vs Financial Setting of Activities/Projects of Other Scheme

Parameters	Description		
Name of Scheme			
Name of Activity/Project			
Financial Year			
	Physical	Financial	
	Target	Target	

Parameters	Description		

For more Details Refer Annexure-V

2.11 Customized Search

Scheme

- Search by keyword
- Search by Implementing agency
- Search by Sponsored body
- Search by Funding pattern
- Search by Financial year
- Search by Year
- Search by Current status
- Search by Department
- Search by Nature of scheme
- Search by Plan
- Search by Beneficiary categories
- Search by pattern of assistance or Benefits type
- Search by Benefit on
- Search by Location (Proposed area of coverage)
- Search by Location (Area of Operation Schemes being implemented)
- Assistance under particular theme
- Assistance under particular scheme
- Assistance given under a particular type of assistance
- Search by Sector/ sub sector
- Search by Utilization certificate
- Search by Special type association
- Search by sharing by centre
- Search by AAP
- Search by P- F Progress
- Search by Fund release

Beneficiary related search available to government officials

- 1. Search by Beneficiary_id
- 2. Search by Registration_id
- 3. Search by Grievance_id
- 4. Search by application_id
- 5. Search by Beneficiary name
- * Rest all searches have been included in the scheme section

Implementing agency

• Search by Name

- Search by Scheme
- Search by location
- Search by TIN No.
- Search by TAN No.
- Search by registration no.

Fund utilization

• Search by Scheme

Project based monitoring

• Search by project

2.11.1 Scheme

2.11.1.1 Search by keyword

The farmer or any government official can look up for a scheme by providing the related keyword. For instance: Keyword "Coconut" will show all schemes providing any kind of assistance related to coconut.

I

Keyword

Coconut	SFARCH	

The keyword search can be anything related to the scheme .E.g. Jute, pulses, tractor, subsidy, training, farm

Scheme Name	Type of Assistance	Pattern of assistance
Coconut palm insurance scheme	Insurance protection for Coconut Palm growers	Insurance protection for Coconut Palm growers.• Premium rate per palm ranges from ` 4.25 (in the age group of 4 to 15 years) to ` 4.69 (in the age group of 16 to 60 years). • 50- 75% subsidy of premium is provided to all

The detailed scheme information is specified at the time of scheme creation. The system will look up for the keyword provided for search in all the following scheme information:

- Name of scheme
- Sub scheme
- Component
- Objective
- Guidelines
- Location
- Implementing agency
- Target Beneficiary
- Benefit type
- Theme
- Sector
- Associated sector
- Salient features
- Structure
- Funding pattern
- Focus area
- Year of Commencement
- Frequency of Monitoring
- Output
- Outcomes
- Vision statement
- KPI

e.g. We can search by Coconut or Palm or Insurance or Coconut palm insurance keyword to get details of Coconut palm insurance scheme.

2.11.1.2 Search by Location (Area of coverage)

Schemes can even be searched for a given state (till district and village level) or UT or Entire country i.e. Assistance provided by various schemes in a given state or UT or Entire country. The state search can further be taken down to district and village level also .This enables the beneficiary to look up for schemes in his area.

ī

Entire Country	SEARCH
Assam Himachal	

One can look for assistance provided by various schemes in a given state (till district and village level) or UT or Entire country

Scheme Name	Type of Assistance	Pattern of assistance
Coconut palm insurance scheme	Insurance protection for Coconut Palm grower	Insurance protection for Coconut Palm growers.• Premium rate per palm ranges from ` 4.25 (in the age group of 4 to 15 years) to ` 4.69 (in the age group of 16 to 60 years). • 50- 75% subsidy of premium is provided to all type
Micro Irrigation	Procurement of drip / sprinkler irrigation	50% of the cost for general category

The system will show list of all schemes in the given state(till district and village level) / UT/ entire country by looking for all schemes with area of coverage matching the given input (state / UT/ entire country). Area of coverage is captured at the scheme creation level.

2.11.1.3 Search by Location (Area of operation)

Schemes can even be searched by location i.e. by area of operation (where the scheme has been implemented).

Mechanism:

This information is captured at the scheme creation level. Thus, Schemes can be searched by their area of operation

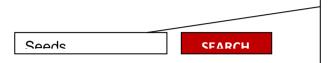
2.11.1.4 Assistance under particular theme

Schemes are categorized under themes. Schemes can be even searched for a given theme i.e. Assistance provided by various schemes under a given theme.

Themes can be categorized into the following:

- Seeds
- Horticulture
- Agricultural marketing
- Training and extension of farmers
- Irrigation
- Agriculture insurance, etc.

Select Theme



The themes can be selected from the list available in the drop down.

Scheme Name		Type of Assistance		Pattern of assistance
Coconut insurance scheme	palm	Insurance protection Coconut growers	Palm	Insurance protection for Coconut Palm growers.• Premium rate per palm ranges from ` 4.25 (in the age group of 4 to 15 years) to ` 4.69 (in the age group of 16 to 60 years). • 50 75% subsidy of premium is provided

The system will show list of schemes categorized under the given theme. Each scheme is defined under a specific theme while its creation, from which the system will return the list of schemes matching the given theme.

2.11.1.5 Assistance under particular scheme

Schemes information can be even searched directly by selecting the particular scheme.

Scheme	Coconut pa	alm insurance	e scher	ne SE/	ARCH		elected	theme c from the a	an be available
		Scheme N	ame	Type of	F	Pattern	of		
				Assistan	ce	assistar	nce		
		Coconut insurance scheme	palm	Insurance protection Coconut growers	for Palm	Insurance protection Coconut growers. Premium ra palm range Rs 4.25 (age group 15 years) 4.69 (in th group of 16 years). • 50 subsidy premium provided type	s from in the of 4 to to Rs ie age 5 to 60		

The system will show all relevant information for the selected scheme, which includes information like type of scheme, tear of commencement, objective, salient features, funding pattern, eligibility, area of operation, BE outlay, type of assistance, pattern of assistance, etc.

2.11.1.6 Assistance given under a pattern of assistance / type of benefits

Schemes can be searched for a given pattern of assistance e.g. subsidy, when searched will list all the schemes in which the pattern of assistance is subsidy.



Scheme Name	Type of Assistance	Pattern of assistance
NIAM	Insurance protection ···.	Insurance protection for notified food crops, oilseeds and annual horticultural/commercial crops • Premium rate of 1.5 to 3.5 percent
National Horticulture Mission(NHM)	Vegetable Seed Production (Maximum 5 hectare/ beneficiary)	Subsidy 50% Maximum Per Unit Cost (ha*) ` 50,000/-

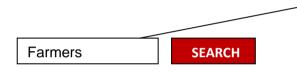
The system will show list of all scheme with the given pattern of assistance. Pattern of assistance is specified at the time of scheme creation.

Pattern of assistance can be:

- Full cost
- Training
- Subsidy
- Loan
- Material benefits
- Other

2.11.1.7 Assistance given under a particular type of assistance

Schemes can be searched for a given type of assistance e.g. farmers, when searched will list all the schemes in which the type of assistance is farmers.



Enter few characters for type of Assistance (example: self help groups, farmers))

Scheme Name	Type of Assistance	Pattern of assistance
Macro Management of Agriculture (MMA)	Combine harvester for group of farmers, NGO etc.	Support for demonstration of Integrated Pest Management in farmers' fields.
Integrated Scheme of Oilseeds, Pulses, Oil palm and Maize (ISOPOM)	of Integrated	Subsidy 50% Maximum Per Unit Cost (ha*) ` 50,000/- Maximum limit per hectare Mustard – Trichoderma, Neem –`1500 Groundnut- Trichoderma, Chrysoperla, NPV, Neem – ` 1627

The system will show list of all scheme with the given type of assistance. It will be a keyword based search. Type of assistance details are specified at the time of scheme creation and a nearest matched result will be shown for the searched keyword.

2.11.1.8 Search by beneficiary type

Schemes can be searched for a given beneficiary type e.g. Individuals, when searched will list all the schemes in which the type of beneficiary is an individual.

Individual			Select the ca the list	tegory of beneficiary from
Scheme Name	Type of Assistance	Pattern of ass	istance	
NIAM	Agriculture training	Training		

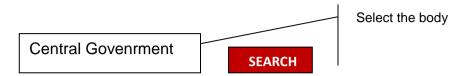
Mechanism:

The system will show list of all schemes, where the type of beneficiary is an individual. This information is specified at the time of scheme creation, from where the system can fetch the schemes matching the particular category of beneficiary.

2.11.1.9 Search by creation level

Schemes can be searched for a given body that sponsored the scheme. E.g. it can be Central govenrment, which will list out all schmes which have been sponsored by Central government.

Sponsored By



Scheme Name	Type of Assistance	Pattern of assistance
NIAM	Agriculture training	Training

Mechanism:

The system will show list of all schemes, which have been sponsored by the given body.

Categories can be:

- Central government
- State government

This information is provided at the time of scheme creation, and thus the schemes matching the given category can be fetched.

2.11.1.10 Search by Implementing Agency

Schemes can be searched for a given implementing agency. E.g. it can be Central govenrment, which will list out all schmes in which the implementing agency is Central government

Implementing Age	ncy Central gov	enrment	SEARCH	elect the implementing agency
	Scheme Name	Type of Assistance	Pattern of assistance	
Mechanism:				
The system will sl body.	NIAM	Agriculture training	Training	he given

Categories can be:

- Central government
- State government
- NGO

This information is provided at the time of scheme creation, and thus the schemes matching the selected implementing agency can be fetched.

2.11.1.11 Search by Funding pattern

Schemes can be searched for a specific funding pattern. Themes can be categorized into the following:

- 100 per cent centrally funded
- Shared

	100 per cent centrally	SEARCH	
Funding Patt	ern		

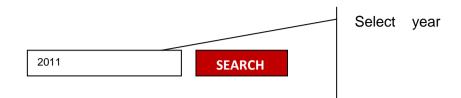
The funding pattern can be selected from the list available in the drop down.

Scheme Name	Type of Assistance	Pattern of assistance
Coconut palm nsurance scheme	Insurance protection for Coconut Palm growers	Insurance protection for Coconut Palm growers.• Premium rate per palm ranges from ` 4.25 (in the age group of 4 to 15 years) to ` 4.69 (in the age group of 16 to 60 years). • 50- 75% subsidy of premium is provided to all type

information is provided at the time of scheme creation, and thus the schemes matching the selected funding pattern can be fetched.

2.11.1.12 Search by Financial year

List of schemes can be searched for a selected financial year. It will list out the schemes initiated in the specified financial year.



		I
Scheme Name	Type of Assistance	Pattern of assistance
Coconut palm insurance scheme	Insurance protection for Coconut Palm growers	Insurance protection for Coconut Palm growers.• Premium rate per palm ranges from ` 4.25 (in the age group of 4 to 15 years) to ` 4.69 (in the age group of 16 to 60 years). • 50- 75% subsidy of premium is provided to all type

Mechanism:

The system will show list of all schemes, initiated in the specified financial year. This information is provided at the time of scheme creation, and thus the schemes matching the selected financial year will be shown.

2.11.1.13 Search by current status

Ongoing and suspended schemes can also be searched. E.g. Suspended when selected will list out all schemes that have been suspended.

Status of schemes:

- Suspended
- Ongoing



Status

Scheme Name	Type of Assistance	Pattern of assistance
Coconut palm insurance scheme	Insurance protection for Coconut Palm growers	Insurance protection for Coconut Palm growers.• Premium rate per palm ranges from ` 4.25 (in the age group of 4 to 15 years) to ` 4.69 (in the age group of 16 to 60 years). • 50- 75% subsidy of premium is provided to all

Mechanism:

This information is captured in the scheme details form, and thus the schemes matching the selected current status can be fetched.

2.11.1.14 Search by Department

Schemes can be searched department wise.



FisheriesDepartment of Agriculture and cooperationDepartment of Agriculture Research and Education	SEARCH		
	Scheme Name	Type of Assistance	Pattern of assistance
	Coconut palm insurance scheme	Insurance protection for Coconut Palm growers	Insurance protection for Coconut Palm growers.• Premium rate per palm ranges from ` 4.25 (in the age group of 4 to 15 years) to ` 4.69 (in the age group of 16 to 60 years). • 50- 75% subsidy of premium is provided to all type

The department details are captured at the time of scheme creation, and thus the schemes matching the selected department can be fetched.

2.11.1.15 Search by Nature of Scheme

Schemes can be searched for a specific funding pattern can be categorized into the following:

- Plan
- Non Plan

Scheme Name	Type of Assistance	Pattern of assistance
Coconut palm insurance scheme	Insurance protection for Coconut Palm growers	Insurance protection for Coconut Palm growers.• Premium rate per palm ranges from ` 4.25 (in the age group of 4 to 15 years) to 4.69 (in the age group of 16 to 60 years). • 50- 75% subsidy of premium is provided to all type

This information is captured at the time of scheme creation, and thus the schemes matching the selected nature of scheme can be fetched.

2.11.1.16 Search by Plan

List of schemes falling in the specified plan can be searched.

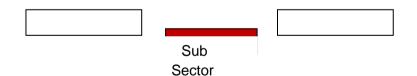
Plan 11th SEARCH

Scheme Name	Type of Assistance	Pattern of assistance
Coconut palm insurance scheme	Insurance protection for Coconut Palm growers	Insurance protection for Coconut Palm growers.• Premium rate per palm ranges from ` 4.25 (in the age group of 4 to 15 years) to ` 4.69 (in the age group of 16 to 60 years). • 50- 75% subsidy of premium is provided to all type

Plan details are captured at the time of scheme creation, and thus the schemes matching the selected year can be fetched.

2.11.1.17 Search by sector and subsector

Schemes can also be searched for specific sector and sub sector.



Scheme Name	Type of Assistance	Pattern of assistance	
Coconut palm insurance scheme	Insurance protection for Coconut Palm growers	Insurance protection for Coconut Palm growers.• Premium rate per palm ranges from ` 4.25 (in the age group o 4 to 15 years) to 4.69 (in the age group of 16 to 60 years). • 50- 75% subsidy of premium is provided to all type	

Sector and sub sector details are captured at the time of scheme creation, and thus the schemes matching the sector and sub sector can be fetched.

2.11.1.18 Search by Focus Area

List of schemes can also be searched by focus area. It can be categorized into the following:

- Crop
- Wheat Paddy
- Training
- Fruits
- Machinery

Benefits on

Scheme Name	Type of Assistance	Pattern of assistance
Coconut palm insurance scheme	Insurance protection for Coconut Palm growers	Insurance protection for Coconut Palm growers.• Premium rate per palm ranges from ` 4.25 (in the age group of 4 to 15 years) to ` 4.69 (in the age group of 16 to 60 years). • 50- 75% subsidy of premium is provided to all type

Mechanism:

This information is captured at the scheme creation level. Thus every scheme is specified with its focus area, on which the search can be performed.

2.11.1.19 Search by Utilization Certificate status

Schemes can also be searched on the basis of the UC status. It can be categorized into the following:

- Submitted
- Not submitted

Mechanism:

The status of UC can be changed according o its current status. The Schemes with mentioned UC's status can thus be fetched.

2.11.1.20 Search by Special Type of Association

Schemes can also be searched on the basis special type of association the schemes have. It can be categorized into the following:

- Flagship scheme
- Tribal scheme

• Special components

One can select more than one type (option)

Mechanism:

This information is captured at the scheme creation level. The Schemes with matching the specified special association fields can be fetched.

2.11.1.21 Search by Specifying the Share by Centre

Schemes can also be searched on the basis of the share that centre has funded to the scheme. Eg schemes with centre's share % 20 can also be searched.

It can be categorized into the following:

- 10
- 20
- 30
- 40
- And so on.

Mechanism:

This information is captured at the scheme creation level. The Schemes with matching the specified share will be fetched.

2.11.1.22 Search by AAP Status

Schemes can also be searched on the basis of AAP status. It can be categorized into the following:

- Received
- Waiting for approval
- Approved

Mechanism:

AAP status can be changed according to its current status. The Schemes with matching the specified status can thus be fetched.

2.11.1.23 Search by Physical – Financial Progress Submission

Schemes can also be searched on the basis of the status of physical – financial progress submission. It can be categorized into the following:

- Submitted
- Not submitted

Mechanism:

This information can be changed as per the current status. The Schemes with matching the specified status can thus be fetched.

2.11.1.24 Search by Fund Release

Schemes can also be searched on the basis of fund release status. It can be categorized into the following:

- Released
- Not released

Mechanism:

Fund release status is changed as per the current status.

2.11.2 Beneficiary

2.11.2.1 Search by Beneficiary ID

All beneficiary details, including personal as well availed benefits details can be searched.

Mechanism:

Beneficiaries are allotted with unique id through which their details can be fetched.

2.11.2.2 Search by Registration Id

Farmers can also be searched by their registration id.

Mechanism:

Every registered user is allotted with unique registration id, through which the required details can be pulled.

2.11.2.3 Search by Application_Id

Application status can be checked by specifying the unique application _Id specified at the time of application submission.

Mechanism:

Application status is changes as per its current status.

2.11.2.4 Search by grievance_id

Grievance status can be checked by specifying the unique Grievance _Id allotted at the time of posting grievance.

Mechanism:

Grievance status is changed as per its current status.

2.11.2.5 Search by Application_Id

Application status can be checked by specifying the unique application _Id specified at the time of application submission.

Mechanism:

Application status is changes as per its current status.

2.11.2.6 Search by Beneficiary name

List of beneficiaries can also be searched by name. It will be a keyword based search, where a list of beneficiary will be shown with important details like, Full name, Registration Id, Beneficiary Id and location. Further these beneficiaries can be further drilled down for personal as well benefit details.

Mechanism:

All the above mentioned details will be captured at the time of registration and benefit recording stage.

2.11.2.7 Search Beneficiary by Scheme

No. of beneficiaries can also be searched by specifying the scheme.

Mechanism:

No. Of beneficiaries are updated at the lower level. From where the total no beneficiaries can be calculated.

2.11.3 Implementing agency

2.11.3.1 Search by implementing agency name

The implementing agency details can be fetched by specifying its name

Mechanism:

It will list out the schemes with the specified implementing agency name.

2.11.3.2 Search Implementing agency details by scheme

The implementing agency details can be searched by specifying the scheme name.

This information is captured at the time of scheme creation.

2.11.3.3 Search by location

Implementing agency details can also be searched by location.

Mechanism:

This information is captured at the scheme creation level. Thus by specifying the location we can search the implementing agency details.

2.11.3.4 Search by TIN No.

Implementing agency details can also be searched by TIN No.

Mechanism:

This information is captured at the Implementing agency creation level. Thus by specifying the TIN No. we can search the implementing agency details.

2.11.3.5 Search by TAN No.

Implementing agency details can also be searched by TAN No.

Mechanism:

This information is captured at the Implementing agency creation level. Thus by specifying the TAN No. we can search the implementing agency details.

2.11.3.6 Search by Registration No.

Implementing agency details can also be searched by Registration No.

Mechanism:

This information is captured at the Implementing agency creation level. Thus by specifying the Registration No. we can search the implementing agency details.

2.11.3.7 Search by Scheme

Fund utilization can be searched by specifying the scheme.

Mechanism:

This information is updates at the lower level. Thus, by specifying the scheme name we can search for the fund utilization details.

2.11.4 Project Based Monitoring

2.11.4.1 Search by project name

Project details such as its components, activities and sub activities defined under the project, the activity / sub activity wise Physical and financial progress can also be searched for a specific project.

Mechanism:

Project details such as its components, activities and sub activities are captured at project creation time. The activity / sub activity wise Physical and financial progress can be modified as per the current status. Thus, all the project details can be retrieved by specifying the project name.

2.11.5 Beneficiary Search

2.11.5.1 Search available to the Beneficiary

Scheme / benefits related search available to the beneficiary

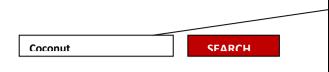
- 1. Search by keyword
- 2. Search by pattern of assistance
- 3. Assistance given under a particular type of assistance
- 4. Assistance under particular theme
- 5. Assistance under particular scheme
- 6. Search by Target Beneficiary
- 7. Search by Benefits type
- 8. Search by Focus area
- 9. Search by Location (Proposed area of coverage)
- 10. Search by Location (Area of Operation Schemes being implemented)Status related search available to the beneficiary
- 11. Search by Application_id
- 12. Search by Grievance_id
- 13. Search by keyword

The beneficiary can look up for a scheme by providing the related keyword. For instance: Keyword "Coconut" will show all schemes providing any kind of assistance related to coconut.

Page 171 of 424

NIC

Keyword



The keyword search can be anything related to the scheme .E.g. Jute, pulses, tractor, subsidy, training, farm machinery

Scheme Name	Type of Assistance	Pattern of assistance
Coconut palm insurance scheme	Insurance protection for Coconut Palm growers	Insurance protection for Coconut Palm growers.• Premium rate per palm ranges from ` 4.25 (in the age group of 4 to 15 years) to ` 4.69 (in the age group of 16 to 60 years). • 50- 75% subsidy of premium is provided to all

Mechanism:

The detailed scheme information is specified at the time of scheme creation. The system will look up for the keyword provided for search in all the following scheme information:

- Name of scheme
- Sub scheme
- Component
- Objective
- Guidelines
- Location
- Implementing agency
- Target Beneficiary
- Benefit type
- Theme
- Sector
- Associated sector
- Salient features
- Structure
- Funding pattern
- Focus area
- Year of Commencement
- Frequency of Monitoring
- Output

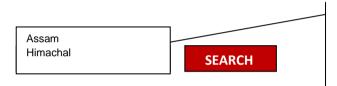
- Outcomes
- Vision statement
- KPI

e.g. We can search by Coconut or Palm or Insurance or Coconut palm insurance keyword to get details of Coconut palm insurance scheme.

2.11.5.2 Search by Location (Area of coverage)

Schemes can even be searched for a given state (till district and village level) or UT or Entire country i.e. Assistance provided by various schemes in a given state or UT or Entire country. The state search can further be taken down to district and village level also .This enables the beneficiary to look up for schemes in his area.

State



One can look for assistance provided by various schemes in a given state (till district and village level) or UT or Entire country

Scheme Name	Type of Assistance	Pattern of assistance	
Coconut palm insurance scheme	Insurance protection for Coconut Palm grower	Insurance protection for Coconut Palm growers.• Premium rate per palm ranges from ` 4.25 (in the age group of 4 to 15 years) to ` 4.69 (in the age group of 16 to 60 years). • 50- 75% subsidy of premium is provided to all type	
Micro Irrigation	Procurement of drip / sprinkler irrigation	50% of the cost for general category	

Mechanism:

The system will show list of all schemes in the given state(till district and village level) / UT/ entire country by looking for all schemes with area of coverage matching the given input (state / UT/ entire country). Area of coverage is captured at the scheme creation level.

2.11.5.3 Search by Location (Area of operation)

Schemes can even be searched by location i.e. by area of operation (where the scheme has been implemented).

Mechanism:

This information is captured at the scheme creation level. Thus, Schemes can be searched by their area of operation.

2.11.5.4 Search by Target Beneficiary

Schemes can be searched for a given beneficiary type e.g. Individuals, when searched will list all the schemes in which the type of beneficiary is an individual.

Select the category of beneficiary from the list

Scheme Name	Type of Assistance	Pattern of assistance
NIAM	Agriculture training	Training

Mechanism:

The system will show list of all schemes, where the type of beneficiary is an individual. This information is specified at the time of scheme creation, from where the system can fetch the schemes matching the particular category of beneficiary.

2.11.5.5 Assistance given under a Particular Pattern of Assistance

Schemes can be searched for a given pattern of assistance e.g. subsidy, when searched will list all the schemes in which the pattern of assistance is subsidy.

Subsidy SEARCH Select the pattern of assistance Scheme Name Type of
Assistance Pattern of assistance NIAM Insurance
protection up Insurance protection for
polified

NIAM	Insurance protection ···.	Insurance protection for notified food crops, oilseeds and annual horticultural/commercial crops • Premium rate of 1.5 to 3.5 percent
National Horticulture Mission(NHM)	Vegetable Seed Production (Maximum 5 hectare/ beneficiary)	Subsidy 50% Maximum Per Unit Cost (ha*) ` 50,000/-

Mechanism:

Pattern of assistance

The system will show list of all scheme with the given pattern of assistance. Pattern of assistance is specified at the time of scheme creation.

Pattern of assistance can be:

- Full cost
- Training
- Subsidy
- Loan
- Material benefits
- Other

2.11.5.6 Search by focus area

List of schemes can also be searched by focus area.

It can be categorized into the following:

- Crop
- Wheat Paddy
- Training
- Fruits
- Machinery

СН

2.11.5.7 Assistance under particular theme

Schemes are categorized under themes. Schemes can be even searched for a given theme i.e. Assistance provided by various schemes under a given theme.

Themes can be categorized into the following:

- Seeds
- Horticulture
- Agricultural marketing
- Training and extension of farmers
- Irrigation
- Agriculture insurance, etc.

2.11.5.8 Assistance under particular scheme

Schemes information can be even searched directly by selecting the particular scheme.

ī.

					cheme can be I from the available
Scheme	Coconut pa	alm insurance sche	me SEARCH		1
		Scheme Name	Type of Assistance	Pattern of assistance	
		Coconut palm insurance scheme	Insurance protection for Coconut Palm growers	Insurance protection for Coconut Palm growers.• Premium rate per palm ranges from ` 4.25 (in the age group of 4 to 15 years) to ` 4.69 (in the age group of 16 to 60 years). • 50- 75% subsidy of premium is provided to all type	

Mechanism:

The system will show all relevant information for the selected scheme, which includes information like type of scheme, year of commencement, objective, salient features, funding pattern, eligibility, area of operation, BE outlay, type of assistance, pattern of assistance, etc.

2.11.5.9 Assistance given under a particular type of assistance

Schemes can be searched for a given type of assistance e.g. farmers, when searched will list all the schemes in which the type of assistance is farmers.

Enter few characters for type of Assistance (example: self help groups, farmers))

Scheme Name	Type of Assistance	Pattern o assistanc	-
Macro	Combine	Support	for
Management	harvester for	demonstration	of
of Agriculture	group of	Integrated	Pest
(MMA)	farmers, NGO	Management	in
	etc.	farmers' fields.	

2.11.5.10 Search by Beneficiary ID

All beneficiary details, including personal as well availed benefits (till date) details can be searched.

Mechanism:

Beneficiaries are allocated with unique id through which their details can be fetched.

2.11.5.11 Search by Registration Id

Farmers can also be searched by their registration id.

Mechanism:

Every registered user is allocated with unique registration id, through which the beneficiary details can be pulled.

2.11.5.12 Search by Application_Id

Application status can be checked by specifying the unique application _Id allocated at the time of application submission.

Mechanism:

Application status is changes as per its current status of the application (In progress/approved /Disapproved)

ī.

Seeds SEARCH				
Scheme Name	Type of Assistance	Pattern of assistance		
Coconut palm insurance scheme	Insurance protection for Coconut Palm growers	Insurance protection for Coconut Palm growers.• Premium rate per palm ranges from ` 4.25 (in the age group of 4 to 15 years) to ` 4.69 (in the age group of 16 to 60 years). • 50- 75% subsidy of premium is provided to all type		

Mechanism:

The system will show list of schemes categorized under the given theme. Each scheme is defined under a specific theme while its creation, from which the system will return the list of schemes matching the given theme.

2.11.5.13 Search by grievance_id

Grievance status can be checked by specifying the unique Grievance _Id allocated at the time of posting grievance.

Mechanism:

Grievance status is changed as per its current status (Forwarded /Answered)

2.11.5.14 Search by Application_Id

Application status can be checked by specifying the unique application _Id specified at the time of application submission.

Application status is changes as per its current status.

2.11.5.15 Search beneficiary by scheme

No. of beneficiaries can also be searched by specifying the scheme.

Mechanism:

No. Of beneficiaries are updated by the lower level agencies, from where the total no beneficiaries can be calculated.

2.12 Beneficiary and its association with Land Record

2.12.1 Beneficiary details

Beneficiary details include beneficiary's name , father's name , mother's name , gender , age , marital status, address, phone , email, farmer type , identification, educational qualification, family details, Land holding details, Farm size, Land type, Irrigation infrastructure, Manpower details, Type of area, Crop details, Livestock details(In case of livestock available), Equipment details(In case of Individual) and Membership in society.

Beneficiary can be an individual can be a group can be a family etc. In case the beneficiary details are entered by the implementing agency the registration ID will not be generated.

In Case the beneficiary wishes to avail benefits under any of the schemes, beneficiary has to register first and the parameters to register the beneficiary are as follow:-

Parameters	Values	
Beneficiary Type	Individual/Group/Family	
In case of Individual	Registration Id is allocated at the time of	
Name	registration. When the applicant (Farmer /	
Registration Id	fisherman /Worker etc.) avails the benefits, a	
Beneficiary Id	unique Beneficiary Id is allotted which is mapped	
Father's Name	to the registration Id.	
Mother's Name		
Gender		
Age		
Marital Status		
Address(State, DistrictMDDS Location)		
SC/ST/OBC/General		
Phone		
Email		
Farmer Type(Fisherman / Agriculture/ Animal		
farmer)		
UID (Only single unique id will be accepted)		
Land Record Details (State, district, Tehsil, RI,		
Halka, Village, Khasra, Sub-Khasra & Khata No.)		
*		
Educational Qualification (Uneducated, 8 th pass,		
10 th pass, 12 th pass, graduate, postgraduate)		
Land holding details-Agriculture farmer (Farm		
size, Land type, Irrigation, infrastructure, Type of		

Parameters	Values			
cultivation, Manpower details, Type of area,				
Crop details.)				
Livestock details-Animal farmer (Ear tag				
Physical appearance)				
Benefits details(S. No., Scheme Name, Benefit				
Type, Benefits details, Benefit				
received on)				
In case of a Group/Family	Group name : (e.g. In case of self help group)			
	Group Id:	(e.g. In case	e of self help gro	oup)
	In other ca	se :		
	Name	Gender	SC/ST/OBC/	UID
			General	(Only sing

Note: In benefit details, the scheme name will automatically fetch the benefit type and focus area from the scheme details.

* For accessing land record information related to beneficiary, the parameters varies from one state to another.

2.12.2 Linkage with Land Record Database

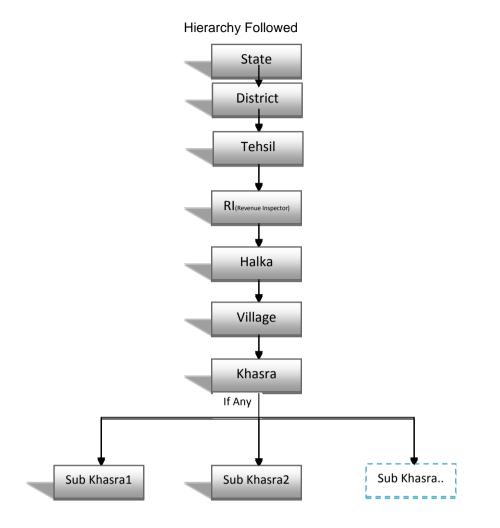
The database structure for land records and their codification is separate in each state

State: Madhya Pradesh

Linkage with Land Record Database

Hierarchy Followed

In order to capture the khasra details, land record database is using the hierarchy shown below.



2.12.2.1 Detail Information from each state.

The database structure for land records is separate in each state. The detail information is given below.

2.12.2.1.1 Karnataka

S. No	State Name	Revenue Record	Locatio n Hierarc hy	Personal Details	Land Details	Paramete rs Required to Pull Data From Land Records Database	Remarks
1.	Karnataka	Pahani(RTC)	State- District- Taluka- Hobli- Village- Land	Owner_n o, ,Owner, Owner_S ex, Owner_C	Pahani Details:- Surveyno, hissa_no, surnoc, , ext_acre,	District, Taluka, Hobli, Village,	Pahani(RTC) is a revenue record, as it contains details of land.

Code- Survey- Hissa- Surnoc	at, par_hus_ code, father, main_Ow ner_no	ext_gunta, Khata_no, land_rev, gov_piv, Land Details:- Field Name, patta_inam, soil_type, link_landcode, irrigation_sour ce,area_irrigat ed, cultivated_are a,uncultivated	No, surnoc	http://bhoomi .karnataka.g ov.in/
		_area Crop/Tree Details :- crop_jseason, crop_correct, no_tree, crop_name		

2.12.2.1.2 Madhya Pradesh

S. No	State Name	Revenu e Record	Location Hierarchy	Personal Details	Land Details	Parameters Required to Pull Data From Land Records Database	Remarks
2.	Madhya Pradesh (Katni)	Khasra/ Khatoni	State-District- Tehsil-RI- Halka- Village- Khasra-Sub Khasra	Owner First Name, Owner Last name, Father's Name, Address, Gender, Caste, Remarks, Active, Finger Data, Tax Details and Tenants	Khasra/Khat oni Details:- Khasra No., Khasra Area, Govt. or Prvt. Crop/Tree Details:- Crops Grown and their respective Season, Crop Amount, Bagicha, Tree Counts, and Tree Type Land Details:- Land Type, Holding Type, Soil Type, Sharing, Source of	Tehsil, RI, Halka, Village, Khasra No., (Khata No. for owner more detail)	http://www. mpbhuabhi lekh.nic.in/i ndex.htm

		Irrigation,	
		Kuan	
		Kabbza,	
		irrigated	
		Area,	
		Unirrigated	
		Area, Water	
		Resources,	

2.12.2.1.3 Assam

S. No	State Name	Revenue Record	Location Hierarchy	Personal Details	Land Details	Parameters Required to Pull Data From Land Records Database	Remarks
3.	Assam	Khatian	State- District-Sub District, Circle, mouza, Lot No, Village, Locality,	F_Name_ 1st, F_Name_ mid, F_name_I ast, M_Name, S_Name, Tenant_ID, Tenant_ID, Tenant_R evenue,	Khatian Details:- Khatian_No, Land_Revenu e, Dagno,cron_n o, Status, Patta_no, Patta_no, Patta_Type Crop Details:- Crop_Season, Crop_Sl_no Land Details:- Land_Owned _Around, Land_Owned _Around, Land_Owned _Other, ,cert_Code, Land_Class_ Code, Source_of_W ater, Govt_Land, Govt_Land_ty pe	State, District, Sub District, Circle, mouza, Lot_No, Village, Locality, Patta_no, Khatian_No, (F_Name_1st, F_Name_mid, F_name_last, M_Name, S_Name, Tenant_ID, Sub_Tenant_I D) for more specific information	

2.12.2.1.4 Kerala

S. No	State Name	Revenue Record	Location Hierarchy	Personal Details	Land Details	Parameter s Required to Pull Data From Land Records Database	Remarks
4.	Kerala	Thandapp er Extract (ROR)	State- District- Village- Resurvey Sub- District- Resurvey No. / Subdivision No.	Serial No. (tslno), Name & Surname of Land Owner(Tname, tsname), Address (addr1, addr2, addr3),Tha ndapper No. (Unique id for land owner) Status	Survey Details :- resvno,resbd no,govpriv, status ,pvno, slno Land Details :- Land type, Extent of land (Hect., ares, Sqm), Land Tax, landuse	State code, District code, Village code, Resurvey Sub-District code, ReSurvey No., Subdivision No.	

2.12.2.1.5 Himachal Pradesh

S. N0	State Name	Revenue Record	Location Hierarchy	Personal Details	Land Details	Paramete rs Required to Pull Data From Land Records Database	Remarks
5.	Himachal Pradesh	Jamabandi and Shajra Nasb	State- District- Tehsil- Village- Jamaband i Year-	Within Village/ Patti Jamabandi Year an owner is uniquely identified by Family Number and Code in Shajra Nasb which acts as index for Jamabandi	Each plot (Khasra Number) may have one or more land types. Jamabandi is organized Khewat (owner's account), Khatoni (cultivation/ possesstion account) and Khasra (Plot) wise. One	State, District, Tehsil, Village, Jamabandi Year Individual can be linked based on family number and code he/she has been allotted in	http://him achal.nic. in/himbh oomi/

		<u> </u>	
(dis_cd,	Khewat must	Shajra	
teh_cd,	have at least	Nasb	
loc_cd,	one Khatoni	(Genealogi	
pat_cd,	and similarly	cal tree)	
jyear,	one Khatoni		
fam_no,	must have at		
code	least one		
	khasra.		
	Land details		
	are codified		
	against each		
	Khasra. Land		
	types are maily		
	distributed into		
	three main		
	types namely;		
	Cultivable		
	which has an		
	mean of		
	irrigation,		
	Cultivable		
	category is for		
	land which is		
	not cultivable		
	(like building,		
	irrigation		
	source itself,		
	roads,		
	pastures,		
	barren land etc.		

2.12.2.1.6 Maharashtra

S. No	State Name	Revenue Record	Location Hierarchy	Personal Details	Land Details	Parameters Required to Pull Data From Land Records Database	Remarks
6.	Maharashtra	Khata	State- District- Tehsil- Village- Survey - Gut along with Sub Division	Fname, mname, Iname, Topan_Na me, Khata_No	Crop Detials:- Crop_Class, Crop_Code, CropName, CCODE, Pure_Crop_Code, Pure crop Under Irrigation	State, District, Tehsil,Village , Survey Number, Gut along with Sub Division,	
					Khata Details :- Khata_Type_Code, Khata_No, Land Attributes:- Pin, Total_area, Cultivable area, Unculticated area, Net_cultivable_Are a, (Potkharaba)_Area, Jirayat_Area_H, Bagayat_Area_H, Bagayat_Area_H, Local Field Name, Under Non Irrigated Area, Constitutional , Area under Irrigation, Source of Irrigation Tenure Details:- Tenure_Code, Tenure_Sub_code General Details:- Year_Cultivation, Season, Size of Holding, Soil Types.	Fname, mname,Inam e, Topan_Name , Khata_No.	

2.12.2.1.7 Jharkhand

No input

2.12.2.2 Approach to establish the linking of beneficiary database to the Land Record database.

The database structure for land records and their codification is separate in each state. Only the Himachal Pradesh State follows the MDDS.

While capturing the beneficiary details, whether the beneficiary registers himself or the official (Sub-District/district) will enter the following details such as,

- Beneficiary details,
- Land Record primary key Information (the location hierarchy and the plot ID such as khata no/survey no/khasra no. etc specific as per each state) will have to be entered.
- For this, all the master tables related to location hierarchy with respect to each state are required, as the table structure is not standardized across states. These tables will be used in application for capturing the information as mentioned in the tables above with respect to each state.
- The process mentioned above will form the Primary Key to pass the parameter to web services. The detailed information such as the land details, crop details, tenure detail, general details etc with respect to each state will be pulled from each state land records database.
- For this, web service will have to be developed by each state to fetch data for the parameters listed above in the tables, to facilitate interoperability.

2.12.2.3 State wise list of master table (location hierarchy) of Land Record database

• States will have to provide the list of master tables alongwith its structure and data.

2.12.2.4 State wise list of web services for pulling the Land Record Information.

• Web services have to be developed by the states to share the related data, as mentioned above.

2.12.3 Apply for Benefit under different Schemes

Parameters					
Scheme detail Scheme Name Sub Scheme Name (To be Modified)	S				
Beneficiary type			rea/ commur	nity/Family	
		(from schem	e)		
In case of Beneficiary Id individual and group/family System)		If Beneficiary ID is available it will show personal details. In case it is not available, beneficiary ID search feature will be used. In case the beneficiary is new , the system will allocate beneficiary id (*The user must be registered)			
In case of Area		No Beneficia Details will b		uired and Land Re	ecord
Benefit		Benefit type *System will fetch these details from the scheme details captured at the scheme creation level.	can be entered	Component/ Activity/ Project *System will fetch	Date on which the benefit was received
Арріу		Benefit type *System will fetch these details from the scheme details captured at the scheme	can be entered	Component/ Activity/ Project *System will fetch	Date

Parameters	
	creation level.
	An application no will be generated for each application in which beneficiaries applies for benefit.

Application Status through SMS

Beneficiary can get the application status for which one has applied for getting benefit

Beneficiary will send to message for getting application status in the following format

CSMS < Apllication No.>

This message will be send to the SMS gateway defined at the time of implementation

System will generate the status in following format and will disseminate to beneficiary through SMS

CSMS < Application No.> < Status>

This message will be send by the SMS gateway defined at the time of implementation

Benefits availed by Beneficiary

Parameters					
Scheme de Scheme Name Sub Scheme Name (To be Modified) Beneficiary type	etails	Individual/ a		nity/Family	
In case of individual and group/family	Beneficiary Id (Generated by system)	details. In ca feature will b	ase it is not a be used. beneficiary is eficiary id	railable it will sh available, beneficia s new , the syster stered)	ary ID search
In case of Area		No Beneficiary ID is required and Land Record Details will be captured.			
Benefit		Benefit type *System	Benefit details *Benefit	Component/ Activity/ Project	Date on which the benefit

Parameters				
	will fetch these details from the scheme details captured at the scheme creation level.	can be entered	*System will fetch	was received
Entry for which benefit is availed				
	Benefit type *System will fetch these details from the scheme details captured at the scheme creation level.	can be entered	Component/ Activity/ Project *System will fetch	Date

For more Details Refer Annexure-V

2.13 Beneficiary Identification to avoid duplicate benefit

Beneficiary search can be used.

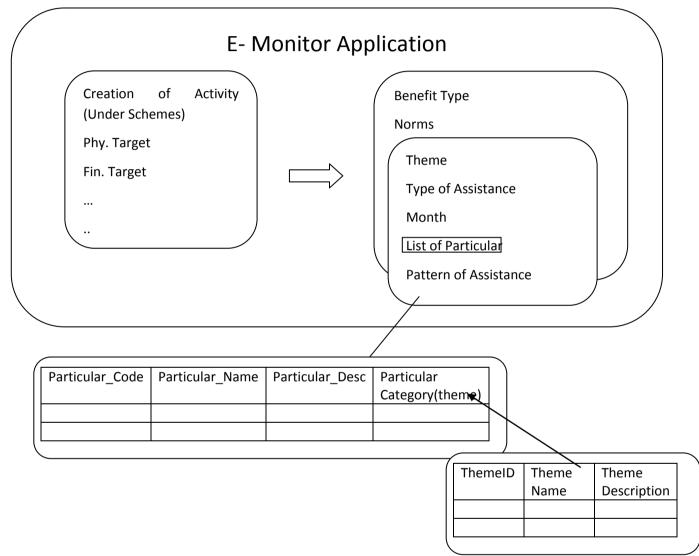
2.14 Workflow to approve/ reject beneficiary application

2.14.1 Input Subsidy

• The Actor makes 100% payments, and collects the implement after duly inspected by Eg. Deptt. on its make and specification details.

- Actor submits the Bills (Payments details) and receipt of Implements received in DAO to claim the amount. The DAO verifies the papers and releases the amount to Actor's account.
- The feedback on functioning of Implements is collected from Actor and if any complain is there, that has to be resolved by Vendor.

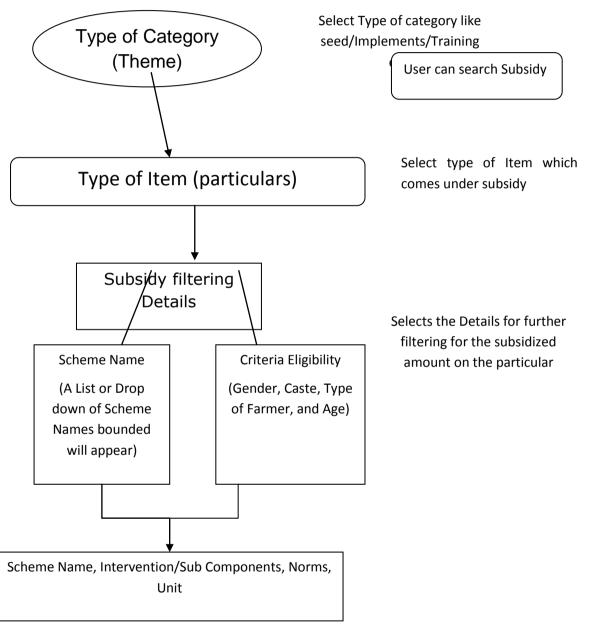
2.14.1.1 To Be- For Input Subsidy module on the base of subsidized items (State Level Official)



At the time of creation of Activity under the schemes to avail the subsidy on any particular following are the steps:-

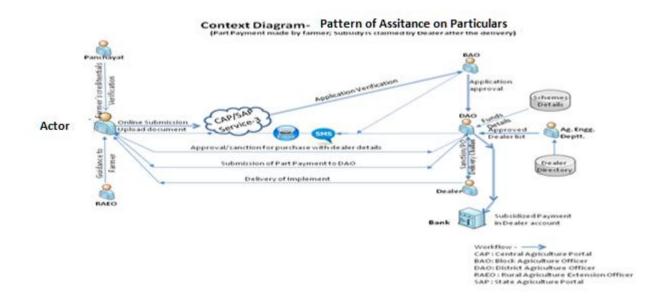
- Select the Benefit Type like Material Benefits, Loan, Subsidy, Training, others.
- Fills the Norms Details like Theme Type of Assistance, Month, List of Particular, Pattern of Assistance
- Enter the Eligibility Criteria for the subsidy.





There are two ways in which Actor can apply and get approval for the Pattern of Assistance those two ways are described as follows:-

1. When the Part Payment is Done and Pattern of Assistance is claimed by Vendors

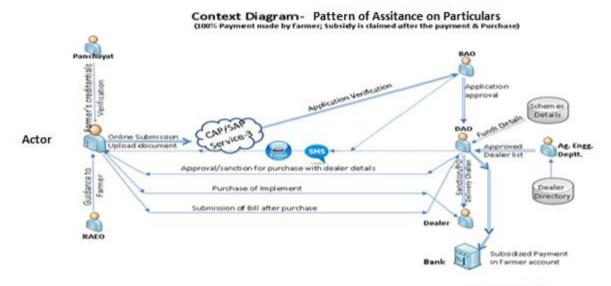


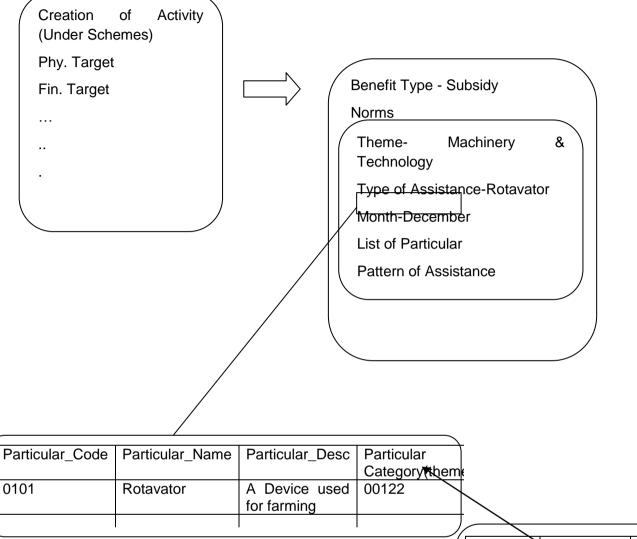
- The BAO receives alert message. After Verification, the application is forwarded to DAO. The Actor gets SMS/alerts on acceptance/rejection/suggestions for modification with the reason or escalation to the next level forwarding.
- The DAO receives the alert message. He will examine the application and the availability of funds under the schemes.
- The District Agriculture Engineering office shall provide the details of the particulars
- DAO allocates funds for subsidy from the scheme. The sanction of approval DAO with the list of the dealer where he needs to approach for purchase.
- The Actor gets SMS/alerts on acceptance/rejection/suggestions for modification with the reason.
- After acceptance & processing of Application is completed, subsidy seeking party is asked to the deposit the subsidized amount to DAO office. He submits the amount.
- PO & Alerts (SMS/Mail) shall be issued to vendor to deliver the particulars to that party.
- Inspection is done by Eg. Deptt. On its make and specification details.
- Vendor submits the proof of delivery at DAO to claim the subsidized amount. The DAO verifies the papers and releases the amount to vendor's account.
- The feedback on functioning of particulars is collected from the subsidy seeking party and if any complain is there, that has to be resolved by Vendor.

2. When 100% payment is made and subsidy is made after the payment & Purchase

- The BAO receives alert message. After Verification, the application is forwarded to DAO. The Actor gets SMS/alerts on acceptance/rejection/suggestions for modification with the reason or escalation to the next level forwarding.
- The DAO receives the alert message. He will examine the application and the availability of funds under the schemes.

- The District Agriculture Engineering office shall provide the details of particulars to District Agriculture office.
- DAO allocates funds for subsidy from the scheme. The sanction of approval DAO with the list of the dealer where he needs to approach for purchase.
- The subsidy seeking party gets SMS/alerts on acceptance/rejection/suggestions for modification with the reason.
- After acceptance & processing of Application, the subsidy seeking party is issued (sanctioned) a letter to procure the implements from the authorized dealers (List provided by the DAO).
- PO & Alerts (SMS/Mail) shall be issued to vendor to deliver the implement to Actor.





2.14.2 Case Study on the Subsidy on Farm Machinery

ThemeID	Theme	Theme
	Name	Descriptior
0121	Irrigation	
0122	Machinery	
	&	
	Technology	

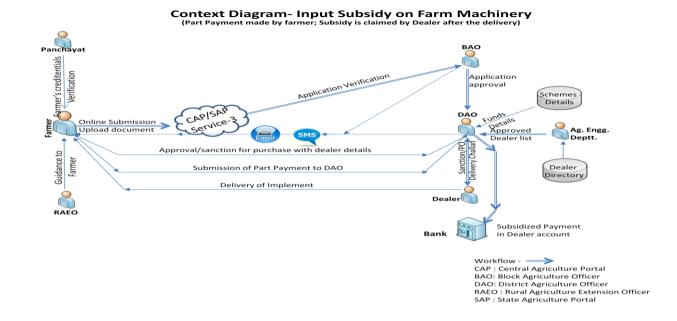
2.14.2.1 Disbursement of Input Subsidy

Case 1: Subsidy is given to Actor for purchase and amount claimed by Vendor

- Guidance and Verification Process: The Actor shall get the details of his credentials (Land holding, Caste and gender details) and the selection of suitable schemes under the guidance of Sub-District Agriculture Extension Officer as per the eligibility criteria to avail the subsidy to purchase an Implement, and get a letter of verification from Panchayat. The guidance on scheme component details shall be available on portal also (Service-8).
- Apply for Subsidy:
 - The Actor will view the schemes and input subsidy details and apply through CAP/SAP along with the scanned copy of necessary documents.
 - The Application will be forwarded to the BAO. The Actor receives SMS/alerts on application submission.

• Application Processing:

- The BAO receives alert message. After Verification, the application is forwarded to DAO. The Actor gets SMS/alerts on acceptance/rejection/suggestions for modification with the reason or escalation to the next level forwarding.
- The DAO receives the alert message. He will examine the application and the availability of funds under the schemes.
- The District Agriculture Engineering office shall provide the details of farm machineries, its prices and dealers detail to District Agriculture office.
- DAO allocates funds for subsidy from the scheme. The sanction of approval DAO with the list of the dealer where he needs to approach for purchase.
- The Actor gets SMS/alerts on acceptance/rejection/suggestions for modification with the reason.
- After acceptance & processing of Application is completed, Actor is asked to the deposit the subsidized amount to DAO office. He submits the amount.
- PO & Alerts (SMS/Mail) shall be issued to vendor to deliver the implement to Actor.
- The Actor collects the implement after duly inspected by Eg. Deptt. On its make and specification details.
- Vendor submits the proof of delivery at DAO to claim the subsidized amount. The DAO verifies the papers and releases the amount to Dealer's account.
- The feedback on functioning of Implements is collected from Actor and if any complain is there, that has to be resolved by Vendor.



Case 2:- Subsidy is claimed by Actor after purchase of Farm Machinery.

Guidance and Verification Process: The Actor shall get the details of his credentials (Land holding, Caste and gender details) and the selection of suitable schemes under the guidance of Sub-District Agriculture Extension Officer as per the eligibility criteria to avail the subsidy to purchase an Implement, and get a letter of verification from Panchayat. The guidance on scheme component details shall be available on portal also (Service-8).

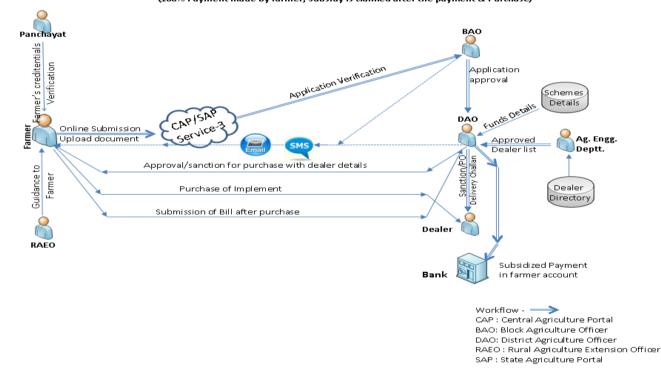
• Apply for Subsidy:

- The Actor will view the schemes and input subsidy details and apply through CAP/SAP along with the scanned copy of necessary documents.
- The Application will be forwarded to the BAO. The Actor receives SMS/alerts on application submission.

• Application Processing:

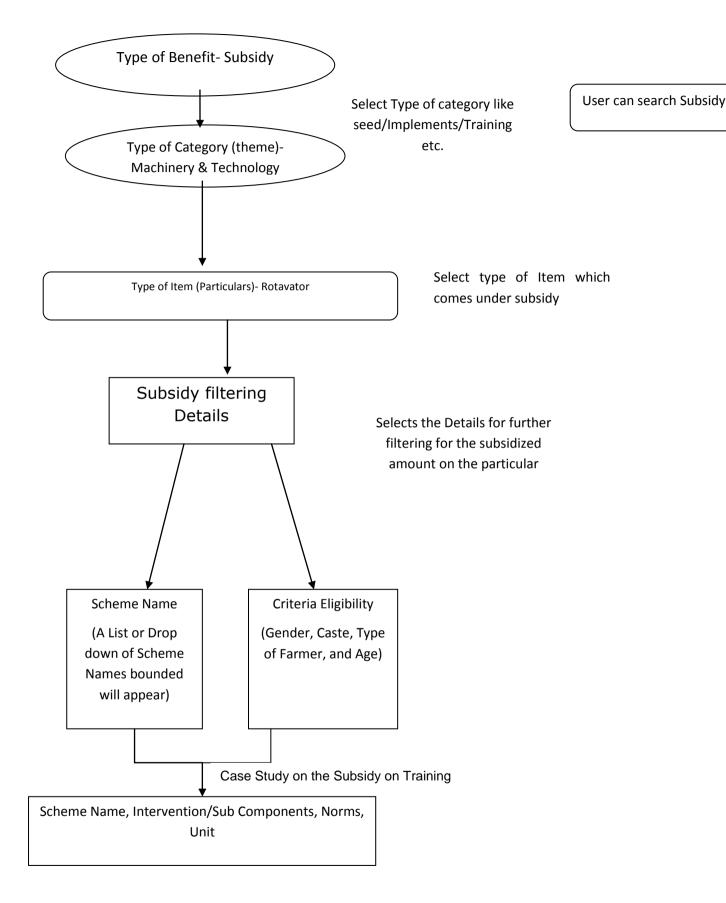
- The BAO receives alert message. After Verification, the application is forwarded to DAO. The Actor gets SMS/alerts on acceptance/rejection/suggestions for modification with the reason or escalation to the next level forwarding.
- The DAO receives the alert message. He will examine the application and the availability of funds under the schemes.
- The District Agriculture Engineering office shall provide the details of farm machineries, its prices and dealers detail to District Agriculture office.
- DAO allocates funds for subsidy from the scheme. The sanction of approval DAO with the list of the dealer where he needs to approach for purchase.
- The Actor gets SMS/alerts on acceptance/rejection/suggestions for modification with the reason.

- After acceptance & processing of Application, the Actor is issued (sanctioned) a letter to procure the implements from the authorized dealers (List provided by the DAO).
- PO & Alerts (SMS/Mail) shall be issued to vendor to deliver the implement to Actor.
- The Actor makes 100% payments, and collects the implement after duly inspected by Eg. Deptt. on its make and specification details.
- Actor submits the Bills (Payments details) and receipt of Implements received in DAO to claim the amount. The DAO verifies the papers and releases the amount to Actor's account.
- The feedback on functioning of Implements is collected from Actor and if any complain is there, that has to be resolved by Vendor.

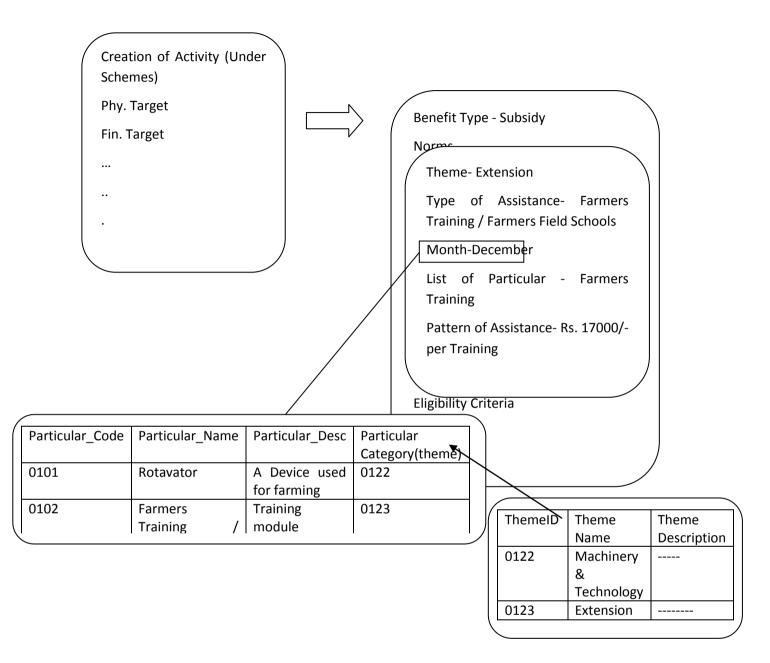


Context Diagram- Input Subsidy on Farm Machinery (100% Payment made by farmer; Subsidy is claimed after the payment & Purchase)

2.14.2.2 To Be- For Searching module on the base of subsidized items







2.14.3.1 Disbursement of Benefits

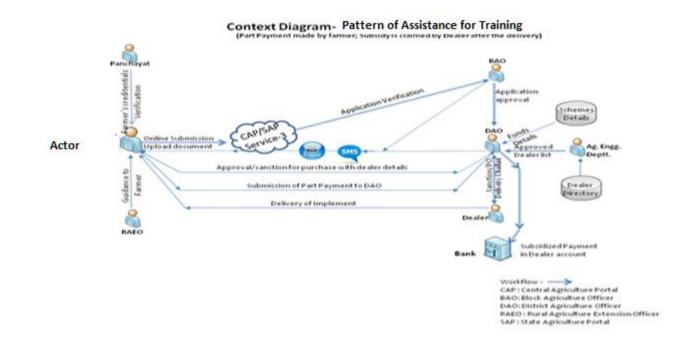
Case 1: Pattern of Assistance for the Particular

- **Guidance and Verification Process:** The actor shall get the details of his credentials (Land holding, Caste and gender details) and the selection of suitable schemes under the guidance of Sub-District Agriculture Extension Officer as per the eligibility criteria to avail the Pattern of Assistance to training of Actors, and get a letter of verification from Panchayat. The guidance on scheme component details shall be available on portal also (Service-8).
- Apply for Pattern of Assistance:

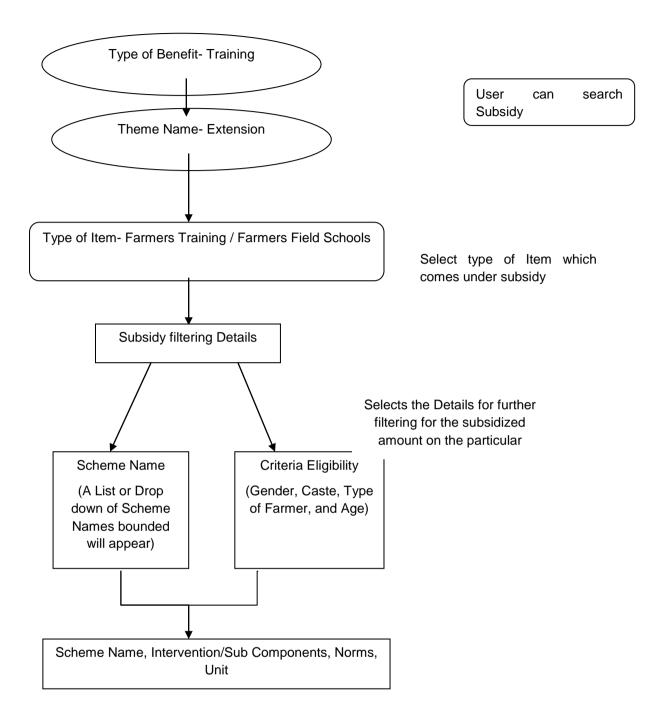
- The actor will view the schemes and Pattern of Assistance details and apply through CAP/SAP along with the scanned copy of necessary documents.
- The Application will be forwarded to the BAO. The actor receives SMS/alerts on application submission.

• Application Processing:

- The BAO receives alert message. After Verification, the application is forwarded to DAO. The Actor gets SMS/alerts on acceptance/rejection/suggestions for modification with the reason or escalation to the next level forwarding.
- The DAO receives the alert message. He will examine the application and the availability of funds under the schemes.
- The District Agriculture Engineering office shall provide the details of Farmer Training, its prices and dealers detail to District Agriculture office.
- DAO allocates funds for subsidy from the scheme. The sanction of approval DAO with the list of the dealer where he needs to approach for purchase.
- The Actor gets SMS/alerts on acceptance/rejection/suggestions for modification with the reason.
- After acceptance & processing of Application is completed, Actor is asked to the deposit the subsidized amount to DAO office. He submits the amount.
- PO & Alerts (SMS/Mail) shall be issued to vendor to deliver the implement to Actor.
- The Actor collects the implement after duly inspected by Eg. Deptt. On its make and specification details.
- Vendor submits the proof of delivery at DAO to claim the subsidized amount.
 The DAO verifies the papers and releases the amount to Dealer's account.
- The feedback on functioning of Implements is collected from Actor and if any complain is there, that has to be resolved by Vendor.



2.14.3.2 To be- For Searching module on the base of Training



2.15 Integration with CPSMS

2.15.1 Introduction

Central Plan Scheme Monitoring System (CPSMS) is a web enabled application, developed by the office of the CGA to serve as a common platform for monitoring of the Central Sector and Centrally Sponsored Schemes

2.15.2 About CPSMS

There are over a 1045 Centrally Sponsored and Central Sector Schemes being implemented through the different ministries of the Government of India. Given the diversity in the

implementation hierarchy, the number of implementing units and the geographical reach of these schemes it has been a challenge to have meaningful information on these schemes. Thus the need for a central monitoring, evaluation and accounting system for the Plan Schemes has been widely acknowledged. This not only effects the monitoring of the Plan Schemes but also has implications for financial management in the public sector.

The Economic Survey (2007-08) emphasized the need of output and outcome monitoring and creating knowledge-based expertise for effective financial monitoring of the Plan Schemes. Subsequently the Finance Minister in his Budget Speech (2008-09) announced the setting of the Central Plan Schemes Monitoring System towards establishment of a comprehensive Decision Support System and Management Information System. The intended outcome is was to generate and monitor scheme-wise and State-wise releases for the Central Plan and Centrally Sponsored Schemes.

A web enabled application (CPSMS) was developed by the office of the CGA to serve as a common platform for monitoring of the Central Sector and Centrally Sponsored Schemes. The Sanction ID Generation (SID) Module was accordingly launched on 1st April 2008 and was hosted on the e-Lekha platform. All sanctions issued by the Central Ministries under the Plan Schemes are now identified with a unique Sanction ID that enables the tracking of releases as per their accounting and budget heads across the different implementing agencies.

2.15.3 Features of CPSMS

Note: The analysis is based on the discussions held with CPSMS team and the study was carried out on the CPSMS database structure for possible integration with the e-Monitor application.

- It establish a common platform for monitoring of disbursements under the Central Plan Schemes of the Government of India with the objective of instituting a meaningful information system for the stakeholders and improving the payment system for the intended beneficiaries.
- All Central Ministry is using this system for fund releasing to various agencies for Plan scheme only. It covers the creation of sanction/ advice, bill generation, fund transfer through bank.
- The organizations which are responsible for executing schemes and receiving fund are considered as agencies.
- More than 6, 00,000 agencies are now registered on CPSMS and benefiting from it.
- Agency Management- This includes new agency registration, approval, editing, blacklisting, agency-scheme mapping, and agency-bank account mapping features.
- User Registration and Login- This includes new user registration, approval, editing, enabling (locking), disabling (unlocking) etc.
- In CPSMS the last agency / vendor are considered as beneficiaries
- It covers only plan schemes.
- It caters to fund flow only. It does not cover the physical or physical v/s financial monitoring.
- It track fund transfer from higher level agency to lower level agency.
- Tracking of fund till last level agency for SPV root only.
- It is integrated with Bank. Payment is done through Bank. Online fund is transfer in bank account of agencies.

- Integration with state treasury (Maharashtra only) for tracking of the scheme fund flow for the last level agency.
- Data on the following parameters will be available from e-lekha :
 - PrAO (controller),
 - o PAO
 - o DDO
 - o Grants
 - o Object heads
 - o Categories
 - PrAO grant mapping
 - o Bank/ branch master data
- Location hierarchy follow as of ministry rural development department
 - o State
 - o District
 - Sub-District
 - o Panchayat
 - o Village

2.15.4 Technology used in CPSMS

The Technology stack used for development in CPSMS is

- ASP.NET 3.5
- .Net Framework 3.5
- Microsoft Visual Studio Team System 2008
- Microsoft Enterprise Library 4.1
- Microsoft Sync Framework 2.0
- SQL Server 2008
- Windows Server 2008

2.15.5 Analysis

- Following information of CPSMS can be used in E- Monitor
 - Scheme Information
 - Function head information
 - Agencies registered in CPSMS
 - o Fund released by central government
 - Fund released to Agencies(SPV & Treasury root)
 - Other associated Information which is required by above feature.
- The Scheme/Component/Activity/Project hierarchy is not maintained in CPSMS yet, as per the requirement of Ministry of Agriculture for monitoring of physical and financial progress.
- Fund Sanctioning and Releases are made through CPSMS by the PD(s) (Program Divisions) of Ministries of Agriculture.
- In CPSMS last level agency receiving funds is considered as beneficiary (vendor/agency) but in E-Monitor the beneficiary can be a citizen, group, area, receiving the benefit from scheme.
- Tracking of fund till last agency for SPV root only. It does not track the funds which are routed through treasuries.

- CPSMS Integration with Treasuries is going on.
- CPSMS does not monitor physical progress.
- CPSMS does not monitor the physical and financial progress (activity/ project wise) as required by ministry.

Strategies for integration of E-Monitor to CPSMS

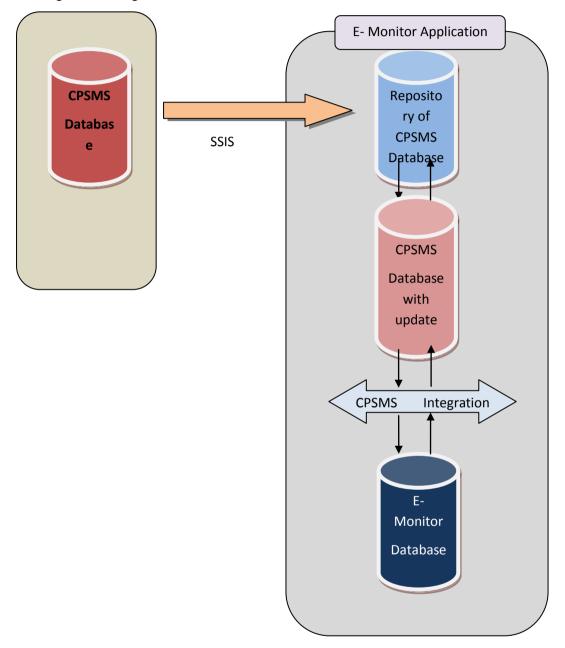


Figure: CPSMS Integration with e-Monitor Application

CPSMS Integration Module is designed to periodically upload CPSMS data into E-Monitor Application.

The technical specifications of the module can be summarized as follow:-

- CPSMS Database is under the control of CPSMS, It will be hosted on their server. The database connection and authentication for accessing CPSMS Database would be provided by the CPSMS team. A separate repository for the schemes of Ministry of Agriculture will be created as CPSMS database.
- 2. Repository of CPSMS Database is under the control of E-Monitor, It will be hosted on server for E-Minitor
- 3. The data is uploaded from the CPSMS Database to Repository of CPSMS Database. The transfer of data will take place through SSIS packages. This SSIS packages will be also under the control of E-Monitor Team.
- 4. This SSIS packages be scheduled to run once in 24 hours on the time which would be decided.
- 5. CPSMS team will put complete data on their server (delete all records and insert all records), without any status field i.e new, updated or deleted. So E-Monitor team will have to identify the status (new/ updated/ deleted) of record at their end.
- 6. The data will be imported from the Repository of CPSMS Database to the existing data in the CPSMS Database (with updates status field) by using Merge statement. Final record (new/updated) will be uploaded in Database with flag (CPSMS Database with updates status field) "update status" as 0.
- 7. CPSMS Integration module will upload the data in E-Monitor database. This module will take all records from "CPSMS Database with updates status field" having "update status" equal to 0. After importing it will change "update status" to 1.

2.15.6 CPSMS Dataset

Separate repository created by the CPSMS for schemes of Ministry of Agriculture, will have the following tables:

- 1. tblAgency
- 2. tblAgencyBankSchemeMapping
- 3. tblAgencySchemeLocation
- 4. tblAgencyType
- 5. tblBank
- 6. tblBankBranch
- 7. tblSub-District
- 8. tblCategory
- 9. tblController
- 10. tblDDO
- 11. tblDetailDemandGrant
- 12. tblDistrict
- 13. tblFinancialYear
- 14. tblFunctionHead
- 15. tblFundReleased
- 16. tblFundsDeaductionDetails

- 17. tblFundsInterBankTransfer
- 18. tblFundsPaymentDetails
- 19. tblFundsReceived
- 20. tblFundsSchemeComponentDetails
- 21. tblFundsSettlementDetails
- 22. tblFundsTransactionDetails
- 23. tblFundsVendorReceivingAgencyDetails
- 24. tblGrant
- 25. tblGrantControllerMapping
- 26. tblObjectHead
- 27. tblPanchayat
- 28. tbIPAO
- 29. tblScheme
- 30. tblSchemeComponentCodeFormats
- 31. tblSchemeComponents
- 32. tblSchemeGBE
- 33. tblSchemeGroup
- 34. tblSchemeHierarchy
- 35. tblSchemeHierarchyLevels
- 36. tblSchemeSector
- 37. tblSchemeType
- 38. tblState
- 39. tblStatus
- 40. tblVendorBeneficiary
- 41. tblVendorBeneficiaryType
- 42. tblVillage

Tables are imported serially on the basis of their dependency on other entity in a way such that the dependent entity is always traversed after the entity on which it is dependent. After importing the CPSMS data will be used in E-Monitor directly/approval as required.

Note: - The Fund can transfer to the state treasury as well as directly to the Implementing Agency like Aatma etc.

For more Details Refer Annexure-II

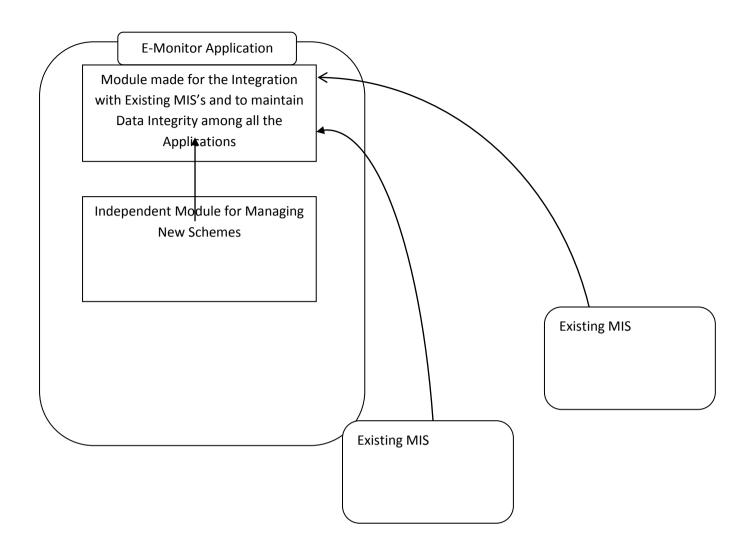
2.16 Integration with other MIS's (Horizontal Drill Down)

Datasets are giving in standard framework for E- Monitor Application.

In case any MIS want to integrate with this system, these identified datasets will be required.

The motto behind this scenario will to pull data set into E-Monitor Application through web services which will give the facility of Analytical views across (Horizontal Drill Down) for all schemes.

If someone want more detail (vertical drill down) about scheme, which is already exist, Single Sign On with the existing MIS is to be established



Integration with other MIS – Required Parameters for the Activity Base Approach

SI.	Parameters
No.	
1.	State
2.	Activity Id
3.	Name of Scheme
4.	Total No. of Activities
5.	Activities Completed
6.	Number of Activities
7.	Fund Released
8.	% Expenditure Fund Released
9.	Total Funds Available including state share
10.	Fund Release in current year
11.	Month
12.	Remarks

SI.	Parameters	
No.		
1.	Year	
2.	Project ID	
3.	Name of Scheme	
Physica	Physical Progress	
4.	No. of Project Sanctioned	
5.	No. of Projects in progress	
6.	No. of Projects taken up	
7.	No. of Projects Completed	
8.	% Projects/ Completed/ Taken up	
Financi	Financial Progress	
9.	Fund Released	
10.	Amount for Activity taken up Expenditure	
11.	% Expenditure/ Fund Released	
12.	Remarks	

Integration with other MIS – Required Parameters for the Project Base Approach

2.17 Assumptions

- The term "Scheme" and "Programme" have same definition. If there is difference please inform us.
- MDDS- Demographic Ver. 1.1 (Person Identification and Land Region Codification) will be use for location hierarchy (State, District, Sub District, Village, and Town).
- Discrete reporting will take place at each level .i.e. Report will be created at every level by the lower level agency which will be submitted to the higher level agency.
- Values of Physical & Financial target and Physical & Financial achievement will be entered without specifying the sharing.
- Values in AAP will also be entered without specifying sharing.
- In AAP the new activities can also be specified for the lower level.
- Linkage with land record data base
- At various places the fund details will be fetched from CPSMS for Plan Schemes.
- Financial year will begin from 1st march of every year.
- Conceptualization about system
- Single Application for all
- Users who will use the system

The Concept of Higher Level Agency (HLA) and Lower Level Agency (LLA) in the system

2.18 User in the System

The users of the E-Monitor system have been categorized into the following categories:

- Administrator
- Monitoring Users
- Data Entry Users

Administrator

Administrator will be responsible for administration of the application at various levels. E.g. Creation of users, managing access control and user management. Following are the list of administrators at various levels:-

- Overall Administrator
- Ministry wise Administrator
- State wise Administrator
- District wise Administrator
- Block(Sub- District) wise Administrator

Monitor

Monitor users can view all reports available at their level for monitoring purpose.

Following is the list of monitors at various levels:-

- Overall Monitor
- Ministry wise Monitor
- State wise Monitor
- District wise Monitor
- Block (Sub- District)wise Monitor

Except these there are some other types of users for monitoring of schemes

- User can be associated to schemes only
- User can be associated to department

Data Entry

•

Data entry users are responsible for feeding the relevant data into the system at various levels. These users will participate in workflow. These are actually the login of agencies that will work for schemes.

Following is the list of Data entry users at various levels:

- Overall Data entry users
- Ministry wise Data entry users
 - Divisions for data entry
 - State wise Data entry users
 - Divisions/Department for data entry
- District wise Data entry users
- Block (Sub- District) wise Data entry users

3 Overall Description

3.1 **Product Perspective**

The main objective of the service is to have a more effective management of schemes of DAC through a single web enabled interface .To achieve the objectives, the aim is to

facilitate all information related to monitoring parameters of the various schemes (Schemes with Existing MIS, Non MIS and New Schemes) implemented at Central/ State / District level / Sub-District Level under DAC to the E-Monitor Application.

The system will provide a web enabled interface for monitoring physical and financial progress across all the schemes implemented by DAC. It will facilitate an effective monitoring system and will reduce the time required for data consolidation and reporting at various levels.

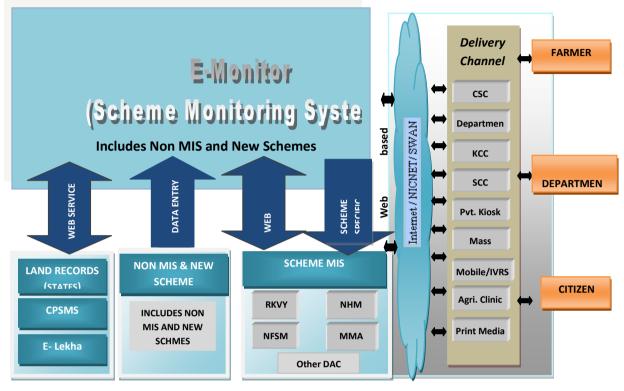
Product features:

- Scheme information
- Schemes Creation & its Monitoring (Physical and Financial)
- Preparation, submission and its approval of Annual Action Plan/Project Proposal/ Annual Requirements
- Automation of Issue and submission of Utilization Certificate
- Fund Utilisation
- Beneficiary Identification and linkage with Land Record, UID, MGNREGA database etc.
- Apply for Benefit & Workflow for its approval
- Searchable information through customizable queries
- Monitoring Mechanism and Listing of Reports of Monitoring teams for each scheme
- Evaluation- Calendar of Activities and Listing of Evaluation reports of each scheme
- Restructuring of schemes
- Convergence of schemes
- Integration with CPSMS and E- Lekha
- Integration with existing MIS for various schemes
- Grievance Management
- Alerts

System Architecture

The following figure explains the system level interaction of E-Monitor system with:

- Existing MIS
- Non MIS
- New schemes
- Land Records database
- CPSMS
- E-Lekha



System Architecture

List Of Delivary channels:

- Common Service Centres (CSCs)
- Agricultural Clinics/Business Centres
- Departmental Offices
- IVRS(Interactive Voice Recording System)
- KCC
- SCC
- Mobile Phone
- Online (Web based service)
- Radio / Media
- Private kiosks
- Mass media(TV, Radio, News Papers)
- Print Media (Pamphlets, Gazettes Notifications etc.)
- Government Offices
- Krishi Vigyan Kendra
- State Agricultural Universities
- Extension workers
- Advertisement
- Email alerts
- KVK, KSK
- ATMA
- Agriculture Colleges
- ICAR Research Stations
- ICAR colleges
- ICAR Zonal Research Stations

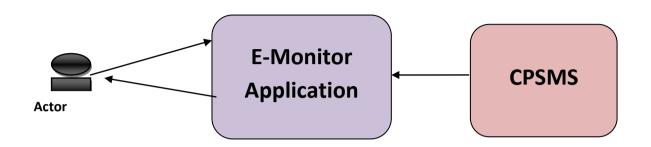
Service components –Classification and Categorisation:

P	
Schemes and programmes information	G2G, G2F
Annual action plan	G2G
Fund Release	G2G
Physical Progress	G2G
Financial Progress	G2G
Fund Utilization	G2G
Utilization Certificate	G2G
Calendar of activities	G2G
Listing of Evaluation reports	G2G
Grievance Management	G2G, G2F
Subsidy Request	G2F

Beneficiary Information System	G2G

3.1.1 System Interfaces

3.1.1.1 Integration with CPSMS



This system is integrated to Central Plan Scheme Monitoring System (CPSMS) for Plan Scheme (Central Government) only. The approach for taking data and the dataset (list of table) has been described in Standard Framework.

After taking data from CPSMS following approach will be used for further use in the system.

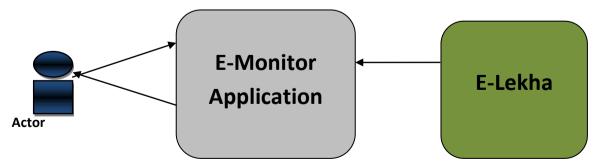
- Some data will update the records in E-Monitor and keep reference
- Keep link only
- Complete import in E-Monitor as it is

S. No	Table Name	Approach	Remark
•	tblAgency		
•	tblAgencyBankSchemeMapping		
•	tblAgencySchemeLocation		
•	tblAgencyType		
•	tblBank		
•	tblBankBranch		
•	tblBlock		
•	tblCategory		
•	tblController		
•	tbIDDO		
•	tblDetailDemandGrant		
•	tblDistrict		
٠	tblFinancialYear		
٠	tblFunctionHead		
•	tblFundReleased		

S. No	Table Name	Approach	Remark
٠	tblFundsDeaductionDetails		
•	tblFundsInterBankTransfer		
•	tblFundsPaymentDetails		
•	tblFundsReceived		
•	tblFundsSchemeComponentDetails		
•	tblFundsSettlementDetails		
•	tblFundsTransactionDetails		
•	tblFundsVendorReceivingAgencyDetails		
•	tblGrant		
•	tblGrantControllerMapping		
•	tblObjectHead		
•	tblPanchayat		
•	tbIPAO		
•	tblScheme		
•	tblSchemeComponentCodeFormats		
•	tblSchemeComponents		
•	tblSchemeGBE		
•	tblSchemeGroup		
•	tblSchemeHierarchy		
•	tblSchemeHierarchyLevels		
•	tblSchemeSector		
•	tblSchemeType		
٠	tblState		
٠	tblStatus		
٠	tblVendorBeneficiary		
٠	tblVendorBeneficiaryType		
•	tblVillage		

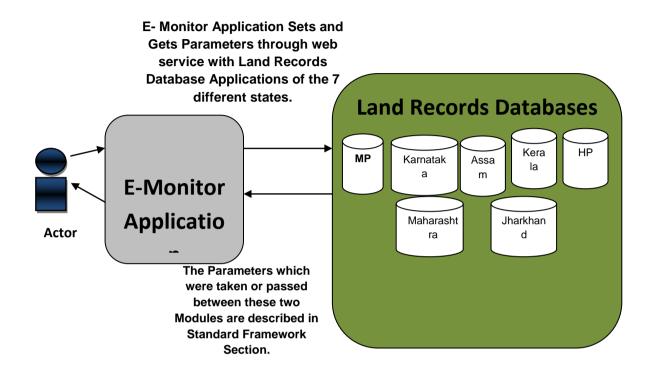
3.1.1.2 Integration with E-Lekha

This system is also integrated to E-Lekha for Non Plan Budget data for Central Government. The approach for taking data and the dataset (list of table) has been described in Standard Framework.



3.1.1.3 Integration with Land Records Databases

This system is also integrated to Land Records Databases of various states for Identification of beneficiaries to avoid getting duplicate benefit. The approach for integration with land records databases of seven different states has been described in Standard Framework.



State wise List of Master Database

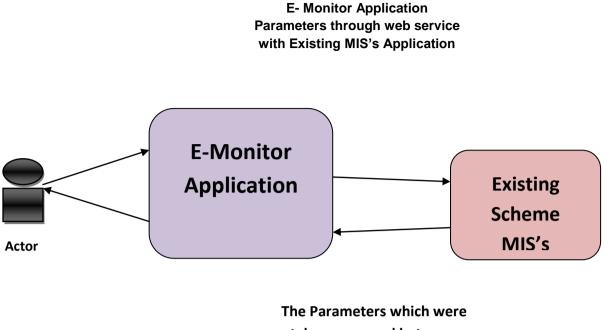
S.No.	Table Name	Primary Key	Remark

State wise List of Web services

S. No.	Web Service Name	Remark

3.1.1.4 Existing Scheme MIS's

This system can be integrated to already running MIS. The approach for integration with existing MIS has been described in Standard Framework.



taken or passed between these two Modules are described in Standard

S. No	Existing MIS Name	Remark

3.1.2 User Interfaces

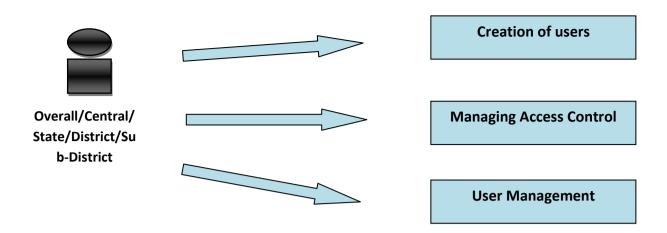
The users will be provided interface for entering data and viewing reports. GUI (Graphic User Interface) will be provided to users for interaction with application, where screens will be designed with menu tabs/buttons for different kind of user access control in the system.

The users of the E-Monitor system have been categorized into the following categories:

- Administrator
- Monitoring Users
- Data Entry Users

3.1.2.1 Administrator

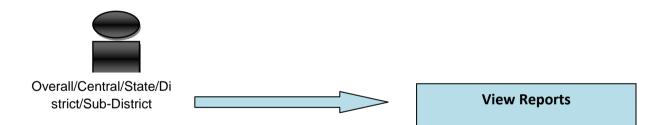
Administrator will be responsible for administration of the application at various levels. E.g. Creation of users, managing access control and user management. Following are the list of administrators at various levels:-



- Overall Administrator
- Ministry wise Administrator
- State wise Administrator
- District wise Administrator
- Sub-District wise Administrator

3.1.2.2 Monitor

Monitor users can view all reports available at their level for monitoring purpose.



Following is the list of monitors at various levels:-

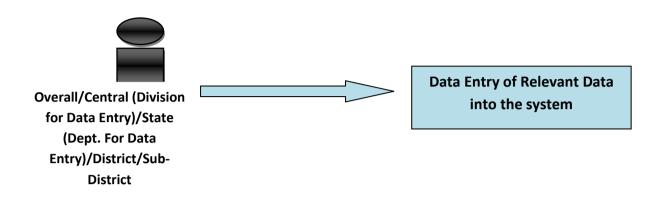
- Overall Monitor
- Ministry wise Monitor
- State wise Monitor
- District wise Monitor
- Sub-District wise Monitor

Except these there are some other types of users for monitoring of schemes

- User can be associated to schemes only
- User can be associated to department

3.1.2.3 Data Entry

Data entry users are responsible for feeding the relevant data into the system at various levels. These users will participate in workflow. These are actually the login of agencies that will work for schemes.



Following is the list of Data entry users at various levels:

- Overall Data entry users
- Ministry wise Data entry users
 - Divisions for data entry
- State wise Data entry users
 - Divisions/Department for data entry
- District wise Data entry users
- Sub-District wise Data entry users

E – Monitor System facilities

The E – Monitor System facilities can be broadly classified into the following types:

- Reporting system
- Communication and Alerts
- Transaction and events
- Information Records

Reporting System:

It includes the various reports that will generate at various levels for monitoring purpose.

List of Reports:

- Location wise scheme details report
- Budget Estimate and Actual Expenditure Report
- Financial transaction report
- Physical and Financial Progress Monitoring and Target review report
- List of evaluation report
- Beneficiary report

Communication and Alerts

The system will also generate on alerts on submissions, missed deadlines, updates, status updates and received messages.

List of Alerts:

- Alert on pending Annual action plan, Delivered Annual action plan, Annual action plan pending approval
- Alert on request for annual action plan, missing deadline, approval/disapproval/modification of annual action plan Annual action plan submission by the district
- Notification when a revised estimate request is made
- Notification when a revised estimate request is made and an alert on its approval/disapproval
- Alert on creation of scheme, fund allocation, component creation, etc
- Alert on target creation(physical/financial)
- Alert on pending UC, Delivered UC, UC pending approval
- Alert on financial and physical progress submission, Delay in financial and physical progress or delay in reporting as per frequency of monitoring
- Grievance received
- Alert on unattended Grievance cases after a specified time duration
- Subsidy request received
- Alert on unattended Subsidy request cases after a specified time duration
- Alert on fund overlapping or non-utilized fund
- Alert on beneficiary availing similar benefits in earlier scheme
- Alert on pending UC, Delivered UC, UC pending approval

Transaction and events

The system also facilitates various transactions

List of Transactions:

- Physical and Financial achievements
- List of evaluation and Calendar of activities
- Beneficiary details

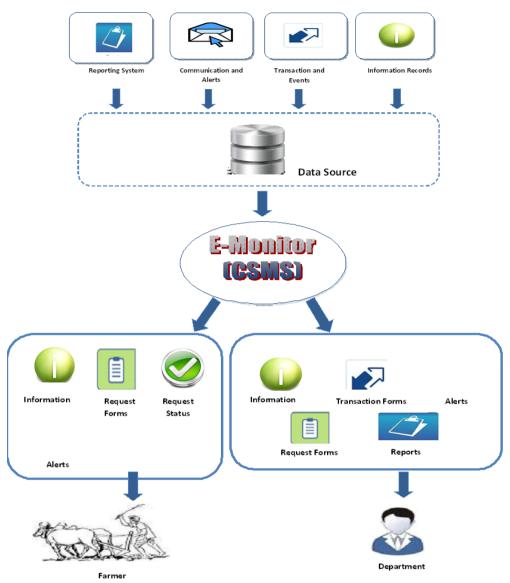
Information Records:

The system will also serve as source for scheme related information to various users.

It Includes:

- Scheme Guidelines
- Eligibility criteria
- List of available schemes for farmers
- And other scheme related details

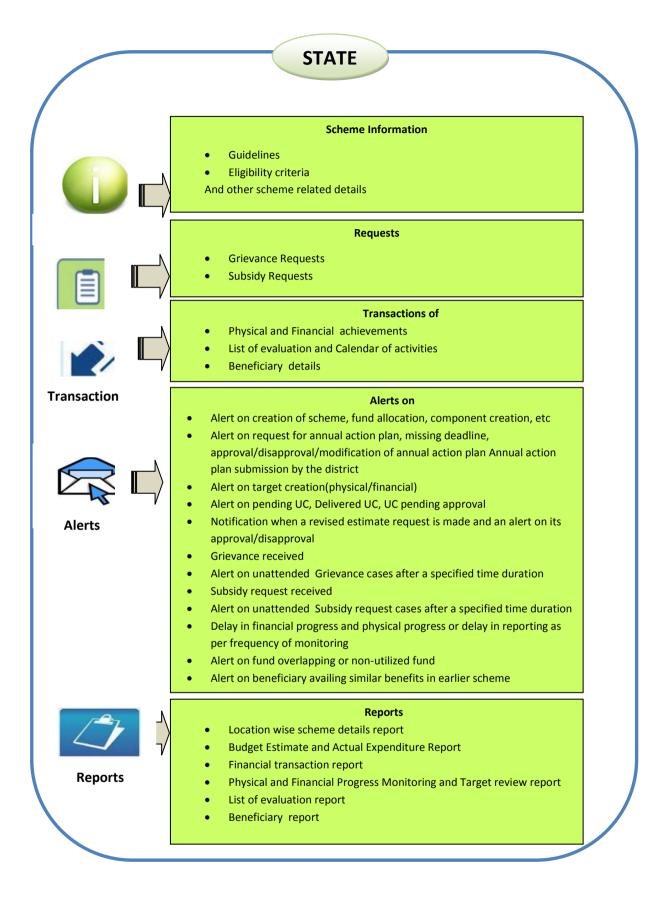
The following figure shows the various system facilities and their availability among the various users



The figure gives the detailed description of the each component available at the centre

 Guidelines Eligibility criteria And other scheme related details Requests Grievance Requests Subsidy Requests Subsidy Requests Subsidy Requests List of evaluation and Calendar of activities Beneficiary details Alert on pending Annual action plan, Delivered Annual action plan, Annual action plan pending approval Alert on pending UC, Delivered UC, UC pending approval Alert on financial and physical progress submission , Delay in financial and physical progress or delay in reporting as per frequency of monitoring Grievance received Alert on unattended Grievance cases after a specified time duration Subsidy request received Alert on unattended Subsidy request cases after a specified time duration Subsidy request received Alert on unattended Subsidy request cases after a specified time duration Subsidy request received Alert on unattended Subsidy request cases after a specified time duration Subsidy request received Alert on unattended Subsidy request cases after a specified time duration Subsidy request received Budget Estimate and Actual Expenditure Report Financial transaction report Physical and Financial Progress Monitoring and Target review report List of evaluation report 		Scheme Information
And other scheme related details Requests Image: Subsidy Request Request Subsidy Request Report Image: Subsidy Request Received Alert on unattended Grievance cases after a specified time duration Image: Subsidy Request Received Alert on unattended Subsidy Request Report Image: Subsidy Request Received Alert on unattended Subsidy Request Report Image: Subsidy Request Received Locatio		Guidelines
Image: Construct of the expectation of		Eligibility criteria
 Grievance Requests Subsidy Requests Subsidy Requests Subsidy Requests 		And other scheme related details
 Subsidy Requests Fransactions of Physical and Financial achievements List of evaluation and Calendar of activities Beneficiary details Isaction Alerts on Alert on pending Annual action plan, Delivered Annual action plan, Annual action plan pending approval Notification when a revised estimate request is made Alert on pending UC, Delivered UC, UC pending approval Alert on financial and physical progress submission , Delay in financial and physical progress or delay in reporting as per frequency of monitoring Grievance received Alert on unattended Grievance cases after a specified time duration Subsidy request received Alert on unattended Subsidy request cases after a specified time duration Subsidy request received Alert on unattended Subsidy request cases after a specified time duration Subsidy Estimate and Actual Expenditure Report Budget Estimate and Actual Expenditure Report Financial transaction report Physical and Financial Progress Monitoring and Target review report 		Requests
Impose Impose Impose Impose <td< td=""><td></td><td>Grievance Requests</td></td<>		Grievance Requests
 Physical and Financial achievements Physical and Financial achievements List of evaluation and Calendar of activities Beneficiary details Issaction Alert on pending Annual action plan, Delivered Annual action plan, Annual action plan pending approval Notification when a revised estimate request is made Alert on pending UC, Delivered UC, UC pending approval Alert on financial and physical progress submission , Delay in financial and physical progress or delay in reporting as per frequency of monitoring Grievance received Alert on unattended Grievance cases after a specified time duration Subsidy request received Alert on unattended Subsidy request cases after a specified time duration Subsidy request cases after a specified time duration Budget Estimate and Actual Expenditure Report Financial transaction report Physical and Financial Progress Monitoring and Target review report 		Subsidy Requests
 List of evaluation and Calendar of activities Beneficiary details Alerts on Alert on pending Annual action plan, Delivered Annual action plan, Annual action plan pending approval Notification when a revised estimate request is made Alert on pending UC, Delivered UC, UC pending approval Alert on pinancial and physical progress submission , Delay in financial and physical progress or delay in reporting as per frequency of monitoring Grievance received Alert on unattended Grievance cases after a specified time duration Subsidy request received Alert on unattended Subsidy request cases after a specified time duration 	uest	Transactions of
 Beneficiary details Beneficiary details Alerts on Alert on pending Annual action plan, Delivered Annual action plan, Annual action plan pending approval Notification when a revised estimate request is made Alert on pending UC, Delivered UC, UC pending approval Alert on financial and physical progress submission , Delay in financial and physical progress or delay in reporting as per frequency of monitoring Grievance received Alert on unattended Grievance cases after a specified time duration Subsidy request received Alert on unattended Subsidy request cases after a specified time duration Reports Location wise scheme details report Budget Estimate and Actual Expenditure Report Financial transaction report Physical and Financial Progress Monitoring and Target review report 		
Alerts on • Alert on pending Annual action plan, Delivered Annual action plan, Annual action plan pending approval • Notification when a revised estimate request is made • Alert on pending UC, Delivered UC, UC pending approval • Alert on financial and physical progress submission , Delay in financial and physical progress or delay in reporting as per frequency of monitoring • Grievance received • Alert on unattended Grievance cases after a specified time duration • Subsidy request received • Alert on unattended Subsidy request cases after a specified time duration • Location wise scheme details report • Budget Estimate and Actual Expenditure Report • Financial transaction report • Physical and Financial Progress Monitoring and Target review report		
 Alert on pending Annual action plan, Delivered Annual action plan, Annual action plan pending approval Notification when a revised estimate request is made Alert on pending UC, Delivered UC, UC pending approval Alert on financial and physical progress submission, Delay in financial and physical progress or delay in reporting as per frequency of monitoring Grievance received Alert on unattended Grievance cases after a specified time duration Subsidy request received Alert on unattended Subsidy request cases after a specified time duration 		Beneficiary details
Annual action plan pending approval Notification when a revised estimate request is made Alert on pending UC, Delivered UC, UC pending approval Alert on financial and physical progress submission , Delay in financial and physical progress or delay in reporting as per frequency of monitoring Grievance received Alert on unattended Grievance cases after a specified time duration Subsidy request received Alert on unattended Subsidy request cases after a specified time duration Alert on unattended Subsidy request cases after a specified time duration Alert on unattended Subsidy request cases after a specified time duration Alert on unattended Subsidy request cases after a specified time duration Alert on unattended Subsidy request cases after a specified time duration Alert on unattended Subsidy request cases after a specified time duration Alert on unattended Subsidy request cases after a specified time duration Alert on unattended Subsidy request cases after a specified time duration Alert on unattended Subsidy request cases after a specified time duration Alert on unattended Subsidy request cases after a specified time duration Alert on unattended Subsidy request cases after a specified time duration Alert on unattended Subsidy request cases after a specified time duration Alert on unattended Subsidy request cases after a specified time duration Alert on unattended Subsidy request cases after a specified time duration Alert on unattended Subsidy request cases after a specified time duration Alert on unattended Subsidy request cases after a specified time duration Alert on unattended Subsidy request cases after a specified time Alert on unattended Subsidy request cases after a specified time duration Alert on unattended Subsidy request cases after a specified time duration Alert on unattended Subsidy request cases after a specified time duration Alert on unattended Subsidy request cases after a specified time duration Alert on unattended Subsidy request cases after	saction	
 Notification when a revised estimate request is made Alert on pending UC, Delivered UC, UC pending approval Alert on financial and physical progress submission, Delay in financial and physical progress or delay in reporting as per frequency of monitoring Grievance received Alert on unattended Grievance cases after a specified time duration Subsidy request received Alert on unattended Subsidy request cases after a specified time duration Subsidy request received Alert on unattended Subsidy request cases after a specified time duration Subsidy request received Alert on unattended Subsidy request cases after a specified time duration Subsidy Estimate and Actual Expenditure Report Financial transaction report Physical and Financial Progress Monitoring and Target review report 		
 Alert on pending UC, Delivered UC, UC pending approval Alert on financial and physical progress submission, Delay in financial and physical progress or delay in reporting as per frequency of monitoring Grievance received Alert on unattended Grievance cases after a specified time duration Subsidy request received Alert on unattended Subsidy request cases after a specified time duration Subsidy request received Alert on unattended Subsidy request cases after a specified time duration Subsidy request received Alert on unattended Subsidy request cases after a specified time duration Subsidy Estimate and Actual Expenditure Report Financial transaction report Physical and Financial Progress Monitoring and Target review report 		
 and physical progress or delay in reporting as per frequency of monitoring Grievance received Alert on unattended Grievance cases after a specified time duration Subsidy request received Alert on unattended Subsidy request cases after a specified time duration duration Subsidy request received Alert on unattended Subsidy request cases after a specified time duration Subsidy request received Alert on unattended Subsidy request cases after a specified time duration Subsidy request received Alert on unattended Subsidy request cases after a specified time duration Subsidy Estimate and Actual Expenditure Report Financial transaction report Physical and Financial Progress Monitoring and Target review report 		
Alerts Alerts Alerts Alert on unattended Grievance cases after a specified time duration Subsidy request received Alert on unattended Subsidy request cases after a specified time duration Reports Location wise scheme details report Budget Estimate and Actual Expenditure Report Financial transaction report Physical and Financial Progress Monitoring and Target review report		• Alert on financial and physical progress submission , Delay in financial
 Alerts Grievance received Alert on unattended Grievance cases after a specified time duration Subsidy request received Alert on unattended Subsidy request cases after a specified time duration Alert on unattended Subsidy request cases after a specified time duration Location wise scheme details report Budget Estimate and Actual Expenditure Report Financial transaction report Physical and Financial Progress Monitoring and Target review report 		and physical progress or delay in reporting as per frequency of
 Alert on unattended Grievance cases after a specified time duration Subsidy request received Alert on unattended Subsidy request cases after a specified time duration Reports Location wise scheme details report Budget Estimate and Actual Expenditure Report Financial transaction report Physical and Financial Progress Monitoring and Target review report 		monitoring
 Subsidy request received Alert on unattended Subsidy request cases after a specified time duration Reports Location wise scheme details report Budget Estimate and Actual Expenditure Report Financial transaction report Physical and Financial Progress Monitoring and Target review report 	Alerts	
 Alert on unattended Subsidy request cases after a specified time duration Reports Location wise scheme details report Budget Estimate and Actual Expenditure Report Financial transaction report Physical and Financial Progress Monitoring and Target review report 		
duration Reports Location wise scheme details report Budget Estimate and Actual Expenditure Report Financial transaction report Physical and Financial Progress Monitoring and Target review report		
 Location wise scheme details report Budget Estimate and Actual Expenditure Report Financial transaction report Physical and Financial Progress Monitoring and Target review report 		
 Location wise scheme details report Budget Estimate and Actual Expenditure Report Financial transaction report Physical and Financial Progress Monitoring and Target review report 		Poporte
 Budget Estimate and Actual Expenditure Report Financial transaction report Physical and Financial Progress Monitoring and Target review report 		
 Financial transaction report Physical and Financial Progress Monitoring and Target review report 		
report		
report	еро	Physical and Financial Progress Monitoring and Target review
List of evaluation report		
		List of evaluation report

The figure gives the detailed description of the each component available at the state



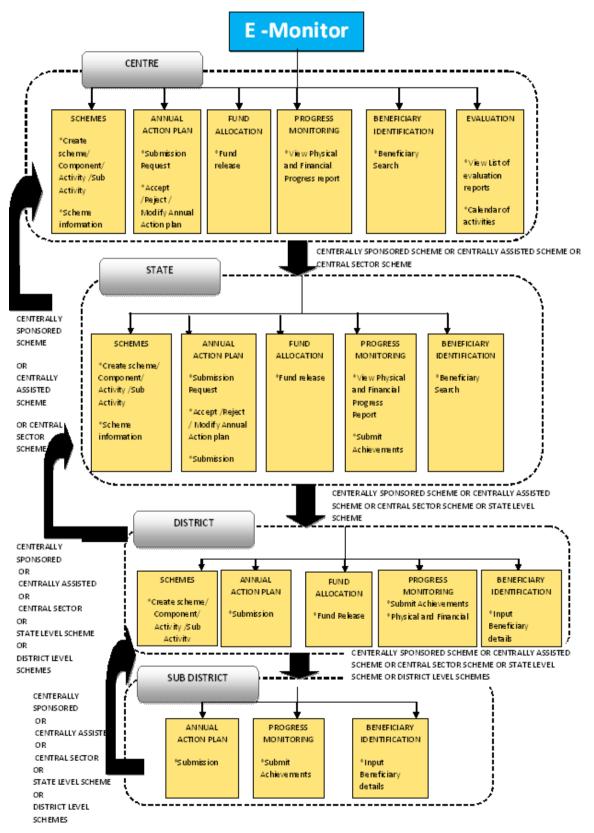
Scheme Information			
	Guidelines		
	Eligibility criteria		
	And other scheme related details		
	Requests		
	Grievance Requests Subsidy Requests		
est	Transactions of		
	 Physical and Financial achievements (If it has some Implementation agency under it 		
▶ ■	List of evaluation and Calendar of activities		
	Beneficiary details		
ction Forms	Alerts on		
	Alert on creation of scheme, fund allocation, component creation, etc		
	Alert on request for annual action plan, missing deadline,		
N	approval/disapproval/modification of annual action plan Annual action plan		
	submission by the district		
	Alert on target creation(physical/financial)		
45	Alert on pending UC		
erts	 Notification on revised estimate request approval/disapproval Grievance received 		
	 Alert on unattended Grievance cases after a specified time duration 		
	 Subsidy request received 		
	 Alert on unattended Subsidy request cases after a specified time duration 		
	 Delay in financial progress and physical progress or delay in reporting as per 		
	frequency of monitoring		
	Alert on fund overlapping or non-utilized fund		
	Alert on beneficiary availing similar benefits in earlier scheme		
∽,\	Reports		
	Location wise scheme details report		
V	Budget Estimate and Actual Expenditure Report		
ports	Financial transaction report		
	Physical and Financial Progress Monitoring and Target review report		
	List of evaluation report		
	Donoficiany report		

The figure gives the detailed description of the each component available to the farmer

FARMER		
	 Scheme Information Search scheme by keyword, scheme, Location , Theme , Target beneficiary and Focus area. Guidelines Eligibility criteria 	
Request	Requests • Registration • Send Grievance • Send Subsidy Requests • Request for information (Through SMS also)	
	Request Status • View Grievance Request status • View Subsidy Requests status • View information Requests status	
Alerts	Alerts on (Through SMS also) Grievance Status(Assigned / In progress /Answered) Subsidy request Status (In progress /Accepted/ Rejected) Requested information 	

Flow of Information

The following figure explains the overall flow of Information between the various levels, feature wise distribution of components and their usage at Central/ State / District level under DAC.



Key Stake Holders involved:

Following are the identified primary stakeholders of the schemes at different levels:

- Ministry of Agriculture
 - Department of Agriculture & Cooperation (DAC)
 - o Department of Animal Husbandry, Dairying and Fisheries (DAHD&F)
- Ministry of Rural Development
 - o Department of Land Resources
- Ministry of Finance
- State Agriculture / Livestock/ Fisheries / Planning Department, Implementing Agencies (Agriculture, Horticulture, Marketing, Livestock, Dairy, Fisheries, State Agriculture University etc)
- District Agriculture / Livestock/ Fisheries Department/ Implementing Agencies (ATMA, KVK etc.)
- Common Public
- Other Government Organisation
- Panchayati Raj Institution (Zila Parishad, Panchayat Samiti, Gram Panchayat etc.)

Mobile Governance

Information technology integrated with mobile technology can play a key role in facilitating quick communication and transfer of information. A mobile phone (GSM/CDMA) can enable the farmers and government and non government sectors to get the correct status information about the services within no-time through technologies such as SMS. In doing so, it facilitates quick and easy flow of information. The data can then be made available centrally which can be accessed either through the Internet or through an SMS service.

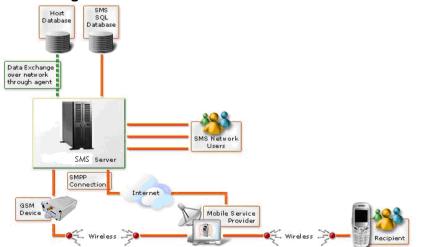


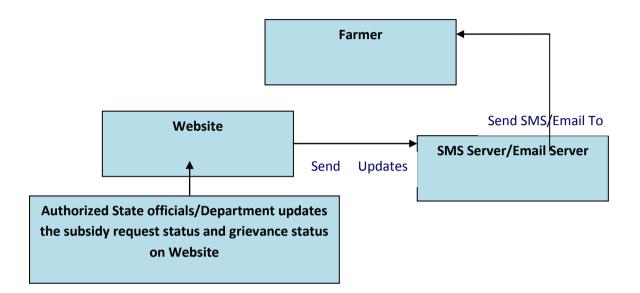
Figure 10: Mobile Governance Solution Illustration

Pull/Push

1. Push Status

- The farmer can fetch information on the available schemes / Benefits.
- 2. Pull
- Whenever the subsidy request application status is updated on the website the Information about updated status will be send to farmer through SMS.

Grievance status information is send through SMS to concerned farmer



3.1.3 Hardware Interfaces

The system has no hardware interface requirements.

3.1.4 Software Interfaces

Software Interface Requirement has not been specified yet.

3.1.5 Communication Interfaces

This system will require interfacing with sms /email gateways.

3.1.6 Memory Constraints

The system must occupy RAM as prescribed by the Operating system.

3.1.7 Operations

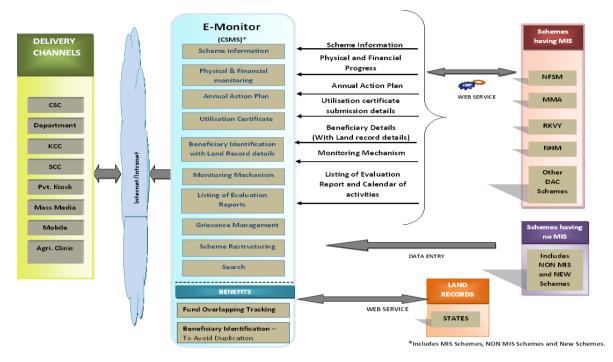
Timely backup is required.

3.2 **Product Functions**

3.2.1 The E – Monitor system- Functional Architecture

The diagram shows the various delivery channels through which the system can be accessed .It also describes the main Comonents of the system and the web service

mechanism for pulling the information related to monitoring parameters and the Linkage with the land records database.



3.2.2 Features of the System

The following table gives the summary of the major functions that the software will perform

Major Function	Sub- Major Function	•	Feature ID
Master Information		Through this option	
Management		master Information or	
		Data will be managed	
	State	Through this data	FEAT_01
		related to state can	
		be managed	
	District	Through this data	FEAT_02
		related to district can	
		be managed	
	Sub District	Through this data	FEAT_03
		related to Sub district	
		can be managed	
	Village	Through this data	FEAT_04
	-	related to village can	
		be managed	
	Town	Through this data	FEAT_05
		related to Town can	—

Major Function	Sub- Major Function	Description	Feature ID
		be managed	
	Type of Scheme	Through this data	FEAT_06
		related to Type of	
		Scheme can be managed	
	Plan/ Non Plan	Through this data	FEAT_07
		related to Plan/ Non	
		Plan can be	
		managed	
	Ministry (Central)	Through this data	FEAT_08
		related to Ministry	
		(Central) can be	
	Doportmont (Control)	managed Through this data	FEAT_09
	Department (Central)	Through this data related to Department	LAI_U3
		(Central)can be	
		managed	
	Division(Central)	Through this data	FEAT_10
		related to	
		Division(Central)can	
		be managed	
	Ministry (State)	Through this data	FEAT_11
	Winnistry (State)	related to Ministry	
		(State)can be	
		managed	
	Department (State)	Through this data	FEAT_12
		related to Department	
		(State)can be	
	Division(State)	managed Through this data	FEAT_13
	Division(State)	Through this data related to	FEAI_IS
		Division(State)can be	
		managed	
	Department (District)	Through this data	FEAT_14
		related to Department	
		(District)can be	
	Division(District)	managed Through this data	FEAT_15
		related to	
		Division(District)can	
		be managed	
	Sector	Through this data	FEAT_16
		related to Sector can	
	Sub Sastar	be managed	EEAT 47
	Sub Sector	Through this data related to Sub Sector	FEAT_17
		can be managed	
	Focus Area	Through this data	FEAT_18

Page 233 of 424

NIC

Major Function	Sub- Major Function	Description	Feature ID
		related to Focus Area can be managed	
	Financial Year	Through this data related to Financial Year can be managed	FEAT_19
	Sharing Type	Through this data related to Sharing Type can be managed	FEAT_20
	Agency (Implementing Agency)	Through this data related to Agency (Implementing Agency) can be managed & Some of the data will be taken from CPSMS	FEAT_21
	Agency (Implementing Agency) Type	Through this data related to Agency (Implementing Agency) Type can be managed	FEAT_22
	Special Type Association	Through this data related to Special Type Association can be managed	FEAT_23
	Beneficiary Type(Target Beneficiaries)	Through this data related to Beneficiary Type(Target Beneficiaries) can be managed	FEAT_24
	Benefit Types	Through this data related to Benefit Types can be managed	FEAT_25
	Current Status	Through this data related to Current Status can be managed	
	Unit	Through this data related to Unit can be managed	FEAT_26
	Particular	Through this data related to Particular can be managed	FEAT_27
	Function Head	Through this data related to Function Head can be	FEAT_28

Major Function	Sub- Major Function	Description	Feature ID
		managed	
	Object Head	Through this data	FEAT_29
		related to Object	/
		Head can be	
		managed	
	Category (Head)	Through this data	FEAT_30
		related to Category	,
		(Head)can be	
		managed	
	Grant	Through this data	FEAT_45
		related to Grant can	
		be managed	
	Controller	Through this data	FEAT_45
		related to Controller	· _ · · _ · ·
		can be managed	
	Sanction Type	Through this data	FEAT_97
		related to Sanction	· _···_•·
		Type can be	
		managed	
	Fund Received Type	Through this data	FEAT_31
		related to Fund	· _/ · · _ · ·
		Received Type can	
		be managed	
	Monitoring	Through this data	FEAT_32
	Frequency (Period)	related to Monitoring	
		Frequency (Period)	
		can be managed	
	Monitoring Type	Through this data	FEAT 98
	Morntoning Type	related to Monitoring	
		Type can be	
		managed	
	Organization	Through this data	FEAT 33
	Category	related to	,,
	(Monitoring)	Organization	
	(Category	
		(Monitoring)can be	
		managed	
	Level of Monitoring	Through this data	FEAT_40
		related to Level of	· _/··
		Monitoring can be	
		managed	
	Methodology	Through this data	FEAT 34
		related to	· _/··_• ·
		Methodology can be	
		managed	
	Awareness level	Through this data	FEAT_35
		related to Awareness	,,
		level can be	
		managed	
	Current Status	Through this data	FEAT_36
		related to Current	

Major Function	Sub- Major Function	Description	Feature ID
		managed	
	Evaluation Category	Through this data related to Evaluation Category can be managed	FEAT_37
	Evaluation Frequency (Period)	Through this data related to Evaluation Frequency (Period)can be managed	FEAT_38
	Evaluation Type	Through this data related to Evaluation Type can be managed	FEAT_39
	Organization Category (Evaluation)	Through this data related to Organization Category (Evaluation)can be managed	FEAT_33
	Level of Evaluation	Through this data related to Level of Evaluation can be managed	FEAT_40
	List of Fields in System	Through this data related to List of Fields in System can be managed	Done- FEAT_99
	Caste	Through this data related to Caste can be managed	FEAT_41
	Farmer Type	Through this data related to Farmer Type can be managed	FEAT_42
	Educational Qualification	Through this data related to Educational Qualification can be managed	FEAT_43
	Designation	All the Date related to designation will be managed here in this module	FEAT_44
Administration	Create User and its role		
	Manage Implementing Agency Manage CPSMS		FEAT_21
	Data CPSMS Integration Module		

Page 236 of 424

Major Function	Sub- Major Function	Description	Feature ID
	Integration with existing MIS		
Scheme Creation & Monitoring		Through this information related to Scheme Creation and Monitoring can be managed	
	Scheme Creation	This module will create the scheme. At the time of scheme creation Proposed Area of Coverage,	FEAT_46
		Agency, and Area of operation and Sharing Type can be defined etc.	
		Association with function head can also be done here	
	Sub Scheme Creation	Through this information related to Sub Scheme is managed	FEAT_47
Component/ Subcomponent Creation		Through this information related to Component/Sub Component is managed	FEAT_48 & FEAT_49
	Activity Creation	Through this information related to Activity is managed	FEAT_50
	Project Creation	Through this information related to Project is managed	FEAT_51
	Object Head Association	Information related to the object head association is managed	FEAT_65
	Association of Type of assistance with activity/ project and list of particulars	The information related to the association of type assistance with activity like project and the list of particulars	FEAT_52
	Set Target		FEAT_53
	Submit Achievement	Achievements will be submitted here in this	FEAT_54

Major Function	Sub- Major Function	Description	Feature ID
		module	
	Work Progress		FEAT_55
	Manage Benefits	managed here All the benefits will be managed in this module	FEAT_100
Type and Pattern of Assistance			
	Define Theme	Theme and all the details will be managed here	FEAT_62
	Associate with Scheme	Association with scheme will be done in this module	FEAT_63
	Assistance	Type of Assistance will be managed here	
	Define Pattern of assistance	Through this module the Pattern of assistance will be managed here	FEAT_64
	Association of Type of assistance with activity/ project and list of particulars	Through this module the Association of Type of assistance with activity/ project and list of particulars will be managed here	FEAT_63
Gathering Requirement before Monitoring Start		In this module the requirements which are required before monitoring starts are managed here	
	Request	In this module Annual Action Plan (AAP)/ Project Proposal (PP)/ Annual Requirement (AR) are requested from the actor	FEAT_82
	Submit	In this module Annual Action Plan (AAP)/ Project Proposal (PP)/ Annual Requirement (AR) are Submitted by the actor	FEAT_82
	Approval	In this module Annual Action Plan (AAP)/ Project Proposal (PP)/ Annual Requirement (AR) are Approved by the actor	FEAT_82

Major Function	Sub- Major	Description	Feature ID
Frue el	Function		
Fund	Manage Function Head, Object Head and it Budget Estimate(BE), Revised Estimate (RE) Amount	In this Module Function Heads, Object Heads & its Budget Estimate(BE), Revised Estimate(RE), Amount are managed And also data is imported from CPSMS for Plan Scheme E-Lekha for Non Plan	FEAT_65, FEAT_68 & FEAT_69
	FunctionHeadassociationwithschemes/subschemesFund Allocation	This will Manage the BE and RE amount of scheme for given financial year Fund Allocation will be managed in this	
	Fund Release	module Fund Release will be managed in this module	FEAT_70
	Fund Revalidation	Fund Revalidation will be managed in this module	FEAT_71
	Fund Surrender	Fund Surrender will be managed in this module	FEAT_72
	Fund Received	Fund Received will be managed in this module	FEAT_73
Utilization Certificate		Utilization certificates are managed like submission of the UC , Approvals and Status of the UC's are managed here	
	Submission	Submission of the UC will be done here	FEAT_74
	Approval	Approval will be given for the UC's in this module	FEAT_75
	Status	Status will be managed here in this module	FEAT_76
Scheme Restructuring			FEAT_77
Benefit		All the available Benefits for the candidates are managed here	

Major Function	Sub- Major Function	Description	Feature ID
	Benefit Search	In this module Benefits and their details are searched & it will also include the Land Record Information also	FEAT_78
	Beneficiary Registration	Registration for the Beneficiary will be done here in this module	FEAT_84
	Apply for benefit	Candidate can apply for the benefits in this module	FEAT_59
	Approval of Benefit through workflow	Benefits can be approved through this module	FEAT_60
-	Application Status through SMS	This module will generate SMS for the Application Status	FEAT_61
Beneficiary Identification		This Module is all about to manage Beneficiary details, Beneficiary search, Benefits Availed	
	Manage Beneficiary detail	Beneficiary details are managed in this module	FEAT_56
	Beneficiary Search	All the search related activities are handled in this module	FEAT_57
	Manage Benefit Availed	Benefits which are availed are managed here in this module	FEAT_99
Monitoring Mechanism and Listing of Reports		All the Monitoring Mechanism and Listing of Reports are managed in this module	
	Define proposed structure at scheme level by scheme creator	The Monitoring Mechanism of the schemes details like Type, Team Structure, Frequency, approach, ToR, etc at the centre/state level schemes will be defined in this module	FEAT_80
	Define Calendar of Activities for Monitoring at scheme level by scheme	Calendar of Activities for Monitoring at scheme level by scheme creator will	FEAT_81

Major Function	Sub- Major Function	Description	Feature ID
	creator	be managed here in this module	
	Monitoring detail carried out by agencies (Implementing Agencies) and its reports	All the Monitoring detail carried out by agencies (Implementing Agencies) and its reports are managed in this module	FEAT_79
	Calendar of Activities followed by Agency (Implementing Agencies) for Monitoring	Calendar of Activities followed by Agency (Implementing Agencies) for Monitoring will be managed here in this module	FEAT_82
Evaluation		All the Evaluation related activities are managed in this module	
	Define proposed evaluation structure at scheme level by scheme creator	proposed evaluation structure at scheme level by scheme creator will be managed in this module	FEAT_85
	Define Calendar of Activities for evaluation at scheme level by scheme creator	Calendar of Activities for evaluation at scheme level by scheme creator will be managed in this module	FEAT_86
	Evaluation detail carried out by agencies (Implementing Agencies) and its reports	Evaluation detail carried out by agencies (Implementing Agencies) and its reports are managed in this module	FEAT_87
	Calendar of Activities followed by Agency (Implementing Agencies) for Evaluation	Calendar of Activities followed by Agency (Implementing Agencies) for Evaluation are managed in this module	FEAT_88
Convergence		All the Convergence related activities are managed in this module	

Major Function	Sub- Major Function	Description	Feature ID
	Mark for Convergence	In this Module mark for convergence is managed	FEAT_89
	Program Area	In this Module Program Area is managed	FEAT_ 89
	Work/Activity for Program Area	In this Module Work/Activity for Program Area is managed	FEAT_89
	Work/Activity for Convergence	In this Module Work/Activity for Convergence is managed	FEAT_90
Search		Search like Scheme information, Beneficiary details and their export & print of result will be done in this module	
	Search for Scheme	Search for Scheme details will be managed here in this module	FEAT_91
	Search for Beneficiary	Search for any beneficiary will be managed here in this module	FEAT_57
	Export and Print of Result	Export & print out will be handled in this module	FEAT_92
Reports		All the reports are managed here	
	View, Generate, Export and Print Report	This module will generate , view export and Print Reports for further details Please refer report layout section	FEAT_93

Based on the function following features are described and its use case is defined in section "Functional Requirement" of Specific Requirement

	FEAT ID	Feature Description
Master table Management by	FEAT_01	This feature enables the actor to manage master table for State
Admin	FEAT_02	This feature enables the actor to manage master table for District

FEAT ID	Feature Description
FEAT_03	This feature enables the actor to manage master table for Sub district
FEAT_04	This feature enables the actor to manage master table for Village
FEAT_05	This feature enables the actor to manage master table for Town
FEAT_06	This feature enables the actor to manage master table for Type of Scheme
FEAT_07	This feature enables the actor to manage master table for Plan/Non Plan
FEAT_08	This feature enables the actor to manage master table for Ministry(Central)
FEAT_09	This feature enables the actor to manage master table for Department(Central)
FEAT_10	This feature enables the actor to manage master table for Division(Central)
FEAT_11	This feature enables the actor to manage master table for Ministry(State)
FEAT_12	This feature enables the actor to manage master table for Department(State)
FEAT_13	This feature enables the actor to manage master table for Division(State)
FEAT_14	This feature enables the actor to manage master table for Department(District)
FEAT_15	This feature enables the actor to manage master table for Division(District)
FEAT_16	This feature enables the actor to manage master table for Sector
FEAT_17	This feature enables the actor to manage master table for Sub Sector
FEAT_18	This feature enables the actor to manage master table for Focus Area
FEAT_19	This feature enables the actor to manage master table for Financial Year
FEAT_20	This feature enables the actor to manage master table for Sharing Type
FEAT_21	This feature enables the actor to create Implementation Agency
FEAT_22	This feature enables the actor to manage master table for Agency Type(Category is the same thing)

FEAT ID	Feature Description
FEAT_23	This feature enables the actor to manage master table for Special Type Association
FEAT_24	This feature enables the actor to manage master table for Beneficiary Type
FEAT_25	This feature enables the actor to manage master table for Benefit Types
FEAT_26	This feature enables the actor to manage master table for Unit of Measurement
FEAT_27	This feature enables the actor to manage master table for Particulars
FEAT_28	This feature enables the actor to manage master table for Function Heads
FEAT_29	This feature enables the actor to manage master table for Object Heads
FEAT_30	This feature enables the actor to manage master table for Category(Heads)
FEAT_31	This feature enables the actor to manage master table for Fund Received Type
FEAT_32	This feature enables the actor to manage master table for Monitoring Frequency(Period)
FEAT_33	This feature enables the actor to manage master table for Organisation Category(Monitoring/Evaluation)
FEAT_34	This feature enables the actor to manage master table for Methodology
FEAT_35	This feature enables the actor to manage master table for Awareness Level
FEAT_36	This feature enables the actor to manage master table for Current Status
FEAT_37	This feature enables the actor to manage master table for Evaluation Category
FEAT_38	This feature enables the actor to manage master table for Evaluation Frequency(Period)
FEAT_39	This feature enables the actor to manage master table for Evaluation Type
FEAT_40	This feature enables the actor to manage master table for Levels of Monitoring/Evaluation
FEAT_41	This feature enables the actor to manage master table for Caste
FEAT_42	This feature enables the actor to manage master table for Farmer Type

	FEAT ID	Feature Description
	FEAT_43	This feature enables the actor to manage master table for Educational Qualification
	FEAT_44	This feature enables the actor to manage master table for Designation
Access Level Control By Admin	FEAT_45	This feature enables the actor to define Access Level Control(Grant/Control)
	FEAT_46	This feature enables the actor to create Scheme
	FEAT_47	This feature enables the actor to create Sub scheme
	FEAT_48	This feature enables the actor to create component
Manage Schemes	FEAT_49	This feature enables the actor to create Sub component
Ŭ	FEAT_50	This feature enables the actor to create Activity
	FEAT_51	This feature enables the actor to create Project
	FEAT_52	This feature enables the actor to do Association of Type of Assistance with Activity/Project and list of Particulars
Target setting	FEAT_53	This feature enables the actor to define physical and financial targets of schemes
Submit Achievement	FEAT_54	This feature enables the actor Submit the Achievements
Work progress	FEAT_55	This feature enables the actor to manage work progress
Beneficiary	FEAT_56	This feature enables the actor to manage Beneficiary's details
Identification	FEAT_57	This feature enables the actor to perform Beneficiary Search
Available Benefits	FEAT_58	This feature enables the actor to Manage the available schemes and benefits
	FEAT_59	This feature enables the actor to make a Benefit request
Apply For	FEAT_60	This feature enables the actor to manage a Benefit request
Benefit	FEAT_61	This feature enables the actor to track the Benefit request status
Type and Pattern	FEAT_62	This feature enables the actor to Manage a Theme
Assistance	FEAT_63	This feature enables the actor to Manage Type of Assistance
	FEAT_64	This feature enables the actor to Manage Pattern of Assistance
Fund Heads and their Associations	FEAT_65	This feature enables the actor to Manage Function Head, Object Head
	FEAT_66	This feature enables the actor to do Association Function Head with Schemes/ Sub Schemes
Fund Allocation	FEAT_67	This feature enables the actor to allocate funds against object heads
Budget Estimation	FEAT_68	This feature enables the actor to define Budget Estimates for

	FEAT ID	Feature Description
		schemes(BE)
Revised Estimation	FEAT_69	This feature enables the actor to define Revised Estimates for schemes(RE)
Fund Release	FEAT_70	This feature enables the actor to Manage the Fund Release
Fund Revalidation	FEAT_71	This feature enables the actor to Manage the fund Revalidation
Fund Surrender	FEAT_72	This feature enables the actor to manage the Fund Surrender
Fund Received	Feat_73	This feature enables the actor to manage the Fund Received
Utilization Certificate	FEAT_74	This feature enables the actor to Submit Utilisation Certificate
	FEAT_75	This feature enables the actor to Approval Utilisation Certificate
	FEAT_76	This feature enables the actor to Status Utilisation Certificate
Scheme Restructuring	FEAT_77	This feature enables the actor to restructure the scheme
Benefits Search	FEAT_78	This feature enables the actor to Search the Benefits
Monitoring Mechanism and Motoring Team	FEAT_79	This feature enables the actor to track the monitoring team details(Implementing Agencies) & their Reports
	FEAT_80	This feature enables the actor to manage the monitoring mechanism
	FEAT_81	This feature enables the actor to Define Calendar of Activities for Monitoring at Scheme level by scheme Creator
	Feat_82	This feature enables the actor to Define Calendar of Activities followed by Agency(Implementing Agencies) for Monitoring
	Feat_83	Gathering Requirement before Monitoring Start (Request/ Submit/Approval)
Beneficiary Registration	FEAT_84	This feature enables the actor to register himself
Evaluation Report	FEAT_85	This feature will enable the actor to Define Proposed evaluation Structure at scheme level by scheme creator
	FEAT_86	This feature will enable the actor to Define the Calendar of Activities for Evaluation at scheme level by the scheme creator
	FEAT_87	This feature will enable the actor to upload the evaluation report
	FEAT_88	This feature will enable the actor to Define the Calendar of Activities for Evaluation at Agency level for the Evaluation
Convergence	FEAT_89	This feature will enable actor to choose Work/Activity for Program Area
	FEAT_90	This feature will enable actor to choose Work/Activity for Convergence
Search	FEAT_91	This feature will enable actor to Search for the Schemes
	FEAT_92	This feature will enable actor to Search for Beneficiary, Export

	FEAT ID	Feature Description
		& Print the search Result
Reports	FEAT_93	This feature enables the actor to View, Generate, Export & Print Reports
Grievance	FEAT_94	This feature enables the actor to Posting grievances
	FEAT_95	This feature enables the actor to track grievances
	FEAT_96	This feature enables the actor to Manage grievances
Master Table Management for Sanction Type	FEAT_97	This Feature enables the actor to Manage Master Table for Sanction Type
	FEAT_98	This Feature enables the actor to Manage Master Table for Monitoring Type
List of Fields in System	FEAT_99	This Feature enables the actor to Generate List of Fields in System
Manage Benefits Availed	FEAT_100	This Feature enables the actor to Manage Benefits Availed

3.3 User Characteristics

The users of the system are expected to be computer literates, who should be able to access and use the system through web based technology. They are also expected to be given a training of multiple levels to make them averse with the functionality of the applications.

The users of the system are also expected to know about how all the mediums like web portal, email, sms etc will relate to the web application. Awareness about usage of all the mediums will be provided to users.

3.4 Constraints

- Slow information transfer
- No single repository for information storage and generating reports
- Decreasing productivity
- Increased cost of production
- Gaps in farmer knowledge
- How research derived information can be transformed in to farmer knowledge
- Sustained growth in demand of Agriculture and its products
- Lack of awareness
- Poor production performance
- Farmers have to heavily depend on Government for every information/advice as there is no alternate source.

Concerned officer may not have up- to- date information which in turns affects the farmers.

3.5 Assumptions and Dependencies

• Availability of machines and required infrastructure with various stakeholders/users reporting with data

- Availability of machines and required infrastructure with various stakeholders to view reports
- Dependency on the portal for receiving information through web portal
- User feedback for developing all workflows

User must be computer literate.

4 Specific Requirements

4.1 External Interface Requirements

4.1.1 User Interfaces

Some of the sample designed forms are included as annexure in Annexure V.

4.1.1.1 Detailed feature description

4.1.1.1.1 Creation of a scheme

As explained above the scheme monitoring application envisioned for this project will work around a hierarchy based mechanism, where each access level control will have different facilities and features based on their role.

For a scheme to be a part of the system, it will be fed in to the system by a central government official, who will create the scheme by specifying its name, identifying its type (central sponsored, central sector, others), identifying it as plan or non-plan scheme, defining guidelines, eligibility criteria, estimated budget, frequency of monitoring for the scheme.

The scheme will also be checked for sub schemes. On existence of sub schemes, the sub schemes will be created in the system under the scheme, where each sub scheme will have relevant information like a scheme.

The next step is to define components for the scheme and set a financial and physical target for each component. There are instances when budget sharing is done at component level and this condition is handled for such exclusive cases in the software.

A list of benefits, beneficiaries is defined for the scheme in a format, so as to list out a comprehensive list of beneficiaries who will be benefited through this scheme and detailing the benefits they will receive through this scheme.

On completion of this step, the states or locations for which this scheme is targeted are defined and an alert is raised for their respective panels informing them about the allocation of a scheme to their state and requesting them to submit a Plan of Action.

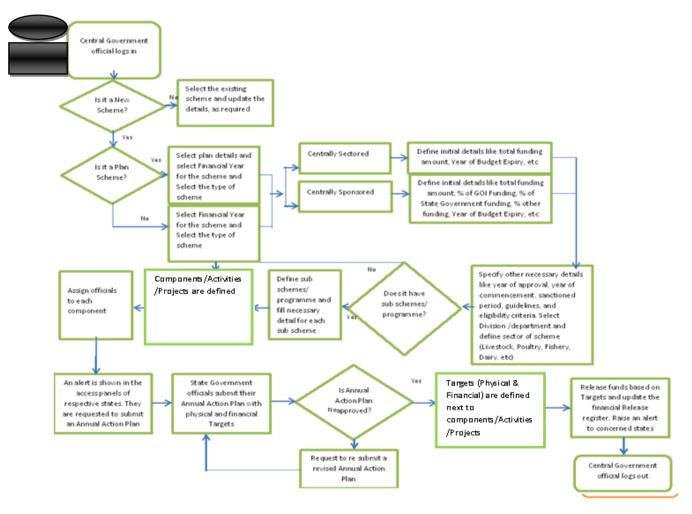
Central Government officials can view the list of states/location to which the request has been submitted for Plan of action submission. State Government official can select the scheme, view its details and submit a plan of action detailing what will be their activities for each component, fund utilization and the physical progress they will make against it. Precisely speaking, the plan of action would formulate a process based on which the state plans to work on this scheme. Once the plan of action is submitted by state government, central government official will receive an alert intimating them about this submission; they can select the plan of action and can either accept the submitted plan or can update/modify the same.

An approval of the Plan of Action would lead to scheme officially starting for that state/location and the system will start the monitoring of scheme.

State government officials will be able to view the approved plan of action for that scheme and can further segregate the approved components, activities, physical target, and financial target in to district/Sub-District/village of their state.

District government official can log in to their panel and will be shown the part of scheme assigned to their district. They can further divide it for Sub-District/village under their jurisdiction.

The information will be made available to the lowest level of hierarchy in the system, which is the Sub-District level, where Sub-District Level officials can log in and can view the part of scheme assigned to them. They can further divide it for villages under their jurisdiction.

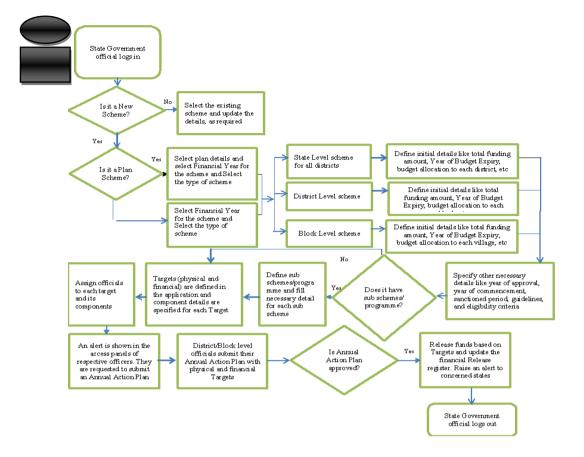


4.1.1.1.2 Scheme Creation at centre

*Project can also be created by lower level agency under scheme.

Annual Action Plan –It may be termed project proposal for category 2 type schemes and annual requirement for category 3 type schemes.

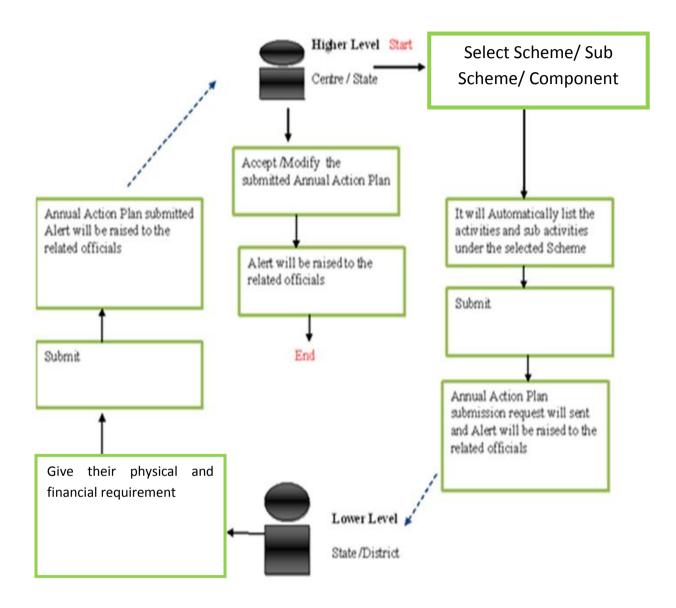




*Project can also be created by lower level agency under scheme.

Annual Action Plan –It may be termed project proposal for category 2 type schemes and annual requirement for category 3 type schemes.





* Expected Total Project Cost can be treated as financial requirement

* Expected physical target can be treated as physical requirement

Annual Action Plan –It may be termed project proposal for category 2 type schemes and annual requirement for category 3 type schemes.

4.1.1.1.5 Target setting and Monitoring of schemes

As explained above, the creation of scheme is accompanied by information transfer from top to bottom. The segregation and division, allotments to sub locations is optional and can be done, if required by that access level.

The concerned officials input the information of the work done against the component, activity and the location where the part of scheme is implemented.

Government assigns an implementation agency to monitor the implementation of activities in a component. The implementation agency registers the physical and financial progress along with their feedback for the work performed.

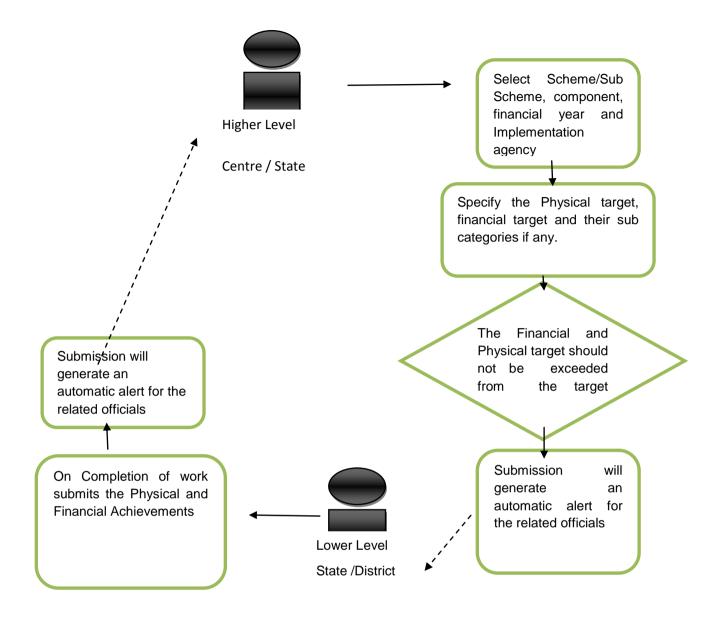
The implementation agency is given a project start date, end date, budget for project, milestones for physical progress, financial progress, Location for the work allotted to them.

While monitoring, the concerned government officials have the provision of entering values like the time duration taken to complete the work against the time allotted to complete the work, physical progress as on-going, suspended, abandoned, resumed, completed. They can also enter their feedback for the work completed, which will be escalated to higher authorities, who can take necessary action based on the type of feedback.

The information entered by concerned official will also have details about the name of beneficiaries, whose uniqueness would be identified based on UID/Kisan credit card or any other unique identity provided by government.

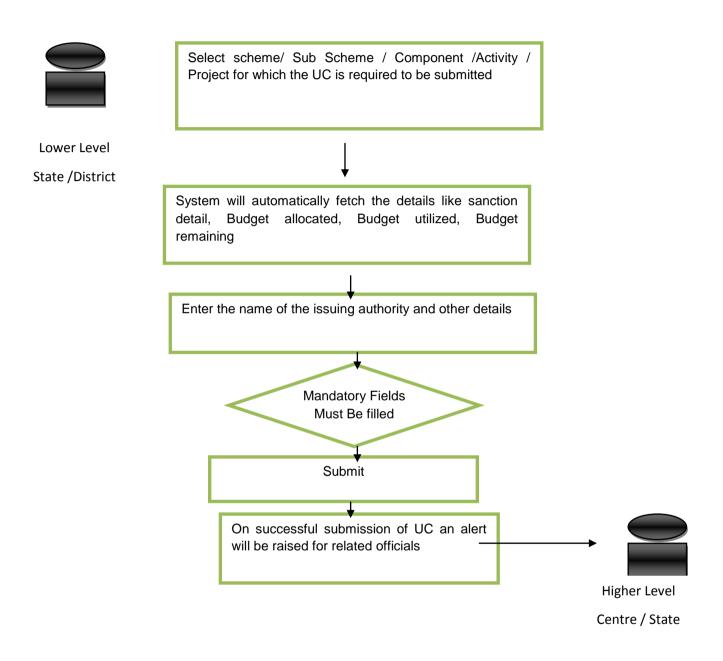
There will be alerts raised on missed deadlines in the system.

A cumulative report will be available for higher level authorities that can be viewed by them in tabular format or spatial format using maps. The system will give them the flexibility to view and filter reports based on different search parameters.



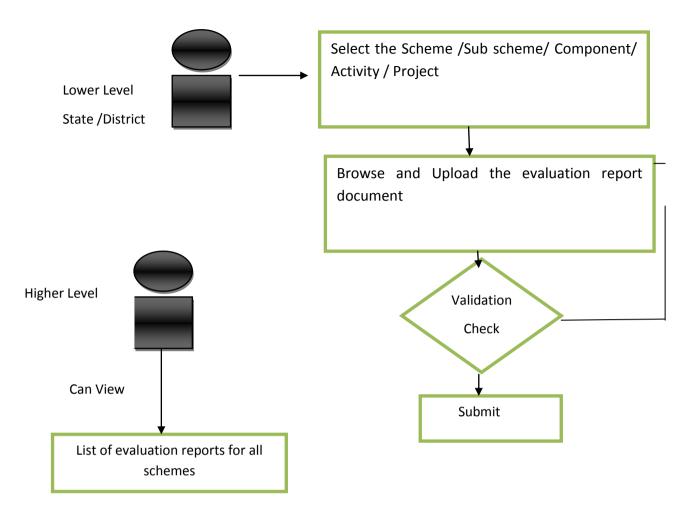
4.1.1.1.6 Utilisation certificate

A utilization certificate is issued by government officials for the work completed by implementation Agency.



4.1.1.1.7 Listing of Evaluation reports

The system will facilitate listing of the evaluation reports for each scheme which can be done by uploading the evaluation reports by the authorized government officials.



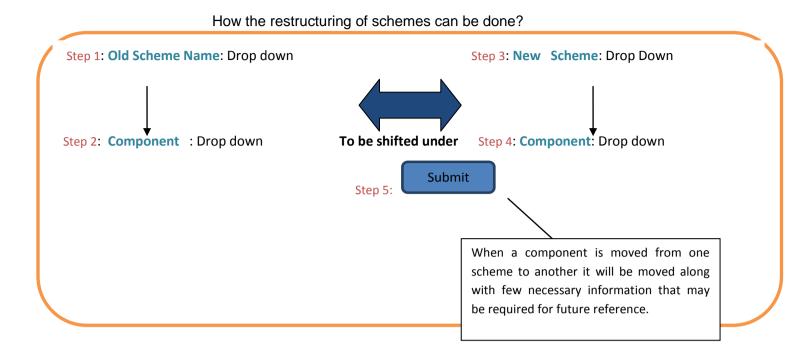
4.1.1.1.8 Calendar of activities

The system will provide Calendar of activities feature for evaluation work which will serve as a daily activity record that can be monitored by the concerned authority.

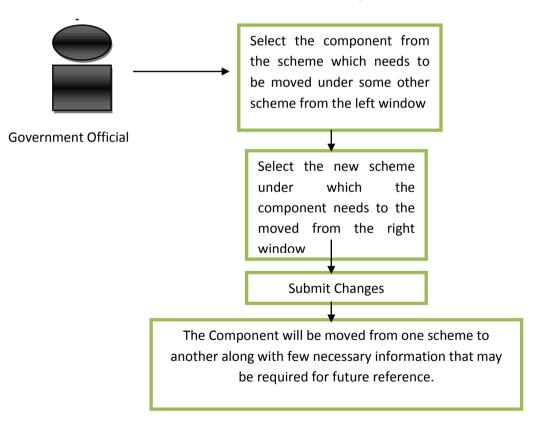
4.1.1.1.9 Restructuring of schemes

Scheme monitoring system not only helps in creation of new schemes, it facilitates the process of restructuring in which a component defined under some other scheme will be moved under a new scheme.

When a component is moved from one scheme to another it will be moved under the new scheme along with all the Physical & financial details i.e. Targets and Achievements till date and these changes will subsequently reflect both previous and the new scheme's Physical & financial details



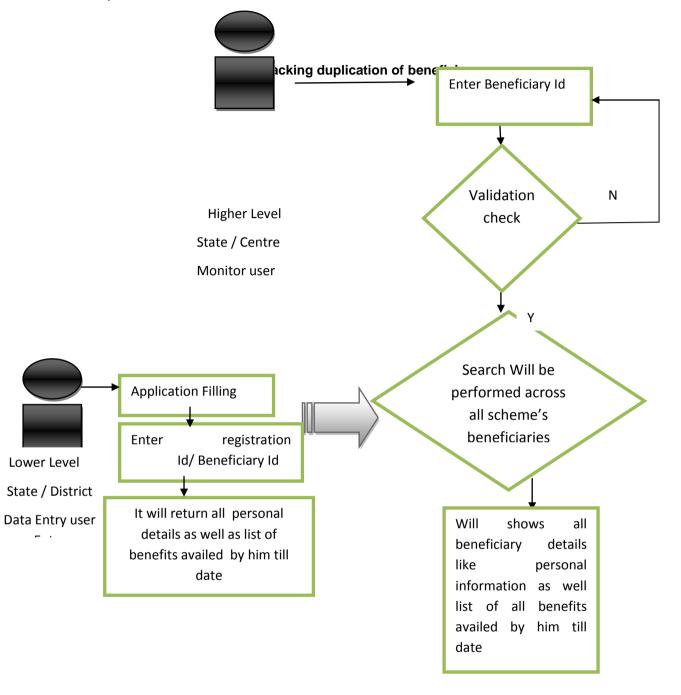
Flow Diagram



4.1.1.1.10 Beneficiary Identification

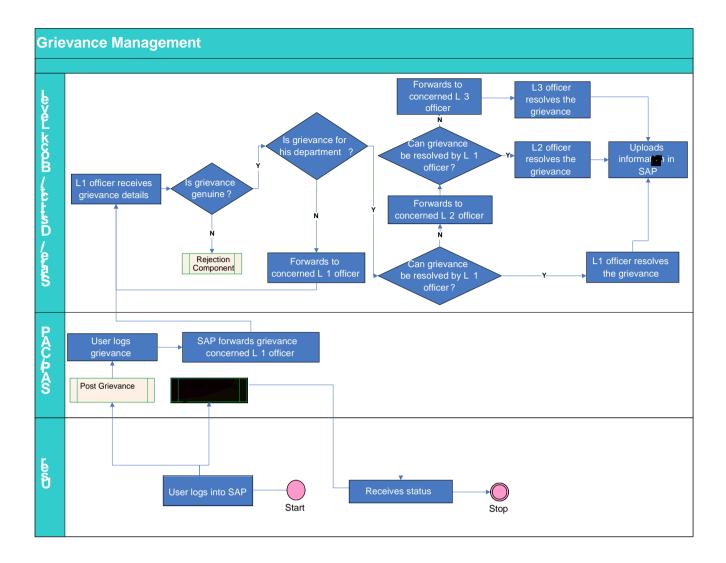
The system will be incorporated with Beneficiary Identification mechanism through which beneficiaries can be identified based on voter id, kisan credit card, uid or any other unique

mean of identification, so as to keep a track on the benefits and beneficiaries and avoid duplication of benefits from different schemes.



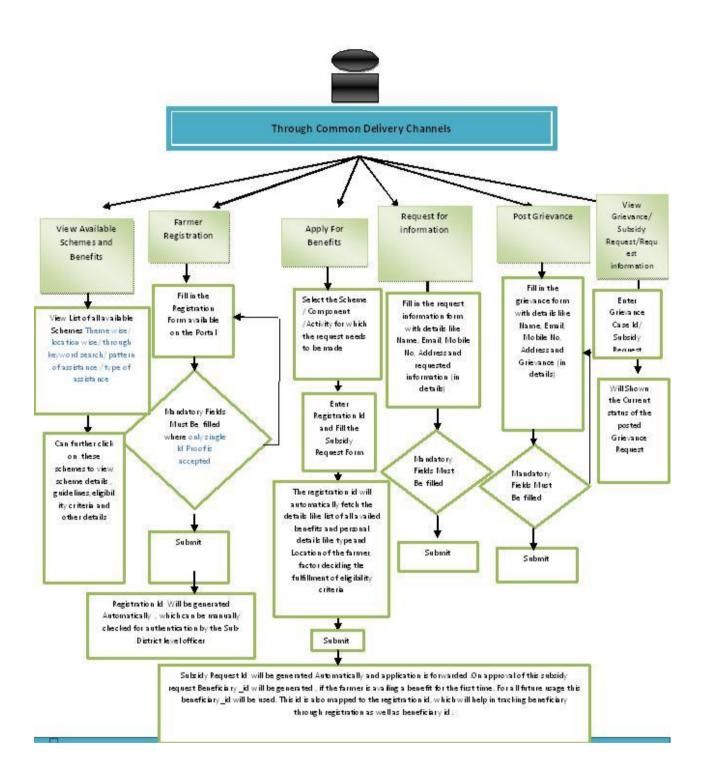
4.1.1.1.11 Grievance Management

The Grievance Management application will facilitate the redressal of grievances within and outside the administrative setup of the government at the central, state and below levels. The users of the grievance management application would be able to view, resolve or escalate the grievances to the appropriate authorities.



4.1.1.1.12 Dashboard for farmers

Dashboard for farmers



4.1.2 Hardware Interfaces

There are no Hardware Requirements

4.1.3 Software Interfaces

There are no software Requirements

4.1.4 Communications Interfaces

There are no communication Requirements

4.2 Software Product Feature

Detail of Land Records: - Databases related to land records from all the 7 different states which will going to incorporated in E-Monitor Application are described in standard framework, please see the standard framework for more details

CPSMS data exchange: - All the data will be exchanged via certain datasets which are described in standard framework under CPSMS section please see the standard framework for more details.

4.2.1 Functional Requirement

4.2.1.1 Manage master table for states

Overview: This activity enables the actor to manage master table for states

- Add a new state by specifying state code and state name
- Search for the state details of the existing states by specifying the state name

Use Case ID:	UC_01	
Use Case Name:	Manage master table for states	
Feature ID	FEAT_01	
Actors:	Admin	
Stake Holder:		
Description:	The actor can	
	 Add a new state by specifying state code and state name 	
	 Search for the state details of the existing states by specifying the state name 	
Trigger:	Manage states	
Pre conditions:	Login by authenticated user	
Post conditions:	Changes will be saved successfully	
Input:	Click on "Manage States" and then enter the details & State details can be searched for any existing state	
Output:	 Changes will be saved successfully The state details will be shown 	

Normal Flow:	 Actor Actions The list can be updated State details can be searched for any existing state 	System Responses Changes will be saved successfully The state details will be shown for the specified state name
Alternative Flow:	Actor Actions	Actor Actions
Exceptional Flow:	Actor ActionsSearching state code for non existing state in the system.	Actor Actions System will throw error.
Includes:		
other use case id		
UI: required/not required	Required	
Priority: Low/medium/high	High	
Frequency of Use: Continuous/ frequent/ medium/ less/ rare	Frequent	
Business Rules:	 The admin can manage various master used across the system 	er tables to be
Special Requirements:	Only admin is authorised to manage maste	er tables
Assumptions:	State will be managed by admin only	
Dependency:		
Notes and Issues:		

4.2.1.2 Manage master table for districts

Overview: This activity enables the actor to manage master table for districts

- Add a new district by specifying district code and district name
- Search for the district details of the existing districts by specifying the state name and district name

Use Case ID:	UC_02	
Use Case Name:	Manage master table for districts	
Feature ID	FEAT _02	
Actors:	Admin	
Stake Holder:		
Description:	 The actor can Add a new district by specifying district code and district name Search for the district details of the existing districts by specifying the state name and district name 	
Trigger:	Manage districts	
Pre conditions:	Login by authenticated user	
Post conditions:	Changes will be saved successfully	
Input:	Click on "Manage District" and then enter the details & District details can be searched for any existing district.	
Output:	 Changes will be saved successfully The district details will be shown 	
Normal Flow:	 Actor Actions The list can be updated District details can be searched for any existing district 	System Responses Changes will be saved successfully The district details will be shown
Alternative Flow:	Actor Actions	Actor Actions
Exceptional Flow:	 Actor Actions Searching for non existing district in the system. 	Actor Actions System will throw error.
Includes:	No other use case	
other use case id		
UI:	Required	
required/not required		
Priority:	High	
Low/medium/high		
Frequency of Use: Continuous/ frequent/ medium/ less/ rare	Frequent	

Business Rules:	The admin can manage various master tables to be used across the system
Special Requirements:	Only admin is authorised to manage master tables
Assumptions:	
Dependency:	
Notes and Issues:	

4.2.1.3 Manage master table for Sub District

Overview: This activity enables the actor to manage master table for Sub District

- Add a new Sub District by specifying Sub District code and Sub District name
- Search for the Sub District details of the existing Sub District by specifying the state , district and Sub District name

Use Case ID:	UC_03
Use Case Name:	Manage master table for Sub District
Feature ID	FEAT_03
Actors:	Admin
Stake Holder:	
Description:	The actor can
	 Add a new Sub District by specifying Sub District code and Sub District name Search for the Sub District details of the existing Sub District by specifying the state , district and Sub District name
Trigger:	Manage Sub District
Pre conditions:	Login by authenticated user
Post conditions:	Changes will be saved successfully
Input:	Click on "Manage Sub District" and then enter the details & Sub District details can be searched for any existing Sub District
Output:	 Changes will be saved successfully The Sub District details will be shown

·		
Normal Flow:	Actor Actions	System
	 The list can be updated 	Responses
	 Sub District details can be 	 Changes will be
	searched for any existing Sub	saved successfully
	District	 The Sub District
		details will be shown
Alternative Flow:	Actor Actions	Actor Actions
Exceptional Flow:	Actor Actions	Actor Actions
		Actor Actions
	 Searching for non existing Sub 	 System will throw
	District in the system.	error.
Includes:		
other use case id		
UI:	Required	
required/not required		
Priority:	High	
Low/medium/high		
Frequency of Use:	Frequent	
Continuous/ frequent/		
medium/ less/ rare		
Business Rules:	 The admin can manage various m used across the system 	naster tables to be
Special Requirements:	Only admin is authorised to manage ma	aster tables
Assumptions:		
Dependency:		
Notes and Issues:		

4.2.1.4 Manage master table for villages

Overview: This activity enables the actor to manage master table for villages

- Add a new village by specifying village code and village name
- Search for the village details of the existing villages by specifying the state , district , Sub District and village name

Use Case ID:	UC_04
Use Case Name:	Manage master table for villages
Feature ID	FEAT_04

Actors:	Admin	
Stake Holder:		
Description:	 The actor can Add a new village by specifying village code and village name Search for the village details of the existing villages by specifying the state , district , Sub District and village name 	
Trigger:	Manage villages	
Pre conditions:	Login by authenticated user	
Post conditions:	Changes will be saved successfully	
Input:	Click on "Manage Village" and then enter the details & Village details can be searched for any existing village	
Output:	 Changes will be saved successfully The village details will be shown 	,
Normal Flow:	 Actor Actions The list can be updated Village details can be searched for any existing village 	System Responses Changes will be saved successfully The village details will be shown
Alternative Flow:	Actor Actions	Actor Actions
Exceptional Flow:	Actor ActionsSearching for non existing village in the system.	Actor Actions System will throw error.
Includes: other use case id	No other use case	
UI: required/not required	Required	
Priority: Low/medium/high	High	
Frequency of Use: Continuous/ frequent/ medium/ less/ rare	Frequent	
Business Rules:	 The admin can manage various master tables to be used across the system 	
Special Requirements:	Only admin is authorised to manage ma	aster tables
Assumptions:		

Dependency:	
Notes and Issues:	

4.2.1.5 Manage master table for Town

Overview: This activity enables the actor to manage master table for towns

- Add a new town by specifying town code and town name
- Search for the town details of the existing towns by specifying the district and state town name.

Use Case ID:	UC_05	
Use Case Name:	Manage master table for Town	
Feature ID	FEAT _05	
Actors:	Admin	
Stake Holder:		
Description:	The actor can	
	 Add a new town by specifiname Search for the town details specifying the , state and distance 	of the existing towns by
Trigger:	Manage towns	
Pre conditions:	Login by authenticated user	
Post conditions:	Changes will be saved successfully	
Input:	Click on "Manage Town" and then e Town details can be searched for any e	
Output:	 Changes will be saved successfully The town details will be shown 	/
Normal Flow:	 Actor Actions The list can be updated Town details can be searched for any existing town 	System Responses Changes will be saved successfully The town details will be shown
Alternative Flow:	Actor Actions	Actor Actions

Exceptional Flow:	Actor Actions	Actor Actions
	 Searching for non existing town in the system. 	 System will throw error.
Includes:	No other Use case	
other use case id		
UI:	Required	
required/not required		
Priority:	High	
Low/medium/high		
Frequency of Use:	Frequent	
Continuous/ frequent/ medium/ less/ rare		
Business Rules:	 The admin can manage various n used across the system 	naster tables to be
Special Requirements:	Only admin is authorised to manage matching	aster tables
Assumptions:		
Dependency:		
Notes and Issues:		

4.2.1.6 Manage master table for Type of Scheme

Overview: This activity enables the actor to manage master table for Type of Scheme

Scope: The actor can

- Add a new Type of Scheme by specifying Scheme Type code, Scheme Type name and Scheme Type Description.
- Search for the Type of Scheme details of the existing departments by specifying the Scheme Type name

Use Case ID:	UC_06
Use Case Name:	Manage master table for Type of Scheme
Feature ID	FEAT_06
Actors:	Admin
Stake Holder:	

NIC

Description:	The actor can	
	 Add a new Type of Scheme by specifying Scheme Type code, Scheme Type name and Scheme Type Description. Search for the Type of Scheme details for the existing Type of Scheme. 	
Trigger:	Type of Scheme	
Pre conditions:	Login by authenticated user	
Post conditions:	Changes will be saved successfully	
Input:	Click on "Manage Type of Scheme" and then enter the details & Type of Scheme details can be searched for any existing Type of Scheme.	
Output:	 Changes will be saved successfully The Type of Scheme dataile will be 	
Normal Flow:	 The Type of Scheme details will be Actor Actions The list can be updated Type of Scheme details can be searched for any existing Type of Scheme. 	 System Responses Changes will be saved successfully The department details will be shown
Alternative Flow:	Actor Actions	Actor Actions
Exceptional Flow:	Actor Actions	Actor Actions
	 Searching for non existing Type of Scheme in the system. 	 System will throw error.
Includes:	No Other Use Case	
other use case id		
UI:	Required	
required/not required		
Priority:	High	
Low/medium/high		
Frequency of Use:	Frequent	
Continuous/ frequent/ medium/ less/ rare		
Business Rules:	The admin can manage various master tables to be used across the system	
Special Requirements:	Only admin is authorised to manage m	aster tables
Assumptions:		
Dependency:		

Notes and Issues:	

4.2.1.7 Manage master table for Plan/Non Plan

Overview: This activity enables the actor to manage master table for departments

- Add a new department by specifying Type name
- Search for the Plan/Non Plan details of the existing departments by specifying the department name

Use Case ID:	UC_07		
Use Case Name:	Manage master table for Plan/Non Plan		
Feature ID	FEAT _07		
Actors:	Admin		
Stake Holder:			
Description:	The actor can	The actor can	
	Add a new Plan/ Non Plan Details by code, Search for the Plan/Non Plan of plan in the existing system.		
Trigger:	Plan Non Plan		
Pre conditions:	Login by authenticated user		
Post conditions:	Changes will be saved successfully		
Input:	Click on "Manage Plan/ Non Plan" a details &	and then enter the	
Output:	 Changes will be saved successfully 	,	
Normal Flow:	 Actor Actions The list can be updated Plan/Non Plan details can be searched for any existing plan/Non Plan in existing system. 	System Responses Changes will be saved successfully The Plan/Non Plan will be shown	
Alternative Flow:	Actor Actions	Actor Actions	
Exceptional Flow:	Actor Actions	Actor Actions	
	 Searching for non existing Plan/Non Plan in the system. 	 System will throw error. 	
Includes:	No other Use Case		
other use case id			

UI:	Required
required/not required	
Priority:	High
Low/medium/high	
Frequency of Use:	Frequent
Continuous/ frequent/ medium/ less/ rare	
Business Rules:	The admin can manage various master tables to be used across the system
Special Requirements:	Only admin is authorised to manage master tables
Assumptions:	
Dependency:	
Notes and Issues:	

4.2.1.8 Manage master table for Ministry (Central)

Overview: This activity enables the actor to manage master table for Ministry (Central)

- Add a new Ministry (Central) by specifying Ministry code ,Ministry name and Ministry short name, Ministry Type
- Search for the Ministry (Central) details of the existing departments by specifying the department name

Use Case ID:	UC_08	
Use Case Name:	Manage master table for Ministry (Central)	
Feature ID	FEAT _08	
Actors:	Admin	
Stake Holder:		
Description:	 The actor can Add a new Ministry (Central) by specifying Ministry code ,Ministry name and Ministry short name, Ministry Type Search for the Ministry (Central) details of the existing Ministry by specifying the Ministry name 	
Trigger:	Manage Ministry (Central)	

Pre conditions:	Login by authenticated user	
Post conditions:	Changes will be saved successfully	
Input:	Click on "Manage Ministry(Central)" and then enter the details & Ministry (Central) details can be searched for any existing Ministry (Central)	
Output:	 Changes will be saved successfully The Ministry (Central) details will be shown 	
Normal Flow:	 Actor Actions The list can be updated Ministry (Central) details can be searched for any existing Ministry (Central) 	System Responses Changes will be saved successfully The Ministry (Central) details will be shown
Alternative Flow:	Actor Actions	Actor Actions
Exceptional Flow:	 Actor Actions Searching for non existing Ministry (Central) in the system. 	Actor Actions System will throw error.
Includes:	No other Use Case	
other use case id		
UI: required/not required	Required	
Priority: Low/medium/hig h	High	
Frequency of Use: Continuous/ frequent/ medium/ less/ rare	Frequent	
Business Rules:	 The admin can manage various n used across the system 	naster tables to be
Special Requirements:	Only admin is authorised to manage m	aster tables
Assumptions:		
Dependency:		
Notes and Issues:		

4.2.1.9 Manage master table for Department (Central)

Overview: This activity enables the actor to manage master table for departments

- Add a new department by specifying department code ,department name and department short name
- Search for the department details of the existing departments by specifying the department name

Use Case ID:	UC_09	
Use Case Name:	Manage master table for departments (Central)
Feature ID	FEAT _09	
Actors:	Admin	
Stake Holder:		
Description:	The actor can	
	 Add a new department code ,department name and Search for the department departments by specifying 	l department short name t details of the existing
Trigger:	Manage departments	
Pre conditions:	Login by authenticated user	
Post conditions:	Changes will be saved successfully	
Input:	Click on "Manage Department(Centr details & Department details can be department	
Output:	 Changes will be saved successfully The department details will be show 	
Normal Flow:	 Actor Actions The list can be updated Department details can be searched for any existing department 	System Responses Changes will be
Alternative Flow:	Actor Actions	Actor Actions
Exceptional Flow:	Actor Actions	Actor Actions
	 Searching for non existing department in the system. 	 System will throw error.
Includes:	No other Use Case	
other use case id		

UI:	Required
required/not required	
Priority:	High
Low/medium/high	
Frequency of Use:	Frequent
Continuous/ frequent/ medium/ less/ rare	
Business Rules:	 The admin can manage various master tables to be used across the system
Special Requirements:	Only admin is authorised to manage master tables
Assumptions:	
Dependency:	
Notes and Issues:	

4.2.1.10 Manage master table for Division (Central)

Overview: This activity enables the actor to manage master table for divisions

- Add a new division by specifying division code ,division name and division short name
- Search for the division details of the existing divisions by specifying the department and division name

Use Case ID:	UC_10	
Use Case Name:	Manage master table for divisions (Central)	
Feature ID	FEAT _10	
Actors:	Admin	
Stake Holder:		
Description:	 The actor can Add a new division by specifying division code ,division name and division short name Search for the division details of the existing divisions by specifying the department and division name 	
Trigger:	Manage divisions	
Pre conditions:	Login by authenticated user	
Post conditions:	Changes will be saved successfully	

Input:	Click on "Manage Division(Central)" and then enter the details & Division details can be searched for any existing division	
Output: Normal Flow:	 Changes will be saved successfully The division details will be shown Actor Actions 	System
	 The list can be updated Division details can be searched for any existing division 	 Responses Changes will be saved successfully The division details will be shown
Alternative Flow:	Actor Actions	Actor Actions
Exceptional Flow:	Actor Actions	Actor Actions
	 Searching for non existing division in the system. 	 System will throw error.
Includes:		
other use case id		
UI:	Required	
required/not required		
Priority:	High	
Low/medium/high		
Frequency of Use:	Frequent	
Continuous/ frequent/ medium/ less/ rare		
Business Rules:	 The admin can manage various r across the system 	master tables to be used
Special Requirements:	Only admin is authorised to manage ma	aster tables
Assumptions:		
Dependency:		
Notes and Issues:		

4.2.1.11 Manage master table for Ministry (State)

Overview: This activity enables the actor to manage master table for Ministry (Central)

- Add a new Ministry (Central) by specifying Ministry code ,Ministry name and Ministry short name, Ministry Type
- Search for the Ministry (Central) details of the existing Ministry by specifying the Ministry name

Use Case ID:	UC_11	
Use Case Name:	Manage master table for Ministry (State)	
Feature ID	FEAT_11	
Actors:	Admin	
Stake Holder:		
Description:	 The actor can Add a new Ministry (State) by specifying Ministry code ,Ministry name and Ministry short name, Ministry Type Search for the Ministry (State) details of the existing Ministry by specifying the Ministry name 	
Trigger:	Manage Ministry (state)	
Pre conditions:	Login by authenticated user	
Post conditions:	Changes will be saved successfully	
Input:	Ministry (state) details can be searched for any existing Ministry (State)	
Output:	 Changes will be saved successfully The Ministry (state) details will be shown 	
Normal Flow:	 Actor Actions The list can be updated Ministry (state) details can be searched for any existing Ministry (state) 	-
Alternative Flow:	Actor Actions	Actor Actions
Exceptional Flow:	 Actor Actions Searching for non existing Ministry (state) in the system. 	Actor Actions System will throw error.
Includes:	No other Use Case	
other use case id		
UI:	Required	
required/not required		
Priority:	High	
Low/medium/high		
Frequency of Use: Continuous/ frequent/ medium/ less/ rare	Frequent	

Business Rules:	The admin can manage various master tables to be used across the system
Special Requirements:	Only admin is authorised to manage master tables
Assumptions:	
Dependency:	
Notes and Issues:	

4.2.1.12 Manage master table for Department (state)

Overview: This activity enables the actor to manage master table for departments

- Add a new department by specifying department code ,department name and department short name
- Search for the department details of the existing departments by specifying the department name

Use Case ID:	UC_12
Use Case Name:	Manage master table for departments
Feature ID	FEAT_12
Actors:	Admin
Stake Holder:	
Description:	The actor can
	 Add a new department(state) by specifying department code ,department name and department short name, State Name Search for the department details of the existing departments by specifying the department name
Trigger:	Manage departments
Pre conditions:	Login by authenticated user
Post conditions:	Changes will be saved successfully
Input:	Click on "Manage Department(State)" and then enter the details & Department details can be searched for any existing department
Output:	Changes will be saved successfullyThe department details will be shown

Normal Flow:	Actor Actions	System Responses
	 The list can be updated Department details can be searched for any existing department 	 Changes will be saved successfully The department details will be shown
Alternative Flow:	Actor Actions	Actor Actions
Exceptional Flow:	Actor Actions	Actor Actions
	 Searching for non existing department in the system. 	 System will throw error.
Includes:		
other use case id		
UI:	Required	
required/not required		
Priority:	High	
Low/medium/high		
Frequency of Use:	Frequent	
Continuous/ frequent/ medium/ less/ rare		
Business Rules:	 The admin can manage various master tables to be used across the system 	
Special Requirements:	Only admin is authorised to manage ma	aster tables
Assumptions:		
Dependency:		
Notes and Issues:		

4.2.1.13 Manage master table for Division (state)

Overview: This activity enables the actor to manage master table for divisions

- Add a new division by specifying division code ,division name and division short name
- Search for the division details of the existing divisions by specifying the department and division name

Use Case ID:	UC_13
Use Case Name:	Manage master table for divisions
Feature ID	FEAT _13

Actors:	Admin	
Stake Holder:		
Description:	 The actor can Add a new division by specifying division code, division name and division short name, state name, Department. Search for the division details of the existing divisions by specifying the state, department and division name 	
Trigger:	Manage divisions	
Pre conditions:	Login by authenticated user	
Post conditions:	Changes will be saved successfully	
Input:	Click on "Manage Division(State)" and then enter the details & Division details can be searched for any existing division	
Output:	 Changes will be saved successfully The division details will be shown 	,
Normal Flow:	 Actor Actions The list can be updated Division details can be searched for any existing division 	 System Responses Changes will be saved successfully The division details will be shown
Alternative Flow:	Actor Actions	Actor Actions
Exceptional Flow: Includes:	 Actor Actions Searching for non existing division in the system. 	Actor Actions System will throw error.
other use case id		
UI: required/not required	Required	
Priority: Low/medium/hig h	High	
Frequency of Use: Continuous/ frequent/ medium/ less/ rare	Frequent	

Business Rules:	 The admin can manage various master tables to be used across the system
Special	Only admin is authorised to manage master tables
Requirements:	
Assumptions:	
Dependency:	
Notes and	
Issues:	

4.2.1.14 Manage master table for Department (District)

Overview: This activity enables the actor to manage master table for departments

- Add a new department by specifying department code ,department name and department short name
- Search for the department details of the existing departments by specifying the department name

Use Case ID:	UC_14	
Use Case Name:	Manage master table for departments	
Feature ID	FEAT _14	
Actors:	Admin	
Stake Holder:		
Description:	The actor can	
	 Add a new department(District) by specifying department code ,department name and department short name, state name, district name Search for the department details of the existing departments by specifying the department name, state name, district name. 	
Trigger:	Manage departments	
Pre conditions:	Login by authenticated user	
Post conditions:	Changes will be saved successfully	
Input:	Click on "Manage Department(District)" and then enter the details & Department details can be searched for any existing department	

Output:	 Changes will be saved successfully 	
Oulpul.	 The department details will be shown 	
Normal Flow:	 Actor Actions The list can be updated Department details can be searched for any existing department 	System Responses Changes will be saved successfully
Alternative Flow:	Actor Actions	Actor Actions
Exceptional Flow:	 Actor Actions Searching for non existing department in the system. 	Actor Actions System will throw error.
Includes:	No other Use Case	
other use case id		
UI:	Required	
required/not required		
Priority:	High	
Low/medium/hig h		
Frequency of Use:	Frequent	
Continuous/ frequent/ medium/ less/ rare		
Business Rules:	 The admin can manage various m used across the system 	naster tables to be
Special Requirements:	Only admin is authorised to manage ma	aster tables
Assumptions:		
Dependency:		
Notes and Issues:		

4.2.1.15 Manage master table for Division (District)

Overview: This activity enables the actor to manage master table for divisions

- Add a new division by specifying division code ,division name and division short name
- Search for the division details of the existing divisions by specifying the department and division name

Use Case ID:	UC_15	
Use Case Name:	Manage master table for divisions (District)	
Feature ID	FEAT_15	
Actors:	Admin	
Stake Holder:		
Description:	 The actor can Add a new division(District) by specifying division code ,division name and division short name Search for the division details of the existing divisions by specifying the State name department name and division name 	
Trigger:	Manage divisions	
Pre conditions:	Login by authenticated user	
Post conditions:	Changes will be saved successfully	
Input:	Click on "Manage Division(District)" and then enter the details & Division details can be searched for any existing division	
Output:	 Changes will be saved successfully The division details will be shown 	,
Normal Flow:	 Actor Actions The list can be updated Division details can be searched for any existing division 	 System Responses Changes will be saved successfully The division details will be shown
Alternative Flow:	Actor Actions	Actor Actions
Exceptional Flow:	 Actor Actions Searching for non existing division in the system. 	Actor Actions System will throw error.
Includes:		'
other use case id		
UI: required/not required	Required	
Priority:	High	
Low/medium/high		
Frequency of Use: Continuous/ frequent/ medium/ less/ rare	Frequent	

Business Rules:	 The admin can manage various master tables to be used across the system
Special Requirements:	Only admin is authorised to manage master tables
Assumptions:	
Dependency:	
Notes and Issues:	

4.2.1.16 Manage master table for Sectors

Overview: This activity enables the actor to manage master table for Sectors

- Add a new sector by specifying sector code ,sector name and sector short name
- Search for the sector details of the existing Sectors by specifying the department, division and sector name

Use Case ID:	UC_16	
Use Case Name:	Manage master table for Sectors	
Feature ID	FEAT _16	
Actors:	Admin	
Stake Holder:		
Description:	The actor can	
	 Add a new sector by specifying sector code ,sector name and sector short name Search for the sector details of the existing Sectors by specifying the department, division and sector name 	
Trigger:	Manage Sectors	
Pre conditions:	Login by authenticated user	
Post conditions:	Changes will be saved successfully	
Input:	Click on "Manage Sector" and then enter the details & Sector details can be searched for any existing sector	
Output:	Changes will be saved successfullyThe sector details will be shown	

Normal Flow:	Actor Actions	System
	 The list can be updated 	Responses
	 Sector details can be searched for any existing sector 	 Changes will be
		 saved successfully The sector details
		will be shown
Alternative Flow:	Actor Actions	Actor Actions
Exceptional Flow:	Actor Actions	Actor Actions
	• Searching sector code for non	 System will throw
	existing sector in the system.	error.
Includes:		
other use case id		
UI:	Required	
required/not required		
Priority:	High	
Low/medium/high		
Frequency of Use:	Frequent	
Continuous/ frequent/		
medium/ less/ rare		
Business Rules:	The admin can manage various master the system	r tables to be used across
Special Requirements:	Only admin is authorised to manage ma	aster tables
Assumptions:		
Dependency:		
Notes and Issues:		

4.2.1.17 Manage master table for Sub Sectors

Overview: This activity enables the actor to manage master table for Sub Sectors

- Add a new Sub Sector by specifying Sub Sector code ,Sub Sector name and Sub Sector short name
- Search for the Sub Sector details of the existing Sub Sectors by specifying the department, division, Sector and Sub Sector name

Use Case ID:	UC_17
Use Case Name:	Manage master table for Sub Sectors

Feature ID	FEAT _17		
Actors:	Admin		
Stake Holder:			
Description:	The actor can		
	 Add a new Sub Sector by specifying Sub Sector code ,Sub Sector name and Sub Sector short name Search for the Sub Sector details of the existing Sub Sectors by specifying the department, division, Sector and Sub Sector name 		
Trigger:	Manage Sub Sectors		
Pre conditions:	Login by authenticated user	Login by authenticated user	
Post conditions:	Changes will be saved successfully		
Input:	Click on "Manage Sub Sector" and then enter the details & Sub Sector details can be searched for any existing Sub Sector		
Output:	 Changes will be saved successfully The Sub Sector details will be shown 		
Normal Flow:	 Actor Actions The list can be updated Sub Sector details can be searched for any existing Sub Sector 	5	
Alternative Flow:	Actor Actions	Actor Actions	
Exceptional	Actor Actions	Actor Actions	
Flow:	 Searching Sub Sector code for non existing Sub Sector in the system. 	 System will throw error. 	
Includes:			
other use case id			
UI:	Required		
required/not required			
Priority:	High		
Low/medium/hig h			
Frequency of Use:	Frequent		
Continuous/ frequent/ medium/ less/ rare			

Business Rules:	 The admin can manage various master tables to be used across the system 	
Special	Only admin is authorised to manage master tables	
Requirements:		
Assumptions:		
Dependency:		
Notes and		
Issues:		

4.2.1.18 Manage master table for Focus Area

Overview: This activity enables the actor to manage master table for Focus Areas

- Add a new Focus Area by specifying Focus Area code ,Focus Area name and Focus Area short name
- Search for the Focus Area details of the existing Focus Areas by specifying the state, District, department, division, Sector, Sub Sector and Focus Area name

Use Case ID:	UC_18	
Use Case Name:	Manage master table for Focus Areas	
Feature ID	FEAT _18	
Actors:	Admin	
Stake Holder:		
Description:	The actor can	
	 Add a new Focus Area by specifying Focus Area code ,Focus Area name and Focus Area short name Search for the Focus Area details of the existing Focus Areas by specifying the state, District, department, division , Sector, Sub Sector and Focus Area name 	
Trigger:	Manage Focus Areas	
Pre conditions:	Login by authenticated user	
Post conditions:	Changes will be saved successfully	
Input:	Click on "Manage Focus Area" and then enter the details & Focus Area details can be searched for any existing Focus Area	

Changes will be seved successfully	
 The list can be updated Focus Area details can be searched for any existing Focus Area 	 Changes will be saved successfully The Focus Area details will be shown
Actor Actions	Actor Actions
Actor Actions	Actor Actions
 Searching Focus Area code for non existing Focus Area in the system. 	 System will throw error.
No other Use Case	
Required	
High	
Frequent	
 The admin can manage various master tables to be used across the system 	
Only admin is authorised to manage master tables	
	 Focus Area details can be searched for any existing Focus Area Actor Actions Actor Actions Searching Focus Area code for non existing Focus Area in the system. No other Use Case Required High Frequent The admin can manage various mused across the system

4.2.1.19 Manage financial year master table

Overview: This activity enables the actor to manage master table for Financial Year

- Add a new beneficiary type by specifying the financial year and financial year id.
- Search for the Financial year details

Use Case ID:	UC_ 19	
Use Case Name:	Manage financial year master table	
Feature ID	FEAT_19	
Stake Holder:		
Description:	The actor can	
	 Add a new financial year by specifying the financial year and financial year id. Search for the Financial year details 	
Trigger:	Manage financial year	
Pre conditions:	Login by authenticated user	
Post conditions:	Data will be updated successfully.	
Input:	Click on "Manage Financial Year" and then enter the details & Financial Year details can be searched for any existing Financial Year	
Output:	 Changes will be saved successfully Financial Year details will be shown 	
Normal Flow:	Actor Actions	System's response
	Add a new financial yearSearch for a financial year	 The list will be updated Search results will be shown
Alternative Flow:	Actor Actions	Actor Actions
Exceptional Flow:	Actor Actions	Actor Actions
	 Searching for a non existing financial year 	 The system will throw error
Includes:		
other use case id		
	Required	
required/not required		
Priority:	High	
Low/medium/high		
Frequency of Use:	Frequent	
Continuous/ frequent/ medium/ less/ rare		
Business Rules:	The admin has the right to manage all the master tables to be used throughout the application	
Special Requirements:	Login by the authenticated user	

Assumptions:	
Dependency:	
Notes and Issues:	

4.2.1.20 Manage Master table for Sharing Type

Overview: This activity enables the actor to manage master table for Sharing Type **Scope**: The actor can

- Add a new Sharing Type in the list.
- Search for the Sharing Type by specifying the Type of the sharing

Use Case ID:	UC_20	
Use Case Name:	Manage master table for Sharing Type	
Feature ID	FEAT _20	
Stake Holder:		
Description:	The actor can	
	 Add a new Sharing type by specifying the Sharing Type, sharing name and Sharing type Id. Search for the Sharing Type by its name 	
Trigger:	Manage Sharing type	
Pre conditions:	Login by authenticated user	
Post conditions:	Data will be updated successfully.	
Input:	Click on "Manage Sharing Type" and then enter the details & Sharing Type details can be searched for any existing Sharing Type Detail	
Output:	 Changes will be saved successfully Sharing Type details will be shown 	
Normal Flow:	Actor Actions	System's response
	Add a new Sharing TypeSearch for a Sharing Type	 The list will be updated Search results will be shown
Alternative Flow:	Actor Actions	Actor Actions
Exceptional Flow:	Actor Actions	Actor Actions
	 Searching for a non existing Sharing Type 	 The system will throw error

Includes:	
other use case id	
UI:	Required
required/not required	
Priority:	High
Low/medium/high	
Frequency of Use:	Frequent
Continuous/ frequent/ medium/ less/ rare	
Business Rules:	The admin has the right to manage all the master tables to be used throughout the application
Special Requirements:	Login by the authenticated user
Assumptions:	
Dependency:	
Notes and Issues:	

4.2.1.21 Manage master table for implementation agency

Overview: This activity enables the actor to manage master table for implementation agency

- Add a new implementation agency by specifying details. like Name of Agency, Implementation Category code, Name of Agency, Address Office, State of Registration, Contact Person, Phone Number, Mobile Number, Act/Registration Number, Registering Authority, Date Of Registration, Tin Number, Pan Number, Email, Ministry Code, Department Code, Division Code, Sector Code, District Code, State Code, Department Code, Village code, Town code, Sub District Code
- Search for the implementation agency details by implementation agency name.

Use Case ID:	UC_21
Use Case Name:	Manage master table for implementation agency
Feature ID	FEAT _21
Actors:	Admin
Stake Holder:	

Description:	The actor can			
	 Add a new implementation agency by specifying details. like Name of Agency, Implementation Category code, Name of Agency, Address Office, State of Registration, Contact Person, Phone Number, Mobile Number, Act/Registration Number, Registering Authority, Date Of Registration, Tin Number, Pan Number, Email, Ministry Code, Department Code, Division Code, Sector Code, District Code, State Code, Department Code, Village code, Town code, Sub District Code Search for the implementation agency details by implementation agency name. 			
Trigger:	Manage implementation agency			
Pre conditions:	Login by authenticated user			
Post conditions:	Changes will be saved successfully			
Input:	Click on "Manage Implementation Agency" and then enter the details & Implementation agency details can be searched			
Output:	 Changes will be saved successfully The implementation agency details will be shown 			
Normal Flow:	Actor Actions System Responses			
	 Add a new implementation agency by specifying the details. Search for the implementation agency by specifying implementation agency name. 	 Changes will be saved successfully The implementation agency details will be shown 		
Alternative Flow:	Actor Actions Actor Actions			
Exceptional Flow:	Actor Actions Actor Actions			
	 Searching for non existing implementation agency in the system. 	 System will throw error. 		
Includes:				
other use case id				
UI:	Required			
required/not required				

Priority:	High
Low/medium/high	
Frequency of Use:	Frequent
Continuous/ frequent/ medium/ less/ rare	
Business Rules:	 The admin can manage various master tables to be used across the system
Special Requirements:	Only admin is authorised to manage master tables
Assumptions:	
Dependency:	
Notes and Issues:	

4.2.1.22 Manage Implementation Agency Category master table

Overview: This activity enables the actor to manage master table for Agency Category

- Add a new Agency Category by specifying the Agency Category id, Agency Category and Agency Category short name.
- Search for the Agency Category details by specifying Agency Category.

Use Case ID:	UC_22		
Use Case Name:	Manage Implementation Agency Category master table		
Feature ID	FEAT _22		
Actors:	Admin		
Stake Holder:			
Description:	The actor can		
	 Add a new Agency Category by specifying the Agency Category id , Agency Category and Agency Category short name Search for the Agency Category details by specifying Agency Category. 		
Trigger:	Manage Implementation Agency Category		
Pre conditions:	Login by authenticated user		
Post conditions:	Data will be updated successfully.		
Input:	Click on "Manage Implementation Agency Category" and then enter the details & Implementation agency Category details can be searched		

Output:	Changes will be saved successfully		
	 Sharing Type details will be shown 		
Normal Flow:	Actor Actions	System's response	
	• Add a new	 The list will be updated 	
	Implementation Agency	 Search results will be shown 	
	Category		
	• Search for a new		
	Implementation Agency		
	Category		
Alternative Flow:	Actor Actions	Actor Actions	
Exceptional Flow:	Actor Actions	Actor Actions	
	 Searching for a non 	 The system will throw error 	
	existing implementation		
	agency		
Includes:			
other use case id			
UI:	Required		
required/not required			
	1.Ph		
Priority:	High		
Low/medium/high			
Frequency of Use:	Frequent		
Continuous/ frequent/			
medium/ less/ rare			
Business Rules:	The admin has the right to	manage all the master tables to be	
	used throughout the application		
Special Requirements:	Login by the authenticated user		
Assumptions:			
Dependency:			
Notes and Issues:			
l			

4.2.1.23 Manage master table for Special Type Association

Overview: This activity enables the actor to manage master table for Special Type Association

Scope: The actor can

• Add a Special Type Association by specifying the Association id, Association Category and Association Category short name, Association Details.

• Search for the Special Type Association details of the existing sectors by specifying beneficiary type

Use Case ID:	UC_23		
Use Case Name:	Manage master table for Special Type Association		
Feature ID	FEAT _23		
Actors:	Admin		
Stake Holder:			
Description:	 The actor can Add a Special Type Association by specifying the Association id, Association Category and Association Category short name, Association Details. Search for the Special Type Association details by specifying Special Type Association. 		
Trigger:	Manage Special Type Associa	tion	
Pre conditions:	Login by authenticated user		
Post conditions:	Data will be updated successful	ılly.	
Input:	Click on "Manage Special Type Association" and then enter the details & Implementation agency Category details can be searched		
Output:	Changes will be saved successfully		
Normal Flow:	Actor Actions System's response		
	 Add a new Special Type Association Search for a new Special Type Association Details 	 The list will be updated Search results will be shown 	
Alternative Flow:	Actor Actions	Actor Actions	
Exceptional Flow:	Actor Actions	Actor Actions	
	Searching for a non existing The system will throw error Special Type Association		
Includes:			
other use case id			
UI:	Required		
required/not required			
Priority:	High		
Low/medium/high			

Frequency of Use:	Frequent
Continuous/ frequent/ medium/ less/ rare	
Business Rules:	The admin has the right to manage all the master tables to be used throughout the application
Special	Login by the authenticated user
Requirements:	
Assumptions:	
Dependency:	
Notes and Issues:	

4.2.1.24 Manage master table for beneficiary type

Overview: This activity enables the actor to manage master table for beneficiary type

- Add a new beneficiary type by specifying the beneficiary type and Id.
- Search for the beneficiary type details of the existing sectors by specifying beneficiary type

Use Case ID:	UC_24		
Use Case Name:	Manage master table for beneficiary type		
Feature ID	FEAT _24		
Actors:	Admin		
Stake Holder:			
Description:	 The actor can Add a new beneficiary type by specifying the beneficiary type and Id. Search for the beneficiary type details of the existing sectors by specifying beneficiary type 		
Trigger:	Manage beneficiary type		
Pre conditions:	Login by authenticated user		
Post conditions:	Changes will be saved successfully		

Input:	Click on "Manage Beneficiary Type" and then enter the details & Beneficiary type details can be searched for any existing sector		
Output:	Changes will be saved successfullyThe beneficiary type details will be shown		
Normal Flow:	 Actor Actions The list can be updated Add a new beneficiary type by specifying the type of location, beneficiary type name and short name. Search for the beneficiary type details of the existing sectors by specifying beneficiary type. 	System Responses Changes will be saved successfully The beneficiary type details will be shown	
Alternative Flow: Exceptional Flow:	Actor Actions Actor Actions Searching for non existing beneficiary type in the system.	Actor Actions Actor Actions System will throw error.	
Includes: other use case id UI: required/not required	Required		
Priority: Low/medium/high Frequency of Use: Continuous/ frequent/ medium/ less/ rare	High Frequent		
Business Rules: Special Requirements:	 The admin can manage various master tables to be used across the system Only admin is authorised to manage master tables 		
Assumptions: Dependency:			

Notes and Issues:	es:			
-------------------	-----	--	--	--

4.2.1.25 Manage master table for Benefit Types

Overview: This activity enables the actor to manage master table for Benefit Types

- Add a new Benefit Types by specifying the Benefit Types, short name and Id.
- Search for the Benefit Types by specifying the Benefit Types

Use Case ID:	UC_25			
Use Case Name:	Manage master table for Benefit Types			
Feature ID	FEAT _25	FEAT _25		
Actors:	Admin			
Stake Holder:				
Description:	The actor can			
	 Add a new Benefit Types by specifying the Benefit Types, short name and Id. Search for the Benefit Types by specifying the Benefit Types 			
Trigger:	Manage Benefit Types			
Pre conditions:	Login by authenticated user			
Post conditions:	Changes will be saved successfully			
Input:	Click on "Manage Benefit type" and then enter the details & Benefit Types details can be searched			
Output:	 Changes will be saved successfully The Benefit Types details will be shown 			
Normal Flow:	 Actor Actions Add a new Benefit Types by specifying the type of location, Benefit Types name and short name. Search for the Benefit Types details of the existing sectors by specifying Benefit Types. System Responses Changes will be saved successfully The Benefit Types details will be show 			
Alternative Flow:	Actor Actions	Actor Actions		

· - · · -·	1	
Exceptional Flow:	Actor Actions	Actor Actions
	 Searching for non existing 	 System will
	Benefit Types in the	throw error.
	system.	
Includes:		
other use case id		
UI:	Required	
required/not required		
Priority:	High	
Low/medium/high		
Frequency of Use:	Frequent	
Continuous/ frequent/		
medium/ less/ rare		
Business Rules:	 The admin can manage various ma 	aster tables to be
	used across the system	
Special Requirements:	Only admin is authorized to manage m	aster tables
Assumptions:		
Dependency:		
Notes and Issues:		

4.2.1.26 Manage master table for Unit of Measurement

Overview: This activity enables the actor to manage master table for Unit of Measurement

- Add a new Unit of Measurement by specifying the Unit of Measurement, short name and Id.
- Search for the Unit of Measurement by specifying the Unit of Measurement

Use Case ID:	UC_26
Use Case Name:	Manage master table for Unit of Measurement
Feature ID	FEAT_26
Actors:	Admin
Stake Holder:	

Description:	The actor can	
	 Add a new Unit of Measurer of Measurement, short name Search for the Unit of Meas Unit of Measurement 	e and ld.
Trigger:	Manage Unit of Measurement	
Pre conditions:	Login by authenticated user	
Post conditions:	Changes will be saved successfully	
Input:	Click on "Manage Unit of Measurement" and then enter the details & Unit of Measurement details can be searched	
Output:	 Changes will be saved successfully The Unit of Measurement details w 	
Normal Flow:	 Actor Actions Add a new Unit of Measurement by specifying the type of location, Unit of Measurement name and short name. Search for the Unit of Measurement details of the existing sectors by specifying Unit of Measurement. 	 System Responses Changes will be saved successfully The Unit of Measurement details will be shown
Alternative Flow:	Actor Actions	Actor Actions
Exceptional Flow:	Actor Actions	Actor Actions
	 Searching for non existing Unit of Measurement in the system. 	 System will throw error.
Includes:		
other use case id		
UI:	Required	
required/not required		
Priority:	High	
Low/medium/high		

Frequency of Use:	Frequent
Continuous/ frequent/ medium/ less/ rare	
Business Rules:	 The admin can manage various master tables to be used across the system
Special Requirements:	Only admin is authorized to manage master tables
Assumptions:	
Dependency:	
Notes and Issues:	

4.2.1.27 Manage master table for Particulars

Overview: This activity enables the actor to manage master table for Particulars

- Add new Particulars by specifying Particular Name, Particular abbreviation, Theme.
- Search for the Particulars by specifying the Particulars Name

Use Case ID:	UC_27	
Use Case Name:	Manage master table for Unit of Measurement	
Feature ID	FEAT _27	
Actors:	Admin	
Stake Holder:		
Description:	The actor can	
	 Add new Particulars by specifying the parameters declared by specifying Particular Name, Particular abbreviation, Theme. Search for the Particulars by specifying the Particulars Name 	
Trigger:	Manage Particulars	
Pre conditions:	Login by authenticated user	
Post conditions:	Changes will be saved successfully	
Input:	Click on "Manage Particulars" and then enter the details & Particulars details can be searched	
Output:	 Changes will be saved successfully The Particulars details will be shown 	

Normal Flow:	 Actor Actions Add new Particulars by specifying the type Particulars name and short name. Search for the Particulars details of the existing sectors by specifying Particulars 	System Responses Changes will be saved successfully The Particulars details will be shown
Alternative Flow:	Actor Actions	Actor Actions
Exceptional Flow:	Actor Actions	Actor Actions
	 Searching for non existing Particulars in the system. 	 System will throw error.
Includes:		
other use case id		
UI:	Required	
required/not required		
Priority:	High	
Low/medium/high		
Frequency of Use:	Frequent	
Continuous/ frequent/ medium/ less/ rare		
Business Rules:	 The admin can manage various n used across the system 	naster tables to be
Special Requirements:	Only admin is authorized to manage m	aster tables
Assumptions:		
Dependency:		
Notes and Issues:		

4.2.1.28 Manage master table for function head details

Overview: This activity enables the actor to manage master table for function head details

- Add function head details by specifying Function Id, Function Name, Function Head Short Name
- Search for the function head details.

Use Case ID:	UC_28	
Use Case Name:	Manage master table for function he	ad details
Feature ID	FEAT _28	
Actors:	Admin	
Stake Holder:		
Description:	 The actor can Add function head deta Function Id, Function Nam Short Name Search for the function head details name. 	ne, Function Head
Trigger:	Manage function head details	
Pre conditions:	Login by authenticated user	
Post conditions:	Changes will be saved successfully	
Input:	Click on "Manage Function Head" a details & function head details can be	
Output:	 Changes will be saved successfully The function head details will be sh 	
Normal Flow:	 Actor Actions Add a new function head details by specifying the details. Search for the function head details by specifying function head details name. 	System Responses Changes will be saved successfully The function head details will be shown
Alternative Flow:	Actor Actions	Actor Actions
Exceptional Flow:	 Actor Actions Searching for non existing function head details in the system. 	Actor Actions System will throw error.
Includes:		
other use case id		
UI:	Required	
required/not required		
Priority: Low/medium/high	High	

Frequency of Use:	Frequent
Continuous/ frequent/ medium/ less/ rare	
Business Rules:	 The admin can manage various master tables to be used across the system
Special Requirements:	Only admin is authorized to manage master tables
Assumptions:	
Dependency:	
Notes and Issues:	

4.2.1.29 Manage master table for Object head details

Overview: This activity enables the actor to manage master table for Object head details

Scope: The actor can

- Add Object head Details like object head Id , Object head name, Object head short name, object head description
- Search for the Object head details.

Use Case ID:	UC_29	
Use Case Name:	Manage master table for Object head details	
Feature ID	FEAT _29	
Actors:	Admin	
Stake Holder:		
Description:	The actor can	
	 Add Object head Details like object head Id, Object head name, Object head short name, object head description. Search for the Object head details by Object head details name. 	
Trigger:	Manage Object head details	
Pre conditions:	Login by authenticated user	
Post conditions:	Changes will be saved successfully	
Input:	Click on "Manage Object Head" and then enter the details & Object head details can be searched	

NIC

Output:	 Changes will be saved successfully 	,
-	 The Object head details will be sho 	pwn
Normal Flow:	Actor Actions	System
	 Add a new Object head 	Responses
	details by specifying the details.Search for the Object head details by specifying Object head details name.	 saved successfully The Object head details will be shown
Alternative Flow:	Actor Actions	Actor Actions
Exceptional Flow:	Actor Actions	Actor Actions
	 Searching for non existing Object head details in the system. 	 System will throw error.
Includes:		
other use case id		
UI:	Required	
required/not required		
Priority:	High	
Low/medium/high		
Frequency of Use:	Frequent	
Continuous/ frequent/ medium/ less/ rare		
Business Rules:	 The admin can manage various m used across the system 	naster tables to be
Special Requirements:	Only admin is authorized to manage ma	aster tables
Assumptions:		
Dependency:		
Notes and Issues:		

4.2.1.30 Manage Master table for Category (Heads) details

Overview: This activity enables the actor to manage master table for Category (Heads) details

- Add Category (Heads) details like category Id, category name, category short name, category description.
- Search for the Category (Heads) details.

Use Case ID:	UC_30	
Use Case Name:	Manage master table for Category (H	leads) details
Feature ID	FEAT_30	
Actors:	Admin	
Stake Holder:		
Description:	 The actor can Add Category (Heads) of category name, category description. Search for the Category (Heads) details name. 	short name, category
Trigger:	Manage Category (Heads) details	
Pre conditions:	Login by authenticated user	
Post conditions:	Changes will be saved successfully	
Input:	Click on "Manage Head" and then ent (Heads) details can be searched	er the details & Category
Output:	 Changes will be saved successfully The Category (Heads) details will b 	
Normal Flow:	 Actor Actions Add a new Category (Heads) details by specifying the details. Search for the Category (Heads) details by specifying Category (Heads) details name. 	 Changes will be saved successfully The Category (Heads) details will be shown
Alternative Flow:	Actor Actions	Actor Actions
Exceptional Flow:	 Actor Actions Searching for non existing Category (Heads) details in the system. 	Actor Actions System will throw error.
Includes:		
other use case id		
UI: required/not required	Required	
Priority: Low/medium/high	High	

Frequency of Use:	Frequent
Continuous/ frequent/ medium/ less/ rare	
Business Rules:	 The admin can manage various master tables to be used across the system
Special	Only admin is authorized to manage master tables
Requirements:	
Assumptions:	
Dependency:	
Notes and	
Issues:	

4.2.1.31 Manage Master table for Fund Received Type details

Overview: This activity enables the actor to manage master table for Fund Received Type details

- Add Fund Received Type details like Fund Received Id, Fund Received Name, Fund Received Short Name, and Fund Received Description.
- Search for the Fund Received Type details.

Use Case ID:	UC_31	
Use Case Name:	Manage master table for Fund Received Type details	
Feature ID	FEAT _31	
Actors:	Admin	
Stake Holder:		
Description:	 The actor can Add Fund Received Type details like Fund Received Id, Fund Received Name, Fund Received Short Name, and Fund Received Description. Search for the Fund Received Type details by Fund Received Type details name. 	
Trigger:	Manage Fund Received Type details	
Pre conditions:	Login by authenticated user	

Post conditions:	Changes will be saved successfully	
Input:	Click on "Manage Fund Received type" and then enter the details & Fund Received Type details can be searched	
Output:	 Changes will be saved successfully The Fund Received Type details will be shown 	
Normal Flow:	 Actor Actions Add a new Fund Received Type details by specifying the details. Search for the Fund Received Type details by specifying Fund Received Type details name. 	 saved successfully The Fund Received Type details will be shown
Alternative Flow:	Actor Actions	Actor Actions
Exceptional Flow:	 Actor Actions Searching for non existing Fund Received Type details in the system. 	Actor Actions System will throw error.
Includes:		
other use case id		
UI:	Required	
required/not required		
Priority:	High	
Low/medium/high		
Frequency of Use:	Frequent	
Continuous/ frequent/ medium/ less/ rare		
Business Rules:	 The admin can manage various n used across the system 	naster tables to be
Special Requirements:	Only admin is authorized to manage ma	aster tables
Assumptions:		
Dependency:		
Notes and Issues:		

4.2.1.32 Manage master table for Monitoring Frequency (Period) details

Overview: This activity enables the actor to manage master table for Monitoring Frequency (Period) details

- Add Monitoring Frequency (Period) details like Frequency Id, Frequency Value, Frequency (e.g. High/Low/Medium).
- Search for the Monitoring Frequency (Period) details.

Use Case ID:	UC_ 32	
Use Case Name:	Manage master table for Monitor details	ring Frequency (Period)
Feature ID	FEAT _32	
Actors:	Admin	
Stake Holder:		
Description:	 The actor can Add Monitoring Frequen Frequency Id, Frequency High/Low/Medium). Search for the Monitoring by Monitoring Frequency (P 	Value, Frequency (e.g. Frequency (Period) details
Trigger:	Manage Monitoring Frequency(Period)	details
Pre conditions:	Login by authenticated user	
Post conditions:	Changes will be saved successfully	
Input:	Click on "Manage Frequency(Period)" & Monitoring Frequency(Period)details	
Output: Normal Flow:	 Changes will be saved successfully The Monitoring Frequency(Periodshown Actor Actions 	od)details will be System Responses
	 Add a new Monitoring Frequency (Period) details by specifying the details. Search for the Monitoring Frequency (Period) details by specifying Monitoring Frequency (Period) details name. 	 Changes will be saved successfully The Monitoring Frequency(Period)det ails will be shown
Alternative Flow:	Actor Actions	Actor Actions

Eventional Flows	Actor Actions	Actor Actions
Exceptional Flow:	ACIONACIONS	ACION ACTIONS
	 Searching for non existing Monitoring Frequency (Period) details in the system. 	 System will throw error.
Includes:		
other use case id		
UI:	Required	
required/not required		
Priority:	High	
Low/medium/high		
Frequency of Use:	Frequent	
Continuous/ frequent/ medium/ less/ rare		
Business Rules:	 The admin can manage various n used across the system 	naster tables to be
Special Requirements:	Only admin is authorized to manage m	aster tables
Assumptions:		
Dependency:		
Notes and Issues:		

4.2.1.33 Manage master table for Organization Category (Monitoring/Evaluation) details

Overview: This activity enables the actor to manage master table for Organisation Category details

- Add Organization Category (Monitoring/Evaluation) details Organization category Id, Name, Abbreviation
- Search for the Organization Category (Monitoring/Evaluation) details.

Use Case ID:	UC_33
Use Case Name:	Manage master table for Organization Category Monitoring /Evaluation) details
Feature ID	FEAT_33
Actors:	Admin
Stake Holder:	

Description:	The actor can	
		ation Organization Category etails by Organization
Trigger:	Manage Organisation Category(Mon details	nitoring/Evaluation)
Pre conditions:	Login by authenticated user	
Post conditions:	Changes will be saved successfully	
Input:	Click on "Manage Organization Catego and then enter the deta Category(Monitoring/Evaluation)details	ails & Organization
Output:	 Changes will be saved successfully The Category(Monitoring/Evaluation)det 	Organization
Normal Flow:	 Actor Actions Add a new Organization Category (Monitoring/Evaluation) details by specifying the details. Search for the Organization Category (Monitoring/Evaluation) details by specifying Organization Category (Monitoring/Evaluation) details name. 	System Responses Changes will be saved successfully The Organization Category(Monitoring/ Evaluation)details will be shown
Alternative Flow:	Actor Actions	Actor Actions
Exceptional Flow:	Actor Actions	Actor Actions
	 Searching for non existing Organization Category (Monitoring/Evaluation) details in the system. 	 System will throw error.
Includes:		
other use case id		
UI:	Required	
required/not required		

Priority:	High
Low/medium/high	
Frequency of Use:	Frequent
Continuous/ frequent/ medium/ less/ rare	
Business Rules:	 The admin can manage various master tables to be used across the system
Special Requirements:	Only admin is authorized to manage master tables
Assumptions:	
Dependency:	
Notes and Issues:	

4.2.1.34 Manage master table for Methodology

Overview: This activity enables the actor to manage master table for Methodology details

- Add Methodology details like Methodology Id, Type, Name, Short name, Description
- Search for the Methodology

Use Case ID:	UC_34
Use Case Name:	Manage master table for Methodology
Feature ID	FEAT_34
Actors:	Admin
Stake Holder:	
Description:	 The actor can Add Methodology details like Methodology Id, Type, Name, Short name, Description. Search for the Methodology details by Methodology details name.
Trigger:	Manage Methodology details
Pre conditions:	Login by authenticated user
Post conditions:	Changes will be saved successfully

Input:	Click on "Manage Methodology" and then enter the details & Methodology can be searched	
Output:	 Changes will be saved successfully The Methodology will be shown 	
Normal Flow:	 Actor Actions Add a new Methodology details by specifying the details. Search for the Methodology details by specifying Methodology details name. 	saved successfully
Alternative Flow:	Actor Actions	Actor Actions
Exceptional Flow:	 Actor Actions Searching for non existing Methodology in the system. 	Actor Actions System will throw error.
Includes:		
other use case id		
UI:	Required	
required/not required		
Priority:	High	
Low/medium/high		
Frequency of Use:	Frequent	
Continuous/ frequent/ medium/ less/ rare		
Business Rules:	The admin can manage various mused across the system	naster tables to be
Special Requirements:	Only admin is authorized to manage ma	aster tables
Assumptions:		
Dependency:		
Notes and Issues:		

4.2.1.35 Manage master table for Awareness Level

Overview: This activity enables the actor to manage master table for Awareness Level details

Page 311 of 424

- Add Awareness Level details like awareness Id, Awareness Level, Awareness Type.
- Search for the Awareness Level

Use Case ID:	UC_35	
Use Case Name:	Manage master table for Awareness	Level
Feature ID	FEAT _35	
Actors:	Admin	
Stake Holder:		
Description:	The actor can	
	 Add Awareness Level det Awareness Level, Awareness Search for the Awareness L Level details name. 	ss Type.
Trigger:	Manage Awareness Level details	
Pre conditions:	Login by authenticated user	
Post conditions:	Changes will be saved successfully	
Input:	Click on "Manage Awareness level" an Awareness Level can be searched	d then enter the details &
Output:	 Changes will be saved successfully The Awareness Level will be show 	
Normal Flow:	 Actor Actions Add a new Awareness Level details by specifying the details. Search for the Awareness Level details by specifying Awareness Level details name. 	 saved successfully The Awareness Level will be shown
Alternative Flow:	Actor Actions	Actor Actions
Exceptional Flow:	Actor Actions	Actor Actions
	 Searching for non existing Awareness Level in the system. 	 System will throw error.
Includes:		
other use case id		
UI:	Required	
required/not required		

Priority:	High
Low/medium/high	
Frequency of Use:	Frequent
Continuous/ frequent/ medium/ less/ rare	
Business Rules:	The admin can manage various master tables to be used across the system
Special Requirements:	Only admin is authorized to manage master tables
Assumptions:	
Dependency:	
Notes and Issues:	

4.2.1.36 Manage master table for Current Status

Overview: This activity enables the actor to manage master table for Current Status

Scope: The actor can

- Add Current Status against a scheme with the details like Current Status Id, Name, and Short Name.
- Search for the Current Status

Use Case ID:	UC_36	
Use Case Name:	Manage master table for Current Status	
Feature ID	FEAT_36	
Actors:	Admin	
Stake Holder:		
Description:	The actor can	
	 Add Current Status against a scheme with the details like Current Status Id, Name, and Short Name. 	
	 Search for the Current Status by Current Status name. 	
Trigger:	Manage Current Status	
Pre conditions:	Login by authenticated user	
Post conditions:	Changes will be saved successfully	

NIC

Input:	Click on "Manage Current Status" and Current Status can be searched.	d then enter the details &
Output:	 Changes will be saved successfully The Current Status will be shown 	
Normal Flow:	 Actor Actions Add a new Current Status by specifying the Current Status. Search for the Current Status by specifying Current Status name. 	saved successfully
Alternative Flow:	Actor Actions	Actor Actions
Exceptional Flow:	Actor Actions	Actor Actions
	 Searching for non existing Current Status in the system. 	 System will throw error.
Includes:		
other use case id		
UI:	Required	
required/not required		
Priority:	High	
Low/medium/high		
Frequency of Use:	Frequent	
Continuous/ frequent/ medium/ less/ rare		
Business Rules:	The admin can manage various maste across the system	r tables to be used
Special Requirements:	Only admin is authorized to manage ma	aster tables
Assumptions:		
Dependency:		
Notes and Issues:		

4.2.1.37 Manage master table for Evaluation Category

Overview: This activity enables the actor to manage master table for Evaluation Category

Scope: The actor can

• Add Evaluation Category details like Category Id, Category name, Category

Abbreviation,

• Search for the Evaluation Category

Use Case ID:	UC_37	
Use Case Name:	Manage master table for Evaluation	Category
Feature ID	FEAT _37	
Actors:	Admin	
Stake Holder:		
Description:	The actor can	nainat a achanna. Dataile d
	 Add Evaluation Category as Parameters are described in Search for the Evaluation Category name. 	standard framework
Trigger:	Manage Evaluation Category	
Pre conditions:	Login by authenticated user	
Post conditions:	Changes will be saved successfully	
Input:	Click on "Manage Evaluation Categor the details & Evaluation Category can	
Output:	 Changes will be saved successfully The Evaluation Category will be short 	
Normal Flow:	 Actor Actions Add a new Evaluation Category by specifying the Evaluation Category. Search for the Evaluation Category by specifying Evaluation Category name. 	saved successfully The Evaluation Category will be
Alternative Flow:	Actor Actions	Actor Actions
Exceptional Flow:	Actor Actions	Actor Actions
	 Searching for non existing Evaluation Category in the system. 	 System will throw error.
Includes:		
other use case id		
UI:	Required	
required/not required		
Priority:	High	
Low/medium/high		

Frequency of Use:	Frequent
Continuous/ frequent/ medium/ less/ rare	
Business Rules:	The admin can manage various master tables to be used across the system
Special Requirements:	Only admin is authorized to manage master tables
Assumptions:	
Dependency:	
Notes and Issues:	

4.2.1.38 Manage master table for Evaluation Frequency (Period)

Overview: This activity enables the actor to manage master table for Evaluation Frequency (Period)

- Add Evaluation Frequency (Period) details like Frequency Id, Frequency value.
- Search for the Evaluation Frequency(Period)

Use Case ID:	UC_38	
Use Case Name:	Manage master table for Evaluation Frequency (Period)	
Feature ID	FEAT _38	
Actors:	Admin	
Stake Holder:		
Description:	The actor can	
	 Add Evaluation Frequency (Period) details like Frequency Id, Frequency value. Search for the Evaluation Frequency (Period) by Evaluation Frequency (Period) name. 	
Trigger:	Manage Evaluation Frequency(Period)	
Pre conditions:	Login by authenticated user	
Post conditions:	Changes will be saved successfully	
Input:	Click on "Manage Evaluation Frequency(Period)" and then enter the details & Evaluation Frequency(Period) can be searched	
Output:	 Changes will be saved successfully The Evaluation Frequency(Period) will be shown 	

Normal Flow:	 Actor Actions Add a new Evaluation Frequency (Period) by specifying the Evaluation Frequency (Period). Search for the Evaluation Frequency (Period) by specifying Evaluation Frequency (Period) name. 	 saved successfully The Evaluation Frequency(Period) will be shown
Alternative Flow:	Actor Actions	Actor Actions
Exceptional Flow:	Actor Actions	Actor Actions
	 Searching for non existing Evaluation Frequency (Period) in the system. 	 System will throw error.
Includes:		
other use case id		
UI:	Required	
required/not required		
Priority:	High	
Low/medium/high		
Frequency of Use:	Frequent	
Continuous/ frequent/ medium/ less/ rare		
Business Rules:	The admin can manage various maste across the system	r tables to be used
Special Requirements:	Only admin is authorized to manage ma	aster tables
Assumptions:		
Dependency:		
Notes and Issues:		

4.2.1.39 Manage master table for Evaluation Type

Overview: This activity enables the actor to manage master table for Evaluation Type

- Add Evaluation Type details like Evaluation Id, Evaluation Name, and Evaluation Short Name.
- Search for the Evaluation Type

Use Case ID:	UC_ 39	
Use Case Name:	Manage master table for Evaluation	Туре
Feature ID	FEAT _39	
Actors:	Admin	
Stake Holder:		
Description:	The actor can	
	 Add Evaluation Type de Evaluation Name, and Evalu Search for the Evaluation name. 	uation Short Name.
Trigger:	Manage Evaluation Type	
Pre conditions:	Login by authenticated user	
Post conditions:	Changes will be saved successfully	
Input:	Click on "Manage Evaluation Type" a details	and then enter the
Output: Normal Flow:	 Changes will be saved successfully The Evaluation Type will be show Actor Actions Add a new Evaluation Type by specifying the Evaluation Type. Search for the Evaluation Type by specifying Evaluation Type name. 	n System Responses Changes will be saved successfully The Evaluation Type will be shown
Alternative Flow:	Actor Actions	Actor Actions
Exceptional Flow:	 Actor Actions Searching for non existing Evaluation Type in the system. 	Actor Actions System will throw error.
Includes:		
other use case id		
UI:	Required	
required/not required		
Priority: Low/medium/high	High	

Frequency of Use:	Frequent
Continuous/ frequent/ medium/ less/ rare	
Business Rules:	The admin can manage various master tables to be used across the system
Special Requirements:	Only admin is authorized to manage master tables
Assumptions:	
Dependency:	
Notes and Issues:	

4.2.1.40 Manage master table for Levels of Monitoring/Evaluation

Overview: This activity enables the actor to manage master table for Levels of Monitoring/Evaluation

- Add Levels of Monitoring/Evaluation. Detailed Parameters are described in standard framework
- Search for the Levels of Monitoring/Evaluation

Use Case ID:	UC_40	
Use Case Name:	Manage master table for Levels of Monitoring/Evaluation	
Feature ID	FEAT_40	
Actors:	Admin	
Stake Holder:		
Description:	The actor can	
	 Add Levels of Monitoring/Evaluation against a scheme. Detailed Parameters are described in standard framework Search for the Levels of Monitoring/Evaluation by Levels of Monitoring/Evaluation name. 	
Trigger:	Manage Levels of Monitoring/Evaluation	
Pre conditions:	Login by authenticated user	
Post conditions:	Changes will be saved successfully	
Input:	Click on "Manage Levels of Monitoring/Evaluation" and then enter the details & Levels of Monitoring/Evaluation can be searched	

Output:	 Changes will be saved successfully 	
Ouipui.	 The Levels of Monitoring/Evaluatio 	
Normal Flow:	 Actor Actions Add a new Levels of Monitoring/Evaluation by specifying the Levels of Monitoring/Evaluation. Search for the Levels of Monitoring/Evaluation by specifying Levels of Monitoring/Evaluation name. 	System Responses Changes will be saved successfully The Levels of Monitoring/Evaluation will be shown
Alternative Flow:	Actor Actions	Actor Actions
Exceptional Flow:	Actor Actions	Actor Actions
	 Searching for non existing Levels of Monitoring/Evaluation in the system. 	 System will throw error.
Includes:		
other use case id		
UI:	Required	
required/not required		
Priority:	High	
Low/medium/high		
Frequency of Use:	Frequent	
Continuous/ frequent/		
medium/ less/ rare		
Business Rules:	The admin can manage various n used across the system	naster tables to be
Special Requirements:	Only admin is authorized to manage ma	aster tables
Assumptions:		
Dependency:		
Notes and Issues:		

4.2.1.41 Manage master table for Caste

Overview: This activity enables the actor to manage master table for Caste **Scope**: The actor can

- Add Caste details like Caste Id, Caste Name, Caste Short Name, Caste Type
- Search for the Caste

Use Case ID:	UC_41	
Use Case Name:	Manage master table for Caste	
Feature ID	FEAT _41	
Actors:	Admin	
Stake Holder:		
Description:	The actor can	
	 Add Caste details like Cast Short Name, Caste Type Search for the Caste by Cast 	
Trigger:	Manage Caste	
Pre conditions:	Login by authenticated user	
Post conditions:	Changes will be saved successfully	
Input:	Click on "Manage Caste" and then Caste can be searched in existing	
Output:	 Changes will be saved successfully The Caste will be shown 	
Normal Flow:	 Actor Actions Add a new Caste by specifying the Caste. Search for the Caste by specifying Caste name. 	 Changes will be accord accordently.
Alternative Flow:	Actor Actions	Actor Actions
Exceptional Flow:	Actor Actions	Actor Actions
	 Searching for non existing Caste in the system. 	 System will throw error.
Includes:		
other use case id		
UI:	Required	
required/not required		
Priority:	High	
Low/medium/high		
Frequency of Use:	Frequent	
Continuous/ frequent/ medium/ less/ rare		

Business Rules:	The admin can manage various master tables to be used across the system
Special Requirements:	Only admin is authorized to manage master tables
Assumptions:	
Dependency:	
Notes and Issues:	

4.2.1.42 Manage master table for Farmer Type

Overview: This activity enables the actor to manage master table for Farmer Type

- Add Farmer Type details like Farmer Type Id, Farmer Type Name, Description
- Search for the Farmer Type

Use Case ID:	UC_42
Use Case Name:	Manage master table for Farmer Type
Feature ID	FEAT _42
Actors:	Admin
Stake Holder:	
Description:	The actor can
	 Add Farmer Type details like Farmer Type Id, Farmer Type Name, Description
	 Search for the Farmer Type by Farmer Type name.
Trigger:	Manage Farmer Type
Pre conditions:	Login by authenticated user
Post conditions:	Changes will be saved successfully
Input:	Click on "Manage Farmer Type" and then enter the details & Farmer Type can be searched
Output:	Changes will be saved successfullyThe Farmer Type will be shown

Normal Flow:	 Actor Actions Add a new Farmer Type by specifying the Farmer Type . Search for the Farmer Type by specifying Farmer Type name. 	saved successfully The Farmer Type will be shown
Alternative Flow:	Actor Actions	Actor Actions
Exceptional Flow:	Actor Actions	Actor Actions
	 Searching for non existing Farmer Type in the system. 	 System will throw error.
Includes:		
other use case id		
UI:	Required	
required/not required		
Priority:	High	
Low/medium/high		
Frequency of Use:	Frequent	
Continuous/ frequent/ medium/ less/ rare		
Business Rules:	The admin can manage various master tables to be used across the system	
Special Requirements:	Only admin is authorized to manage master tables	
Assumptions:		
Dependency:		
Notes and Issues:		

4.2.1.43 Manage master table for Educational Qualification

Overview: This activity enables the actor to manage master table for Educational Qualification

- Add Educational Qualification Class, School Name, Board, Graduation, Year, and College, Optional.
- Search for the Educational Qualification

Use Case ID:	UC_43		
Use Case Name:	Manage master table for Educational Qualification		
Feature ID	FEAT_43		
Actors:	Admin		
Stake Holder:			
Description:	 The actor can Add Educational Qualification Class, School Name, Graduation, Year, Year of pass out, Board, College, Optional. Search for the Educational Qualification by Educational Qualification name. 		
Trigger:	Manage Educational Qualification		
Pre conditions:	Login by authenticated user		
Post conditions:	Changes will be saved successfully		
Input:	Click on "Manage Educational Qualification" and then enter the details & Educational Qualification can be searched		
Output:	 Changes will be saved successfully The Educational Qualification will be shown 		
Normal Flow:	 Actor Actions Add a new Educational Qualification by specifying the Educational Qualification Search for the Educational Qualification by specifying Educational Qualification name. 	 The Educational Qualification will 	
Alternative Flow:	Actor Actions	Actor Actions	
Exceptional Flow:	 Actor Actions Searching for non existing Educational Qualification in the system. 	Actor Actions System will throw error. 	
Includes:			
other use case id			
UI: required/not required	Required		
Priority: Low/medium/high	High		

Frequency of Use:	Frequent
Continuous/ frequent/ medium/ less/ rare	
Business Rules:	The admin can manage various master tables to be used across the system
Special Requirements:	Only admin is authorized to manage master tables
Assumptions:	
Dependency:	
Notes and Issues:	

4.2.1.44 Manage master table for designations

Overview: This activity enables the actor to manage master table for designations

Scope: The actor can

- Add a new designation by specifying the type of Department, Division, designation name and short name.
- Search for the designation details of the existing sectors by specifying designation

Use Case ID:	UC_44	
Use Case Name:	Manage master table for designations	
Feature ID	FEAT _44	
Actors:	Admin	
Stake Holder:		
Description:	The actor can	
	 Add a new designation by specifying the Department, Division, designation name and short name. Search for the designation details of the existing sectors by specifying designation. 	
Trigger:	Manage designations	
Pre conditions:	Login by authenticated user	
Post conditions:	Changes will be saved successfully	
Input:	Click on "Manage Designation" and then enter the details & Designation details can be searched for any existing Designation	
Output:	 Changes will be saved successfully The designation details will be shown 	

Normal Flow:	 Actor Actions The list can be updated Add a new designation by specifying the type of location, designation name and short name. Search for the designation details of the existing designations by specifying designation. 	System Responses Changes will be saved successfully The designation details will be shown
Alternative Flow:	Actor Actions	Actor Actions
Exceptional Flow:	Actor Actions	Actor Actions
	 Searching for non existing designation in the system. 	 System will throw error.
Includes:		
other use case id		
UI:	Required	
required/not required		
Priority:	High	
Low/medium/high		
Frequency of Use:	Frequent	
Continuous/ frequent/ medium/ less/ rare		
Business Rules:	The admin can manage various maste the system	r tables to be used across
Special Requirements:	Only admin is authorised to manage m	aster tables
Assumptions:		
Dependency:		
Notes and Issues:		

4.2.1.45 Manage access level control

Overview: This activity enables the actor to manage access level control

Scope: The actor can define the access level rights for various users by specifying the employee details, Read/ write rights for the reports and forms.

Use Case ID:	UC_45		
Use Case Name:	Manage Access level rights		
Feature ID	FEAT _45		
Actors:	Admin		
Stake Holder:			
Description:	The actor can define the access level rights for various users by specifying the employee details, Read/ write rights for the reports and forms.		
Trigger:	Manage Access level rights		
Pre conditions:	Login by authenticated user		
Post conditions:	The specific user will be granted with th	ne rights	
Input:	 Submit the access level control revoke, Deny, block. 	form with grant,	
Output:	The specific user will be granted with	th the rights	
Normal Flow:	 Actor Actions Define the access level rights for various users by specifying the employee details, Read/ write rights for the reports and forms. 	System Responses The specific user will be granted with the rights	
Alternative Flow:	Actor Actions	Actor Actions	
Exceptional Flow:	Actor Actions Actor Actions		
	 Mandatory fields not filled 	 System will throw error. 	
Includes: other use case id			
UI: required/not required	Required		
Priority:	High		
Low/medium/high			
Frequency of Use: Continuous/ frequent/ medium/ less/ rare	Frequent		
Business Rules:	The admin can define the access level control rights for the various users		
Special Requirements:	Only admin is authorized to define the accessibility rights		

Assumptions:	
Dependency:	
Notes and Issues:	

4.2.1.46 Create scheme

Overview: This activity enables the actor to create scheme

Scope: The actor can create a scheme by specifying essentials details like Type, nature, Year of commencement, Share, Department, Eligibility criteria, area of coverage etc.

Use Case ID:	UC_46		
Use Case Name:	Create scheme	Create scheme	
Feature ID	FEAT_46	FEAT_46	
Actors:	Higher level agency (Centre or state)		
Stake Holder:			
Description:	details like Type, nature, Year o	The actor can create a scheme by specifying essentials details like Type, nature, Year of commencement, Share, Department, Eligibility criteria, area of coverage etc.	
Trigger:	Create scheme		
Pre conditions:	Login by authenticated user	Login by authenticated user	
Post conditions:	Scheme will be created and an alert will be generated for the related authorities		
Input:	 Create a new scheme. Forms will open as per the actor's selection of category of the schemes. If Category 1 then following <u>Parameters</u> will be filled. If Category 2 then following <u>Parameters</u> will be filled. If Category 3 then following <u>Parameters</u> will be filled. 		
Output:	 Changes will be saved in database successfully & data will be used for MIS & Report generations. 		
Normal Flow:	Actor Actions Actor will login with their credentials and open the form for creation as per the selection of category and fills up the submit form accordingly.	System Responses Scheme will be created	
Alternative Flow:	Actor Actions	Actor Actions	

Exceptional Flow:	Actor Actions	Actor Actions
	 Mandatory fields not filled 	 System will throw error.
Includes:	No Other use case will be included	
other use case id		
UI:	Required	
required/not required		
Priority:	High	
Low/medium/high		
Frequency of Use:	Frequent	
Continuous/ frequent/ medium/ less/ rare		
Business Rules:	 As soon as the scheme is created successfully an alert is raised for the related authorities informing them about the creation of the scheme 	
Special Requirements:	Only authorized user can create the scheme and only related authorities can view the raised alerts	
Assumptions:	Login by authenticated user	
Dependency:	No Dependency	
Notes and Issues:	For more details see standard framew	vork

4.2.1.47 Create sub scheme

Overview: This activity enables the actor to create sub scheme

Scope: The actor can create a sub scheme by specifying essentials details like Scheme under which it is created as a sub scheme, Eligibility criteria, area of coverage etc.

Use Case ID:	UC_47	
Use Case Name:	Create sub scheme	
Feature ID	FEAT _47	
Actors:	Higher level agency (Centre or state)	
Stake Holder:		
Description:	The actor can create a sub scheme by specifying essentials details like Scheme under which it is created as a sub scheme, Eligibility criteria, area of coverage etc.	
Trigger:	Create sub scheme	

Pre conditions:	Login by authenticated user. Scheme should be created first.	
Post conditions:	Sub scheme will be created and an alert will be generated for the related authorities	
Input:	 Create a new Sub scheme. Form will open as per the actor's selection for the creation of sub scheme. If Category 1 then following <u>Parameters</u> will be filled. If Category 2 then following <u>Parameters</u> will be filled. If Category 3 then following <u>Parameters</u> will be filled. 	
Output:	 Changes will be saved successfull MIS and Report Generations. 	y into database for
Normal Flow:	Actor Actions Actor will login with their credentials respectively, to reach this module actor must complete the scheme creation module first, after the completion of scheme user can create sub scheme by filling all the parameters and saving it.	System Responses Sub scheme will be created under the specified scheme
Alternative Flow:	Actor Actions Actor Actions	
Exceptional Flow:	Actor ActionsMandatory fields not filled	Actor Actions System will throw error.
Includes:	UC_46	
other use case id		
UI: required/not required	Required	
Priority: Low/medium/high	High	
Frequency of Use: Continuous/ frequent/ medium/ less/ rare	Frequent	
Business Rules:	 As soon as the sub scheme is created successfully an alert is raised for the related authorities informing them about the creation of the sub scheme 	
Special Requirements:	Only authorized user can create the sub scheme and only related authorities can view the raised alerts	

Assumptions:	Login by authenticated user
Dependency:	Sub scheme can only be created if the scheme exists as sub scheme is always defined under a scheme
Notes and Issues:	For more details see standard framework

4.2.1.48 Create Component

Overview: This activity enables the actor to create a component

Scope: The actor can create a Component by specifying essentials details like Scheme/ Sub scheme under which it is created as a Component, Eligibility criteria, area of coverage etc.

Use Case ID:	UC_48	
Use Case Name:	Create Component	
Feature ID	FEAT _48	
Actors:	Higher level agency (Centre or state)	
Stake Holder:		
Description:	The actor can create a Component by specifying essentials details like Scheme/ Sub scheme under which it is created as a Component, Eligibility criteria, area of coverage etc.	
Trigger:	Create Component	
Pre conditions:	Login by authenticated user	
Post conditions:	Component will be created and an alert will be generated for the related authorities	
Input:	 Create a new Component. Forms will open as per the actor's selection for the creation of Component. If Category 1 then following <u>Parameters</u> will be filled. If Category 2 then following <u>Parameters</u> will be filled. If Category 3 then following <u>Parameters</u> will be filled. 	
Output:	 Changes will be saved successfully 	

Normal Flow:	Actor Actions Actor will login with their credentials respectively, to reach this module actor must complete the scheme & Sub Scheme creation module first, after the completion of scheme & Sub Scheme user can create Component by filling all the parameters and saving it.	System Responses Component will be created under the specified scheme
Alternative Flow:	Actor Actions	Actor Actions
Exceptional Flow:	Actor Actions	Actor Actions
	 Mandatory fields not filled 	 System will throw error.
Includes:	UC_46 & UC_47	
other use case id		
UI:	Required	
required/not required		
Priority:	High	
Low/medium/high		
Frequency of Use:Continuous/ frequent/ medium/ less/ rare	Frequent	
Business Rules:	 As soon as the Component is created successfully an alert is raised for the related authorities informing them about the creation of the Component 	
Special	Only authorized user can create the Component and only	
Requirements:	related authorities can view the raised alerts	
Assumptions:	Login by authenticated user	
Dependency:	Component can only be created if the scheme exists as Component is always defined under a scheme	
Notes and Issues:	For more details see standard framework	

4.2.1.49 Create Sub Component

Overview: This activity enables the actor to create a Sub Component

Scope: The actor can create a Sub Component by specifying essentials details like Scheme/ Sub scheme under which it is created as a Sub Component, Eligibility criteria, area of coverage etc.

Use Case ID:	UC_49	
Use Case Name:	Create Sub Component	
Feature ID	FEAT_49	
Actors:	Higher level agency (Centre or state)	
Stake Holder:		
Description:	The actor can create a Sub Component by specifying essentials details like Scheme/ Sub scheme/ Component under which it is created as a Sub Component, Eligibility criteria, area of coverage etc. For more details see standard framework.	
Trigger:	Create Sub Component	
Pre conditions:	Login by authenticated user	
Post conditions:	Sub Component will be created and an a the related authorities	lert will be generated for
Input:	 Create a new Sub Component. Formathe actor's selection for the creation of If Category 1 then following I filled. If Category 2 then following I filled. If Category 3 then following I filled. 	Sub Component. Parameters will be Parameters will be
Output:	Changes will be saved successfully	
Normal Flow:	Actor Actions Actor will login with their credentials respectively; to reach this module actor must complete the scheme, Sub Scheme & Component creation module first, after the completion of scheme Sub Scheme & Component user can create Sub Component by filling all the parameters and saving it.	System Responses Sub Component will be created under the specified scheme
Alternative Flow:	Actor Actions	Actor Actions
Exceptional Flow:	Actor ActionsMandatory fields not filled	Actor Actions System will throw error.
Includes:	UC_46, UC_47 & UC_48	
other use case id		
UI: required/not required	Required	

Priority: Low/medium/high	High	
Low/mediam/nigh		
Frequency of Use:	Frequent	
Continuous/ frequent/		
medium/ less/ rare		
Business Rules:	 As soon as the Sub Component is created successfully an alert is raised for the related authorities informing them about the creation of the Sub Component 	
Special Requirements:	Only authorized user can create the Sub Component and only	
	related authorities can view the raised alerts	
Assumptions:	Login by authenticated user	
Dependency:	Sub Component can only be created if the scheme exists as Sub	
	Component is always defined under a scheme	
Notes and Issues:	For more details see standard framework	

4.2.1.50 Create Activity

Overview: This activity enables the actor to create an activity

Scope: The actor can create a Activity by specifying essentials details like Scheme/ Sub scheme under which it is created as a Component, Eligibility criteria, area of coverage etc.

Use Case ID:	UC_50
Use Case Name:	Create Activity
Feature ID	FEAT _50
Actors:	Higher level agency (Centre or state)
Stake Holder:	
Description:	The actor can create an activity by specifying essentials details like Scheme/ Sub scheme, component under which it is created as a Activity, Eligibility criteria, area of coverage etc. For more details see standard framework
Trigger:	Create Activity
Pre conditions:	Login by authenticated user
Post conditions:	Activity will be created and an alert will be generated for the related authorities

Input:	Create a new Activity. Forms will	open as per the
	actor's selection for the creation of Activity.	
	• If Category 1 then following Parameters will be	
	filled.	
	 If Category 2 then please Category 2 doesn't contain 	•
	 If Category 3 then follow 	• ·
	(Note: - Category 3 doesn't	• –
Output:	Changes will be saved successfully	
Normal Flow:	Actor Actions	System
	Actor will login with their credentials	Responses
	respectively; to reach this module actor must complete the scheme, Sub Scheme, Component & Sub	Activity will be created under the specified scheme
	Component creation module first, after the completion of scheme Sub	
	Scheme, Component & Sub Component user can create Activity by	
	filling all the parameters and saving it.	
Alternative Flow:	Actor Actions	Actor Actions
Exceptional Flow:	Actor Actions	Actor Actions
	 Mandatory fields not filled 	 System will throw error.
Includes:	UC_46, UC_47, UC_48 & UC_49	
other use case id		
UI:	Required	
required/not required		
Priority:	High	
Low/medium/high		
Frequency of Use:	Frequent	
Continuous/ frequent/ medium/ less/ rare		
Business Rules:	As soon as the Activity is created succe for the related authorities informing the the Activity	
Special Requirements:	Only authorized user can create the authorities can view the raised alerts	Activity and only related
Assumptions:	Login by authenticated user	
Dependency:	Activity can only be created if the sch always defined under a scheme	eme exists as Activity is

Notes and Issues:	For more details see standard framework

4.2.1.51 Create Project

Overview: This Project enables the actor to create a Project

Scope: The actor can create a Project by specifying essentials details like Scheme/ Sub scheme under which it is created as a Component, Eligibility criteria, area of coverage etc.

Use Case ID:	UC_51	
Use Case Name:	Create Project	
Feature ID	FEAT _51	
Actors:	Higher level agency (Centre or state)	
Stake Holder:		
Description:	The actor can create a Project by spe like Scheme/ Sub scheme, Componer which it is created as a Project, E coverage etc. For more details see star	nt, Sub component under ligibility criteria, area of
Trigger:	Create Project	
Pre conditions:	Login by authenticated user	
Post conditions:	Project will be created and an alert w related authorities	vill be generated for the
Input:	Submit Create Project form with the parameters	
Output:	 Changes will be saved successfully 	,
Normal Flow:	Actor ActionsActor will login with their credentials respectively; to reach this module actor must complete the scheme, Sub Scheme, Component & Sub Component creation module first, after the completion of scheme Sub Scheme, Component & Sub Scheme, Component & Sub Component user can create Project by filling all the parameters and saving it.	 Project will be created under the specified scheme
Alternative Flow:	Actor Actions	Actor Actions
Exceptional Flow:	Actor ActionsMandatory fields not filled	Actor Actions System will throw error.
Includes: other use case id	UC_46, UC_47, UC_48 and UC_49	

UI:	Required
required/not required	
Priority:	High
Low/medium/high	
Frequency of Use:	Frequent
Continuous/ frequent/ medium/ less/ rare	
Business Rules:	 As soon as the Project is created successfully an alert is raised for the related authorities informing them about the creation of the Project
Special Requirements:	Only authorized user can create the Project and only related authorities can view the raised alerts
Assumptions:	Login by authenticated user
Dependency:	Project can only be created if the scheme exists as Project is always defined under a scheme, its project based
Notes and Issues:	For more details see standard framework

4.2.1.52 Create Association of Type of Assistance with Activity/Project and list of Particulars

Overview: This Association of Type of Assistance with Activity/Project and list of Particulars enables the actor to create a Association of Type of Assistance with Activity/Project and list of Particulars

Scope: The actor can create a Association of Type of Assistance with Activity/Project and list of Particulars by specifying essentials details like Scheme/ Sub scheme under which it is created as a Component, Eligibility criteria, area of coverage etc.

Use Case ID:	UC_52
Use Case Name:	Create Association of Type of Assistance with Activity/Project and list of Particulars
Feature ID	FEAT _52
Actors:	Higher level agency (Centre or state)
Stake Holder:	

Description:	The actor can create an Association of Type of Assistance with Activity/Project and list of Particulars by specifying essentials details like Scheme/ Sub scheme, Component, Sub component under which it is created as an Association of Type of Assistance with Activity/Project and list of Particulars, Eligibility criteria, area of coverage etc. For more details see standard framework	
Trigger:	Create Association of Type of Activity/Project and list of Particulars	Assistance with
Pre conditions:	Login by authenticated user	
Post conditions:	Association of Type of Assistance with Particulars will be created and an alert related authorities	
Input:	 Submit Create Association of Type Activity/Project and list of <u>Particul</u> Parameters like <u>Activity</u> / <u>Proje</u> <u>Assistance</u>. 	<u>ars</u> form with the
Output:	 Changes will be saved successfully MIS and Report Generation. 	into databases for
Normal Flow:	Actor Actions Submit Create Association of Type of Assistance with Activity/Project and list of Particulars form	System Responses Association of Type of Assistance with Activity/Project and list of Particulars will be created under the specified scheme
Alternative Flow:	Actor Actions	Actor Actions
Exceptional Flow:	Actor ActionsMandatory fields not filled	Actor Actions System will throw
Includes:	No Other Use Case is included	error.
other use case id		
UI:	Required	
required/not required		
Priority:	High	
Low/medium/high		
Frequency of Use:	Frequent	
Continuous/ frequent/ medium/ less/ rare		

Business Rules:	As soon as the Association of Type of Assistance with Activity/Project and list of Particulars is created successfully an alert is raised for the related authorities informing them about the creation of the Association of Type of Assistance with Activity/Project and list of Particulars
Special Requirements:	Only authorized user can create the Association of Type of Assistance with Activity/Project and list of Particulars and only related authorities can view the raised alerts
Assumptions:	Login by authenticated user
Dependency:	Association of Type of Assistance with Activity/Project and list of Particulars can only be created if the scheme exists as Association of Type of Assistance with Activity/Project and list of Particulars & is always defined under a scheme, its Association of Type of Assistance with Activity/Project and list of Particulars based
Notes and Issues:	For more details see standard framework

4.2.1.53 Target setting

Overview: This activity enables the actor to define the targets for various activities

Scope: The actor can define the physical and financial targets for activities by specifying the scheme /sub scheme, component and few other details.

The targets are defined by the higher level agency which serves as target for the lower level agencies under it. Further these lower level agencies can define the targets for the implementation agencies under it (if any) such that the upper limit defined can never be exceeded.

Use Case ID:	UC_53
Use Case Name:	Target setting
Feature ID	FEAT _53
Actors:	Higher level agency (Centre or state)
Stake Holder:	

Description:

Trigger:

Input:

Pre conditions:

Post conditions:

The actor can define the physical and financial targets for activities by specifying the scheme /sub scheme, component and few other details.
The targets are defined by the higher level agency which serves as target for the lower level agencies under it. Further these lower level agencies can define the targets for the implementation agencies under it (if any) such that the upper limit defined can never be exceeded.
Setting physical and financial targets
Login by authenticated user
The targets
 Submit physical and financial targets form. Target setting from higher to lower level will be done by entering data in specific parameters given as follow:- If Category 1 is chosen – <u>Physical vs. Financial</u>, <u>Physical Vs Financial- Set target</u>. If Category 2 is chosen - <u>Project Base Monitoring-</u>

• Il Oalegoly 2 is chosen - Toject Dase Monitoring-
Set Target
• If Category 3 is chosen - Object Head wise- Set
target

Output:	 Alerts will be raised for the related authorized and data will be stored into database for MIS and Report Generation. 		
Normal Flow:	Actor Actions Submit physical and financial targets form as per the category is chosen	System Responses Alerts will be raised for the related authorized	
Alternative Flow:	Actor Actions	Actor Actions	

Exceptional Flow:	Actor Actions	Actor Actions
	 Mandatory fields not filled Upper limit violation in case of physical and financial targets defined by the higher level agency. 	 System will throw error.
Includes:	No other Use Case	
other use case id		
UI:	Required	
required/not required		
Priority:	High	
Low/medium/high		
Frequency of Use:	Frequent	
Continuous/ frequent/ medium/ less/ rare		

Business Rules:	The targets are defined by the higher level agency which serves as target for the lower level agencies under it. Further these lower level agencies can define the targets for the implementation agencies under it (if any) such that the upper limit defined can never be exceeded.	
Special Requirements:		
Assumptions:	Login by authenticated user	
Dependency:	Scheme for which the target setting is being done must exist	
Notes and Issues:		

4.2.1.54 Achievements

Overview: This activity enables the actor to define the Achievements s for various activities

Scope: The actor can define the physical and financial Achievements s for activities by specifying the scheme /sub scheme, component and few other details.

The Achievements are defined by the higher level agency which serves as Achievements for the lower level agencies under it. Further these lower level agencies can define the Achievements s for the implementation agencies under it (if any) such that the upper limit defined can never be exceeded.

Use Case ID:	UC_54
Use Case Name:	Achievements
Feature ID	FEAT _54
Actors:	Higher level agency (Centre or state)
Stake Holder:	
Description:	The actor can define the physical and financial Achievements s for activities by specifying the scheme /sub scheme, component and few other details. See standard framework for full details. The Achievements are defined by the higher level agency which serves as Achievements for the lower level agencies under it. Further these lower level agencies can define the Achievements for the implementation agencies under it (if any) such that the upper limit defined can never be exceededSee Standard framework for more details.
Trigger:	Setting physical and financial Achievements

Pre conditions:	Login by authenticated user and credential will be checked too.		
Post conditions:	The Achievements are submitted as per the given targets.		
Input:	 Submit physical and financial Achievements form by the lower level to higher level If Category 1 is chosen -<u>Physical Vs Financial-Submitting Achievement</u> If Category 2 is chosen - <u>Project Base Monitoring-Get Achievement</u> If Category 3 is chosen - <u>Object Head wise - Submitting Achievement</u> 		
Output:	 Alerts will be raised for the related a 	authorized	
Normal Flow:	Actor Actions Submit physical and financial Achievements s form as per the category is chosen, data will be stored into the database by saving it	System Responses Alerts will be raised for the related authorized	
Alternative Flow:	Actor Actions	Actor Actions	
Exceptional Flow:	 Actor Actions Mandatory fields not filled Upper limit violation in case of physical and financial Achievements s defined by the higher level agency. 	Actor Actions System will throw error. 	
Includes:	No other Use case included		
other use case id			
UI:	Required		
required/not required			
Priority:	High		
Low/medium/high			
Frequency of Use:	Frequent		
Continuous/ frequent/ medium/ less/ rare	·		
Business Rules:	The Achievements are defined by the higher level agency which serves as Achievements for the lower level agencies under it. Further these lower level agencies can define the Achievements s for the implementation agencies under it (if any) such that the upper limit defined can never be exceeded.		
Special Requirements:			
Assumptions:	Login by authenticated user		

Dependency:	Scheme for which the Achievements is being done must exist
Notes and Issues:	

4.2.1.55 Manage the Work Progress

Overview: This activity enables the actor to manage the work progress

Scope: The actor can manage the work progress by specifying the scheme/ sub scheme/ component, work assigned, work description, budget allocated, expenditure, work progress and few other details.

Use Case ID:	UC_ 55		
Use Case Name:	Manage the work progress		
Feature ID	FEAT _55		
Actors:	Lower level agency (State and district)		
Stake Holder:			
Description:	The actor can manage the work progress by specifying the scheme/ sub scheme/ component, work assigned, work description, budget allocated, expenditure, work progress and few other details.		
Trigger:	Manage the work progress		
Pre conditions:	Login by authenticated user		
Post conditions:	The work progress will automatically raise an alert for the related authorities		
Input:	 Submit work progress form which will be having parameters. 		
Output:	 Will automatically raise an alert for the related authorities 		
Normal Flow:	Actor Actions	System Responses	
	Actor fills the all the parameters and parameters will be checked by the validation techniques and at the end Submit work progress form.	Alerts will be raised for the related authorities	
Alternative Flow:	Actor Actions	Actor Actions	
Exceptional Flow:	Actor Actions	Actor Actions	
	 Mandatory fields not filled 	 System will throw error. 	

Includes:	No other use case
other use case id	
UI:	Required
required/not required	
Priority:	High
Low/medium/high	
Frequency of Use:	Frequent
Continuous/ frequent/ medium/ less/ rare	
Business Rules:	The moment work progress is submitted by the implementation agency an alert is raised informing the related authorities about it
Special Requirements:	
Assumptions:	Login by authenticated user
Dependency:	Scheme for which the fund is being released must exist
Notes and Issues:	

4.2.1.56 Search beneficiary details

Overview: This activity enables the actor to manage beneficiary details

Scope: The actor can perform a search against any beneficiary. The search can be performed by specifying the beneficiary which will provide the personal details of the beneficiary and the details of the availed benefits details till date.

Use Case ID:	UC_56
Use Case Name:	Search beneficiary details
Feature ID	FEAT_56
Actors:	Higher level agency and Lower level agency (Centre, State and district)
Stake Holder:	
Description:	The actor can perform a search against any beneficiary. The search can be performed by specifying the beneficiary_Id, Application_Id, Registrations_Id which will provide the personal details of the beneficiary and the details of the availed benefits details till date.
Trigger:	Search beneficiary details

Pre conditions:	Login by authenticated user		
Post conditions:	Beneficiary details will be shown		
Input:	 Enter <u>Beneficiary Id</u>, <u>Registration Id</u> 	, Application_Id	
Output:	 Beneficiary details will be shown 		
Normal Flow:	Actor Actions Enter Beneficiary Id, Registration_Id & Application_Id then press the search button , search result will be shown.	-	
Alternative Flow:	Actor Actions	Actor Actions	
Exceptional Flow:	Actor Actions	Actor Actions	
	 Beneficiary Id, Registration_Id & Application_Id not valid 	 System will throw error. 	
Includes:	No other Use Case		
other use case id			
UI:	Required		
required/not required			
Priority:	High		
Low/medium/high			
Frequency of Use:	Frequent		
Continuous/ frequent/ medium/ less/ rare			
Business Rules:	The search will provide the personal details of the beneficiary and the details of the availed benefits details till date and will thus help in tracking the benefits duplication if any.		
Special Requirements:	Search engine optimization must be attaining in this module.		
Assumptions:	Login by authenticated user		
Dependency:	Search module and this special module will work together		
Notes and Issues:	Advance search will be done here		

4.2.1.57 Search Perform Beneficiary

Overview: This Perform Beneficiary Search enables the actor to Search a Perform Beneficiary

Scope: The actor can Search a Perform Beneficiary by specifying essentials details like Scheme/ Sub scheme under which it is searched as a Component, Eligibility criteria, area of coverage etc.

Use Case ID:	UC_57		
Use Case Name:	Search Perform Beneficiary		
Feature ID	FEAT _57		
Actors:	Higher level agency (Centre or state))	
Stake Holder:			
Description:	The actor can Search a Perform Beneficiary by specifying essentials details like Scheme/ Sub scheme, Component, Sub component under which it is Searched as a Perform Beneficiary Search, Eligibility criteria, area of coverage etc. For more details see standard framework		
Trigger:	Search Perform Beneficiary	Search Perform Beneficiary	
Pre conditions:	Login by authenticated user		
Post conditions:	Beneficiary will be Searched and an alert will be generated for the related authorities		
Input:	Submit Search Perform Beneficiary Search form with the parameters and advance search can be done with the parameters1.		
Output:	Changes will be saved successfully into the database for MIS and Report Generation.		
Normal Flow:	Actor Actions	System Responses	
	Actor Logins with their Credentials and can perform beneficiary related search, the search can be performed with Advance mode. Press the search button and result set will be shown.	Perform Beneficiary Search will be Searched under the specified scheme	
Alternative Flow:	Actor Actions	Actor Actions	
Exceptional Flow:	Actor Actions	Actor Actions	
	 Mandatory fields not filled 	 System will throw error. 	
Includes:	No other Use Case		
other use case id			

UI:	Required
required/not required	
Priority:	High
Low/medium/high	
Frequency of Use:	Frequent
Continuous/ frequent/ medium/ less/ rare	
Business Rules:	As soon as they Perform Beneficiary Search is Searched successfully an alert is raised for the related authorities informing them about the creation of the Perform Beneficiary Search
Special Requirements:	Only authorized user can Search the Perform Beneficiary Search and only related authorities can view the raised alerts. Search Engine optimization must be done.
Assumptions:	Login by authenticated user
Dependency:	Perform Beneficiary Search can only be Searched if the scheme exists as Perform Beneficiary Search is always defined under a scheme
Notes and Issues:	For more details see standard framework

4.2.1.58 View available schemes/benefits

Overview: This activity enables the actor to view the list of all available schemes / benefits

Scope: The actor can view the list of all available schemes / benefits. This can be done either by visiting the portal or through SMS.

Through portal:

- By simply visiting the portal and clicking on the view available schemes option.
- He can even customize his search by specifying his location and type of farmer he is.

Through SMS:

• It can be done by sending an appropriate message format (with location) asking for scheme information. The relevant information will be sent via SMS.

Use Case ID:	UC_58
Use Case Name:	View available schemes/benefits
Feature ID	FEAT _58
Actors:	Framer

Stake Holder:		
Description:	 The actor can view the list of all available schemes / benefits. This can be done either by visiting the portal or through SMS. Through portal: By simply visiting the portal and clicking on the view available schemes option. He can even customize his search by specifying his location and type of farmer he is. Through SMS: 	
	 It can be done by sending an appropriate message format (with location) asking for scheme information. The relevant information will be sent via SMS. See Standard Framework for more Details. 	
Trigger:	View available schemes/benefits	
Pre conditions:	Login by authenticated user for portal Or a valid SMS	
Post conditions:	The relevant details will be shown (on portal) or sent(via SMS)	
Input:	 Portal: By simply visiting the portal and clicking on the view available schemes option. He can even customize his search by specifying his location and type of farmer he is. SMS: Sending an appropriate message along with the application number. 	
Output:	 Portal: Beneficiary details will show a form with certain <u>Parameters</u> SMS: Scheme Details will be sent as per the application no. 	
Normal Flow:	Actor ActionsSystem ResponsesActor will login with their credentials & clicking on the view available schemes optionThe relevant details will be shown (on 	

Alternative Flow:	Actor Actions	Actor Actions
	It can be done by sending an appropriate message format (with location) asking for scheme information.	information will be
Exceptional Flow:	Actor Actions	Actor Actions
	 Beneficiary Id not valid 	 System will throw error.
Includes:	No other Use Case	
other use case id		
UI:	Required	
required/not required		
Priority:	High	
Low/medium/high		
Frequency of Use:	Frequent	
Continuous/ frequent/ medium/ less/ rare		
Business Rules:	The actor can view the list of all available schemes / benefits. This can be done either by visiting the portal or through SMS.	
Special Requirements:	SMS mechanism	
Assumptions:	Integration with the SMS gateway.	
Dependency:	No Dependency	
Notes and Issues:	The same operation can be performed via two ways.	

4.2.1.59 Benefit Request

Overview: This activity enables the actor to make subsidy request

Scope: The actor can make a subsidy request through

Portal: By simply selecting the scheme for which the request is being made

SMS: It can be done by sending an appropriate message format. The relevant information will be sent via SMS which can further be processed

Use Case ID:	UC_59
Use Case Name:	Benefit request
Feature ID	FEAT _59

Actors:	Framer		
Stake Holder:			
Description:	The actor can make a subsidy request through		
	Portal : By simply selecting the scheme for which the request is being made		
	SMS : It can be done by sending an appropriate message format. The relevant information will be sent via SMS which can further be processed.		
Trigger:	Benefits request		
Pre conditions:	Login by a registered and aut	horized user	
Post conditions:	Benefits request will be sent by the system	Benefits request will be sent and Subsidy request Id generated by the system	
Input:	 Benefits request form submission with the parameters 		
Output:	 Benefits request will be s generated by the system 	sent and Benefit request Id will be	
Normal Flow:	Actor Actions	System Responses	
	Actor logins and then Benefits request form submission will be achieved.	Benefit request will be sent and Subsidy request Id generated by the system. More over an application Id will be generated too which will be sent to the actor through a sms.	
Alternative Flow:	Actor Actions	Actor Actions.	
	It can be done by sending an appropriate SMS message forma from Mobile application.		
Exceptional Flow:	Actor Actions	Actor Actions	
	 Mandatory fields not filled 	 System will throw error. 	
Includes:	UC_60		
other use case id			
UI:	Required		
required/not required			
Priority:	High		
Low/medium/high			

Frequency of Use:	Frequent
Continuous/ frequent/ medium/ less/ rare	
Business Rules:	Proper workflow will be followed as shown Parameters
Special Requirements:	No Special Requirements
Assumptions:	Benefit Type will hold the benefits
Dependency:	UC_58
Notes and Issues:	

4.2.1.60 Managing Benefit Request

Overview: This activity enables the actor to manage the requested Benefit request

Scope: The actor can manage the Benefit request by I.e. can approve / disapprove or forward the request to the Higher authorities. The requests through SMS will also be managed in the same way

Use Case ID:	UC_60	
Use Case Name:	Managing Benefit Request	
Feature ID	FEAT _60	
Actors:	Higher level or Lower level agencies(Government official)	
Stake Holder:		
Description:	The actor can manage the Benefit request by I.e. can approve / disapprove or forward the request	
	The requests through SMS will also be managed in the same way	
	See Standard Framework for more details.	
Trigger:	Managing Benefit Request	
Pre conditions:	Login by a authorized user	
Post conditions:	Benefit request will either be approved/ disapproved or forwarded	
Input:	 Approved/ disapproved or forwarding the request with the Parameters 	
Output:		
	 In case it is forwarded to the higher authority an alert will be raised informing him about it 	
	 At each status update the status details will be sent to the farmer on the portal as well via SMS 	

Normal Flow:	Actor Actions	System Responses
	Actor will login in to the system with their credentials and then will view, Approve, Disapprove, Delete & Update status respectively	 In case it is forwarded to the higher authority an alert will be raised informing him about it At each status update the status details will be sent to the farmer on the portal as well via SMS
Alternative Flow:	Actor Action	Actor Actions
Exceptional Flow:	Actor Actions	Actor Action
Includes:	UC_58	
other use case id		
UI:	Required	
required/not required		
Priority:	High	
Low/medium/high		
Frequency of Use:	Frequent	
Continuous/ frequent/ medium/ less/ rare		
Business Rules:	Approval and Disapproval will be made on different levels by the govt. officials.	
Special Requirements:	Special permission would be required in the credential of the actor to approve and disapproves any befit request.	
Assumptions:	Must follow the work flow which is stated in the standard framework	
Dependency:	This Use Case will be depended on the role of the actor.	
Notes and Issues:		

4.2.1.61 Track Benefit Request status

Overview: This activity enables the actor to track the requested Benefit status

Scope : The actor can track the Benefit status by specifying the Benefit Id.	
---	--

Use Case ID:	UC_61
Use Case Name:	Track Benefit Request status
Feature ID	FEAT _61
Actors:	Framer

Stake Holder:		
Description:	The actor can track the Benefit status by specifying the Application Id. See Standard Framework for more details.	
Trigger:	Track Benefit Request status	
Pre conditions:	Login by a authorized user	
Post conditions:	Benefit request status will be show	wn
Input:	Actor enters the Application Id into	the text box.
Output:	Benefit request application status v	vill be shown.
Normal Flow:	Actor Actions Logins with their credentials and can seek for the status of his/her application for the benefit by providing the application Id.	System Responses Benefit request status will be shown
Alternative Flow:	Actor Action	Actor Actions
Exceptional Flow:	Actor Actions	Actor Action
Includes: other use case id	No other Use case	
UI:	Required	
required/not required		
Priority: Low/medium/high	High	
Frequency of Use: Continuous/ frequent/ medium/ less/ rare	Frequent	
Business Rules:	Farmer can enter his application Id n can check the status on the web portal.	
Special Requirements:	No Special Requirement	
Assumptions:	No Login is needed	
Dependency:		
Notes and Issues:		

4.2.1.62 Managing Theme

Overview: This activity enables the actor to manage the Theme

Scope: The actor can manage the Theme by I.e. can or enter the theme details

Use Case Name: Managing Theme Feature ID FEAT 62		
	FEAT_62	
Actors: Higher level or Lower level agencies(Gove	Higher level or Lower level agencies(Government official)	
Stake Holder:		
Description: The actor can manage the Theme by I.e. theme details	The actor can manage the Theme by I.e. can or enter the theme details	
Trigger: Managing Theme		
Pre conditions: Login by a authorized user		
Post conditions: Theme details will be entered		
Input: Submit the form for Managing theme which framework.	Submit the form for Managing theme which is stated in <u>standard</u> <u>framework.</u>	
Output: Data will be stored into the database.		
Normal Flow: Actor Actions System Re	esponses	
Actor manages the theme Databar related data like theme name, theme id, theme abbreviation & Particular Id	ase gets updated	
Alternative Flow: Actor Action Actor Actio	ons	
Exceptional Flow: Actor Actions Actor Action	วท	
Includes: No other use case	No other use case	
other use case id		
UI: Required	Required	
required/not required		
Priority: High	High	
Low/medium/high		
Frequency of Use: Frequent	Frequent	
Continuous/ frequent/ medium/ less/ rare		
Business Rules: Data Will be stored in the Database	Data Will be stored in the Database	
Special Requirements: Linkage with the Particulars	Linkage with the Particulars	
Assumptions: Add, Update and Delete will be handled in	Add, Update and Delete will be handled in this module.	

Dependency:	No Dependency
Notes and Issues:	

4.2.1.63 Managing Type of Assistance

Overview: This activity enables the actor to manage the Type of Assistance

Scope: The actor can manage the Type of Assistance by I.e. can or enter the Type of Assistance details see standard framework for more details.

Use Case ID:	UC_63		
Use Case Name:	Managing Type of Assistance		
Feature ID	FEAT_63		
Actors:	Higher level or Lower level agencies(G	Higher level or Lower level agencies(Government official)	
Stake Holder:			
Description:	The actor can manage the Type of Assistance by I.e. can or enter the Type of Assistance details		
Trigger:	Managing Type of Assistance		
Pre conditions:	Login by a authorized user		
Post conditions:	Type of Assistance details will be entered		
Input:	 See the Standard Frame work 		
Output:	 See the Standard Frame work 		
Normal Flow:	Actor Actions	System Responses	
Alternative Flow:	Actor Action	Actor Actions.	
Exceptional Flow:	Actor Actions	Actor Action	
Includes:			
other use case id			
UI:	Required		
required/not required			
Priority:	High		
Low/medium/high			

Frequency of Use:	Frequent
Continuous/ frequent/ medium/ less/ rare	
Business Rules:	
Special Requirements:	
Assumptions:	
Dependency:	
Notes and Issues:	

4.2.1.64 Managing Pattern of Assistance

Overview: This activity enables the actor to manage the Pattern of Assistance

Scope: The actor can manage the Pattern of Assistance by I.e. can or enter the Pattern of Assistance details see standard framework for more details.

Use Case ID:	UC_64
Use Case Name:	Managing Pattern of Assistance
Feature ID	FEAT _64
Actors:	Higher level or Lower level agencies(Government official)
Stake Holder:	
Description:	The actor can manage the Pattern of Assistance by I.e. can or enter the Pattern of Assistance details
Trigger:	Managing Pattern of Assistance
Pre conditions:	Login by a authorized user
Post conditions:	Pattern of Assistance details will be entered
Input:	
	 See the Standard Frame work
Output:	
	 See the Standard Frame work

Normal Flow:	Actor Actions	System Responses
		 In case it is forwarded to the higher authority an alert will be raised informing him about it At each status update the status details will be sent to the farmer on the portal as well via SMS
Alternative Flow:	Actor Action	Actor Actions.
Exceptional Flow:	Actor Actions	Actor Action
Includes:	.	
other use case id		
UI:	Required	
required/not required		
Priority:	High	
Low/medium/high		
Frequency of Use:	Frequent	
Continuous/ frequent/		
medium/ less/ rare		
Business Rules:		
Special Requirements:		
Assumptions:		
Dependency:		
Notes and Issues:		

4.2.1.65 Manage Function and Object head details

Overview: This activity enables the actor to manage master table for Function and Object head details

Scope: The actor can

- Add Function and Object head details against a scheme.
- Search for the Function and Object head details.
- See Standard Framework for full details

Use Case ID:	UC_ 65
Use Case Name:	Manage Function and Object head details
Feature ID	FEAT _65

Actors:	Admin	
Stake Holder:		
Description:	 The actor can Add a new Function and Object head details by specifying details. Search for the Function and Object head details by Function and Object head details name. See Standard Framework for full details 	
Trigger:	Manage Function and Object head det	ails
Pre conditions:	Login by authenticated user	
Post conditions:	Changes will be saved successfully	
Input:	Clicks on the link button for "Manage Object head and Function head" link button details for <u>Function Head</u> & <u>Object Head</u>	
Output:	Changes will be saved successfully into the database for Report Generation and MIS	
Normal Flow:	 Actor Actions Actor Logins and can perform Add/Edit/Delete on Functions and Object head details by specifying the details. Search for the Function and Object head details by specifying Function and Object head details name. 	System Responses Changes will be saved successfully The Function and Object head details will be shown
Alternative Flow:	Actor Actions	Actor Actions
Exceptional Flow:	 Actor Actions Searching for non existing Function and Object head details in the system. 	Actor Actions System will throw error.
Includes:	No Other Use Case	
other use case id		
UI:	Required	
required/not required		
Priority: Low/medium/high	High	

Frequency of Use:	Frequent
Continuous/ frequent/ medium/ less/ rare	
Business Rules:	 The admin can manage various master tables to be used across the system
Special Requirements:	Only admin is authorized to manage master tables
Assumptions:	No Assumptions
Dependency:	No Dependency
Notes and Issues:	

4.2.1.66 Create Association Function Head with Schemes/ Sub Schemes

Overview: This Association Function Head with Schemes/ Sub Schemes enables the actor to create a Association Function Head with Schemes/ Sub Schemes

Scope: The actor can create an Association Function Head with Schemes/ Sub Schemes by specifying essentials details like Scheme/ Sub scheme under which it is created as a Component, Eligibility criteria, area of coverage etc.

Use Case ID:	UC_66	
Use Case Name:	Create Association Function Head with Schemes/ Sub Schemes	
Feature ID	FEAT _66	
Actors:	Higher level agency (Centre or state)	
Stake Holder:		
Description:	The actor can create an Association Function Head with Schemes/ Sub Schemes by specifying essentials details like Scheme/ Sub scheme, Component, Sub component under which it is created as an Association Function Head with Schemes/ Sub Schemes, Eligibility criteria, area of coverage etc. For more details see standard framework	
Trigger:	Create Association Function Head with Schemes/ Sub Schemes	
Pre conditions:	Login by authenticated user	
Post conditions:	Association Function Head with Schemes/ Sub Schemes will be created and an alert will be generated for the related authorities	
Input:	Click on the "Create Association Function Head with Schemes/ Sub Schemes" a form will opens with the <u>parameters</u> Submit Create Association Function Head with Schemes/ Sub Schemes form	

Output:	Changes will be saved successfully into the database for		
Output:	Changes will be saved successfully into the database for MIS and Report Generation.		
Normal Flow:	Actor Actions System Responses		
	Actor logins & Clicks on the "Create Association Function Head with Schemes/ Sub Schemes" a form will get visible then Submit Create Association Function Head with Schemes/ Sub Schemes form with the parameters.	Association Function Head with Schemes/ Sub Schemes will be created under the specified scheme	
Alternative Flow:	Actor Actions	Actor Actions	
Exceptional Flow:	Actor Actions	Actor Actions	
	 Mandatory fields not filled 	 System will throw error. 	
Includes:	No other Use Case		
other use case id			
UI:	Required		
required/not required			
Priority:	High		
Low/medium/high			
Frequency of Use:	Frequent		
Continuous/ frequent/ medium/ less/ rare			
Business Rules:	As soon as the Association Function Head with Schemes/ Sub Schemes is created successfully an alert is raised for the related authorities informing them about the creation of the Association Function Head with Schemes/ Sub Schemes		
Special Requirements:	Only authorized user can create the Association Function Head with Schemes/ Sub Schemes and only related authorities can view the raised alerts		
Assumptions:	Login by authenticated user		
Dependency:	Association Function Head with Schemes/ Sub Schemes can only be created if the scheme exists as Association Function Head with Schemes/ Sub Schemes is always defined under a scheme, its Association Function Head with Schemes/ Sub Schemes based		
Notes and Issues:	For more details see standard framework		

4.2.1.67 To allocate funds against object heads

Overview: This activity enables the actor to allocate funds against object heads

Scope: Actor allocates the funds according to the object head wise

Use Case ID:	UC_67		
Use Case Name:	To allocate funds against object heads		
Feature ID	FEAT _67		
Actors:	Higher level agency (Centre or state)		
Stake Holder:			
Description:	This activity enables the actor to allo object heads	cate funds against	
Trigger:	To allocate funds against object heads		
Pre conditions:	Login by authenticated user		
Post conditions:	The updated funds against object hea an alert for the related authorities	The updated funds against object heads will automatically raise an alert for the related authorities	
Input:	Click on the "To Allocate funds against object heads" Submit funds against object heads form with the <u>parameters</u>		
Output:	Changes will be saved successfully into the database for MIS and Report Generation.		
Normal Flow:	Actor Actions	System	
	Click on the "To Allocate funds against object heads" Submit funds against object heads. Save the data into the database	Responses Alerts will be raised for the related authorities	
Alternative Flow:	Actor Actions	Actor Actions	
Exceptional Flow:	Actor Actions	Actor Actions	
	 Mandatory fields not filled 	 System will throw error. 	
Includes:	No other Use Case		
other use case id			
UI:	Required		
required/not required			
Priority:	High		
Low/medium/high			

Frequency of Use:	Frequent
Continuous/ frequent/ medium/ less/ rare	
Business Rules:	The updated funds against object heads will automatically raise an alert for the related authorities
Special Requirements:	No Special Requirements
Assumptions:	Login by authenticated user
Dependency:	Scheme for which the funds against object heads is being done must exist
Notes and Issues:	

4.2.1.68 Managing Budget Estimations

Overview: This activity enables the actor to manage budget estimates

Use Case ID:	UC_68
Use Case Name:	Managing Budget Estimations (BE)
Feature ID	FEAT _68
Actors:	Higher level agency (Centre or state)
Stake Holder:	
Description:	The actor can manage BE details for the scheme. See Standard Framework for more details.
Trigger:	Managing Budget Estimations
Pre conditions:	Login by authenticated user
Post conditions:	The budget estimation details will be updated
Input:	 Click on the "Managing Budget Estimations" Submit Budget Estimation Details like: - Function Head, Object Head, Plan/ Non Plan, Category, BE Amount.
Output:	 Changes will be saved successfully into the database for MIs and Report Generation.

Scope: The actor can manage BE details for the scheme.

Normal Flow:	Actor Actions Logins with their Credentials then Click on the "Managing Budget Estimations" Submit Budget Estimation Details with the hierarchy like: - Function Head, Object Head, Plan/ Non Plan, Category, BE Amount.	System Responses Changes will be saved successfully
Alternative Flow:	Actor Actions	Actor Actions
Exceptional Flow:	Actor Actions	Actor Actions
	 Mandatory fields not filled 	 System will throw error.
Includes:	No other Use case	
other use case id		
UI:	Required	
required/not required		
Priority:	High	
Low/medium/high		
Frequency of Use:	Frequent	
Continuous/ frequent/ medium/ less/ rare		
Business Rules:	 The BE and Actual Expenditure updated 	details can be
Special Requirements:	Only authorized user can update the e	estimates
Assumptions:	Login by authenticated user	
Dependency:	Scheme for which the estimation is being done must exist	
Notes and Issues:		

4.2.1.69 Managing Revised Estimates

Overview: This activity enables the actor to manage Revised Estimates

Scope: The actor can manage RE details for the scheme.

Use Case ID:	UC_69
Use Case Name:	Managing Revised Estimates s (RE)
Feature ID	FEAT _69
Actors:	Higher level agency (Centre or state)
Stake Holder:	

Description:	The actor can manage RE details for the scheme.	
	See Standard Framework for more details.	
Trigger:	Managing Revised Estimates	
Pre conditions:	Login by authenticated user. Entering or selecting Function Head, Object Head, Plan/Non Plan, Category will populate BE	
Post conditions:	The Revised Estimates details will RE	updated
Input:	 Click on the "Managing Revised Estimations" Submit Budget Estimation Details like: - Function Head, Object Head, Plan/ Non Plan, Category, RE. 	
Output:	 Changes will be saved successfully into the database 	
Normal Flow:	Actor Actions Logins with their Credentials then Click on the "Managing Revised Estimations" Submit Budget Estimation Details with the hierarchy like: - Function Head, Object Head, Plan/ Non Plan, Category, RE Amount.	System Responses BE will get fetched from the database Changes will RE saved successfully
Alternative Flow:	Actor Actions	Actor Actions
Exceptional Flow:	Actor ActionsMandatory fields not filled	Actor Actions System will throw error.
Includes:	UC_68	
other use case id		
UI: required/not required	Required	
Priority: Low/medium/high	High	
Frequency of Use: Continuous/ frequent/ medium/ less/ rare	Frequent	
Business Rules:	The RE and Actual Expenditure details can RE updated. BE will get populated after choosing Function Head, Object Head, Plan/ Non Plan, Category.	
Special Requirements:	Only authorized user can update the estimates	
Assumptions:	Login by authenticated user	

Dependency:	Scheme for which the estimation is RE done must exist
Notes and Issues:	

4.2.1.70 Manage the Fund Release

Overview: This activity enables the actor to manage the fund release.

Scope: The actor can release funds to the implementing agencies by specifying the scheme/ sub scheme/ component , budget estimate , budget allocated, budget released and budget pending and few other details.

Use Case ID:	UC_70		
Use Case Name:	Manage the fund release		
Feature ID	FEAT_70		
Actors:	Higher level agency (Centre or state)		
Stake Holder:			
Description:	The actor can release funds to the implementing agencies by specifying the scheme/ sub scheme/ component , budget estimate , budget allocated, budget released and budget pending and few other details		
Trigger:	Manage the fund release	Manage the fund release	
Pre conditions:	Login by authenticated user		
Post conditions:	The fund release will automatically raise an alert for the related authorities		
Input:	 Click on the "Managing Fund Release" then Submit Fund Release Parameters If Fund release is of simple type then the parameters will be <u>simple</u> If Fund release is of Detail type then the parameters will be Detail. 		
Output:	 Will automatically raise an alert for and the data will be stored into the Report Generation. 		
Normal Flow:	Actor Actions Login with their Credentials then Click	System Responses Alerts will be raised	
	on the "Managing Fund Release" Submit Fund Release Details with the selection of Simple or Detail	for the related authorities & Stored in the data base for MIs and Report Generation	
Alternative Flow:	Actor Actions	Actor Actions	

Exceptional Flow:	Actor Actions	Actor Actions
	 Mandatory fields not filled 	 System will throw error.
Includes:	No other Use Case	
other use case id		
UI:	Required	
required/not required		
Priority:	High	
Low/medium/high		
Frequency of Use:	Frequent	
Continuous/ frequent/ medium/ less/ rare		
Business Rules:	Funds can be released to the implementing agencies by specifying the scheme/ sub scheme/ component, budget estimate, budget allocated, budget released and budget pending and few other details. The fund release will automatically raise an alert for the related authorities.	
Special Requirements:	No special requirements	
Assumptions:	Login by authenticated user	
Dependency:	Scheme for which the fund is being exist	released must
Notes and Issues:		

4.2.1.71 Manage the fund Revalidation

Overview: This activity enables the actor to manage the fund Revalidation

Scope: The actor can Revalidate funds to the implementing agencies by specifying the scheme/ sub scheme/ component, Activity, Project, budget estimate, budget allocated, budget Revalidation d and budget pending and please see standard framework for full details.

Use Case ID:	UC_71
Use Case Name:	Manage the fund Revalidation
Feature ID	FEAT _71
Actors:	Higher level agency (Centre or state)
Stake Holder:	

Description:	The actor can Revalidate funds to the implementing agencies by specifying the scheme/ sub scheme/ component, budget estimate, budget allocated, budget Revalidation d and budget pending and please see standard framework for full details.	
Trigger:	Manage the fund Revalidation	
Pre conditions:	Login by authenticated user	
Post conditions:	The fund Revalidation will automatically raise an alert for the related authorities	
Input:	 Click on the "Managing Fund Fund Revalidation <u>Parameters</u>. 	Revalidation" then Submit
Output:	 Will automatically raise an alert and save the data in to the data Generation. 	
Normal Flow:	Actor Actions	System Responses
	Login with their Credentials then Click on the "Managing Fund Revalidation" Submit Fund Revalidation Details.	Alerts will be raised for the related authorities
Alternative Flow:	Actor Actions	Actor Actions
Exceptional Flow:	Actor Actions	Actor Actions
	 Mandatory fields not filled 	 System will throw error.
Includes:		
other use case id		
UI:	Required	
required/not required		
Priority:	High	
Low/medium/high		
Frequency of Use:	Frequent	
Continuous/ frequent/ medium/ less/ rare		
Business Rules:	Funds can be Revalidation managed by implementing agencies by specifying the scheme/ sub scheme/ component, budget estimate, budget allocated, budget Revalidation d and budget pending and few other details. The fund Revalidation will automatically raise an alert for the related authorities	
Special Requirements:		

Assumptions:	Login by authenticated user
Dependency:	Scheme for which the fund is being Revalidation d must exist
Notes and Issues:	

4.2.1.72 Manage the fund Surrender

Overview: This activity enables the actor to manage the fund Surrender

Scope: The actor can Surrender funds to the implementing agencies by specifying the scheme/ sub scheme/ component, Activity, Project, budget estimate, budget allocated, budget Surrender d and budget pending and please see standard framework for full details.

Use Case ID:	UC_72	
Use Case Name:	Manage the fund Surrender	
Feature ID	FEAT _72	
Actors:	Higher level agency (Centre or state)	
Stake Holder:		
Description:	The actor can Surrender funds to the implementing agencies by specifying the scheme/ sub scheme/ component, budget estimate, budget allocated, budget Surrender d and budget pending and please see standard framework for full details.	
Trigger:	Manage the fund Surrender	
Pre conditions:	Login by authenticated user	
Post conditions:	The fund Surrender will automatically raise an alert for the related authorities	
Input:	Click on the "Managing Fund Surrender Fund Surrender Parameters.	er" then Submit
Output:	Will automatically raise an alert for the the data will be stored for MIS and Rep	
Normal Flow:	Actor Actions	System Responses
	Login with their Credentials then Click on the "Managing Fund Surrender" Submit Fund Surrender Details.	Alerts will be raised for the related authorities
Alternative Flow:	Actor Actions	Actor Actions
Exceptional Flow:	Actor Actions	Actor Actions
	 Mandatory fields not filled 	 System will throw error.

Includes:	No other use case
other use case id	
UI:	Required
required/not required	
Priority:	High
Low/medium/high	
Frequency of Use:	Frequent
Continuous/ frequent/ medium/ less/ rare	
Business Rules:	Funds can be Surrendered to the implementing agencies by specifying the scheme/ sub scheme/ component, budget estimate, budget allocated, budget Surrender d and budget pending and few other details. The fund Surrender will automatically raise an alert for the related authorities.
Special Requirements:	No Special Requirement is needed.
Assumptions:	Login by authenticated user
Dependency:	Scheme for which the fund is being Surrender d must exist
Notes and Issues:	

4.2.1.73 Manage the fund Received

Overview: This activity enables the actor to manage the fund Received

Scope: The actor can Received funds to the implementing agencies by specifying the scheme/ sub scheme/ component, Activity, Project, budget estimate, budget allocated, budget Received and budget pending and please see standard framework for full details.

Use Case ID:	UC_73
Use Case Name:	Manage the fund Received
Feature ID	FEAT_73
Actors:	Higher level agency (Centre or state)
Stake Holder:	
Description:	The actor can Received funds to the implementing agencies by specifying the scheme/ sub scheme/ component, budget estimate, budget allocated, budget Received d and budget pending and please see standard framework for full details.
Trigger:	Manage the fund Received

Pre conditions:	Login by authenticated user	
Post conditions:	The fund Received will automatically raise an alert for the related authorities	
Input:	Click on the "Managing Fund Received" then Submit Fund Received Parameters.	
Output:	Will automatically raise an alert for the related authorities and data will be stored into the database for MIS & Report Generations.	
Normal Flow:	Actor Actions	System Responses
	Login with their Credentials then Click on the "Managing Fund Received" Submit Fund Received Details.	Alerts will be raised for the related authorities
Alternative Flow:	Actor Actions	Actor Actions
Exceptional Flow:	Actor Actions	Actor Actions
	 Mandatory fields not filled 	 System will throw error.
Includes:		
other use case id	No Other Use Case	
UI:	Required	
required/not required		
Priority:	High	
Low/medium/high		
Frequency of Use:	Frequent	
Continuous/ frequent/ medium/ less/ rare		
Business Rules:	Funds can be Received d to the implementing agencies by specifying the scheme/ sub scheme/ component , budget estimate , budget allocated, budget Received d and budget pending and few other details. The fund Received will automatically raise an alert for the related authorities	
Special Requirements:	No Special Requirement	
Assumptions:	Login by authenticated user	
Dependency:	Scheme for which the fund is being Received d must exist	
Notes and Issues:		

4.2.1.74 Submit Utilization certificate

Overview: This activity enables the actor to submit utilization certificate

Scope: The actor can submit the utilization certificate on the completion of assigned targets. This will be submitted from the lower level implementing agencies to the higher level agencies. On submission of the utilization certificate an alert will be raised informing the concerned authorities about the submission

Use Case ID:	UC_74		
Use Case Name:	Submit Utilization certificate		
Feature ID	FEAT _74	FEAT _74	
Actors:	Lower level agency (State and district)		
Stake Holder:			
Description:	of assigned targets. This will be subn	The actor can submit the utilization certificate on the completion of assigned targets. This will be submitted from the lower level implementing agencies to the higher level agencies. Please See Standard Framework for full details.	
Trigger:	Submitting Utilization certificate		
Pre conditions:	Login by authenticated user		
Post conditions:	On submission of the utilization certificate an alert will be raised informing the concerned authorities about the submission		
Input:	Click on the "Submitting Utilization certificate" then Submit Utilization certificate Parameters.		
Output:	Will automatically raise an alert for the related authorities and stored into the database for MIS and Report Generation.		
Normal Flow:	Actor Actions Login with their Credentials then Click on the "Submitting Utilization certificate" Submit Utilization certificate Details.	System Responses Alerts will be raised for the related authorities	
Alternative Flow:	Actor Actions	Actor Actions	
Exceptional Flow:	Actor Actions	Actor Actions	
	 Mandatory fields not filled 	 System will throw error. 	
Includes:			
other use case id			

Page 371 of 424

NIC

UI:	Required
required/not required	
Priority:	High
Low/medium/high	
Frequency of Use:	Frequent
Continuous/ frequent/ medium/ less/ rare	
Business Rules:	The moment UC is submitted by the implementation agency an alert is raised informing the related authorities about it.
Special Requirements:	
Assumptions:	Login by authenticated user
Dependency:	Scheme for which the UC is being submitted must exist
Notes and Issues:	

4.2.1.75 Approval Utilization certificate

Overview: This activity enables the actor to Approval utilization certificate

Scope: The actor can Approval the utilization certificate on the completion of assigned targets. This will be approved from the lower level implementing agencies to the higher level agencies. On submission of the utilization certificate an alert will be raised informing the concerned authorities about the submission

Use Case ID:	UC_75
Use Case Name:	Approval Utilization certificate
Feature ID	FEAT_75
Actors:	Lower level agency (State and district)
Stake Holder:	
Description:	The actor cans Approve the utilization certificate on the completion of assigned targets. This will be Approved from the lower level implementing agencies to the higher level agencies. Please See Standard Framework for full details.
Trigger:	Approval Utilization certificate
Pre conditions:	Login by authenticated user
Post conditions:	On submission of the utilization certificate an alert will be raised informing the concerned authorities about the submission

Input:	Click on the "Approval Utilization certificate" then Approve Utilization certificate Parameters.	
Output:	Will automatically raise an alert for the related authorities and Data will be stored into the database for MIS and Report Generation.	
Normal Flow:	Actor Actions System	
	Login with their Credentials then Click	Responses
	on the "Approval Utilization certificate"	Alerts will be raised for
	Approve Utilization certificate Details.	the related authorities
Alternative Flow:	Actor Actions	Actor Actions
Exceptional Flow:	Actor Actions	Actor Actions
	 Mandatory fields not filled 	 System will throw error.
Includes:	No other use case	
other use case id		
UI:	Required	
required/not required		
Priority:	High	
Low/medium/high		
Frequency of Use:	Frequent	
Continuous/ frequent/ medium/ less/ rare		
Business Rules:	The moment UC is Approved by the implementation agency an alert is raised informing the related authorities about it	
Special Requirements:	No Special Requirement	
Assumptions:	Login by authenticated user	
Dependency:	Scheme for which the UC is being Approved must exist	
Notes and Issues:		

4.2.1.76 Status Utilization certificate

Overview: This activity enables the actor to Status utilization certificate

Scope: The actor can Status the utilization certificate on the completion of assigned targets. This will be approved from the lower level implementing agencies to the higher level agencies. On submission of the utilization certificate an alert will be raised informing the concerned authorities about the submission.

Use Case ID:	UC_76	
Use Case Name:	Status Utilization certificate	
Feature ID	FEAT _28	
Actors:	Lower level agency (State and district)	
Stake Holder:		
Description:	The actor cans Approve the utilization certificate on the completion of assigned targets. This will be Approved from the lower level implementing agencies to the higher level agencies. Please See Standard Framework for full details.	
Trigger:	Status Utilization certificate	
Pre conditions:	Login by authenticated user	
Post conditions:	On submission of the utilization certific informing the concerned authorities abo	
Input:	 Status UC form will open with th UC_Id, UC_date, state, district. 	e parameters like:-
Output:	 Will fetch the status from the system and will show the status value in status field. 	
Normal Flow:	Actor Actions Login with their Credentials then Click on the "Status Utilization certificate" Status Utilization certificate Details.	System Responses Alerts will be raised for the related authorities
Alternative Flow:	Actor Actions	Actor Actions
Exceptional Flow:	Actor Actions	Actor Actions
	 Mandatory fields not filled 	 System will throw error.
Includes: other use case id	No other use case	
UI:	Required	
required/not required		
Priority:	High	
Low/medium/high		
Frequency of Use:	Frequent	
Continuous/ frequent/ medium/ less/ rare		
Business Rules:	The moment UC is Approved by the implementation agency an alert is raised informing the related authorities about it	

Special Requirements:	No special requirements
Assumptions:	Login by authenticated user
Dependency:	Scheme for which the UC is being Approved must exist
Notes and Issues:	

4.2.1.77 Restructuring of schemes

Overview: This activity enables the actor to restructure the schemes

Scope: The actor can restructure the schemes i.e. can move one component from one scheme to another. The component when moved from one scheme to another it will be moved with the all the physical and financial target and achievements i.e. the change in the physical and financial target and achievements will be reflected in both the schemes.

Use Case ID:	UC_77	
Use Case Name:	Restructuring of schemes	
Feature ID	FEAT _77	
Actors:	Higher Level agencies (Centre or state)	
Stake Holder:		
Description:	The actor can restructure the schemes i.e. can move one component from one scheme to another. The component when moved from one scheme to another it will be moved with the all the physical and financial target and achievements i.e the change in the physical and financial target and achievements will be reflected in both the schemes.	
	See Standard Framework for Full details	
Trigger:	Restructuring of schemes	
Pre conditions:	Submit the restructuring form	
Post conditions:	The component when moved from one scheme to another it will be moved with the all the physical and financial target and achievements i.e. the change in the physical and financial target and achievements will be reflected in both the schemes.	
Input:	Click on the "Restructuring of schemes" then Restructuring of schemes form with the <u>parameters</u> will open.	
Output:	The component when moved from one scheme to another it will be moved with the all the physical and financial target and achievements i.e. the change in the physical and financial target and achievements will be reflected in both the schemes.	

Normal Flow:	Actor Actions	System Responses
	Login with their Credentials then Click on the "Status Utilization certificate" Status	Grievance request will be sent and Grievance request Id will be generated by the
	Utilization certificate Details.	system
Alternative Flow:	Actor Actions	Actor Actions.
Exceptional Flow:	Actor Actions	Actor Actions
	 Mandatory fields not filled 	 System will throw error.
Includes:	No other use case	
other use case id		
UI:	Required	
required/not required		
Priority:	High	
Low/medium/high		
Frequency of Use:	Frequent	
Continuous/ frequent/ medium/ less/ rare		
Business Rules:	Schemes and Sub Schemes will come under XIIth plan of the Government.	
Special Requirements:	No Special Requirements	
Assumptions:	All the Different schemes from all the different sectors and sub sectors will be included in this module.	
Dependency:	No Dependency	
Notes and Issues:		

4.2.1.78 Search Perform Benefits Search

Overview: This Perform Benefits Search enables the actor to Search a Perform Benefits Search

Scope: The actor can Search a Perform Benefits Search by specifying essentials details like Scheme/ Sub scheme under which it is searched as a Component, Eligibility criteria, area of coverage etc.

Use Case ID:	UC_78
Use Case Name:	Search Perform Benefits Search
Feature ID	FEAT_78

Actors:	Higher level agency (Centre or state)		
Stake Holder:			
Description:	The actor can Search a Perform Benefits Search by specifying essentials details like Scheme/ Sub scheme, Component, Sub component under which it is Searched as a Perform Benefits Search, Eligibility criteria, area of coverage etc. For more details see standard framework		
Trigger:	Search Perform Benefits Search		
Pre conditions:	Login by authenticated user		
Post conditions:	Perform Benefits Search will be Sear generated for the related authorities	ched and an alert will be	
Input:	 Submit Search Perform Benefits with the <u>parameters</u>, <u>parameters1</u> Search result will be shown. 	with the <u>parameters</u> , <u>parameters1</u>	
Output:			
Normal Flow:	Actor Actions Submit Search Perform Benefits form then the search result set will show.	System Responses Perform Benefits Search will be Searched under the specified scheme	
Alternative Flow:	Actor Actions	Actor Actions	
Exceptional Flow:	Actor ActionsMandatory fields not filled	Actor Actions System will throw error. 	
Includes:	No other use case		
other use case id			
UI: required/not required	Required		
Priority: Low/medium/high	High		
Frequency of Use:	Frequent		
Continuous/ frequent/ medium/ less/ rare			
Business Rules:	As soon as they Perform Benefits Search is Searched successfully an alert is raised for the related authorities informing them about the creation of the Perform Benefits Search		
Special Requirements:	Only authorized user can Search the Perform Benefits Search and only related authorities can view the raised alerts		

Assumptions:	Login by authenticated user
Dependency:	Perform Benefits Search can only be Searched if the scheme exists as Perform Benefits Search is always defined under a scheme
Notes and Issues:	For more details see standard framework

4.2.1.79 Monitoring Team & Their Reports

Overview: This activity enables the actor to Manage Monitoring Mechanism, Monitoring Team Reports as well as Monitoring Team Details along with their Calendar of Activities.

Scope: The actor can manage the information related to Monitoring Mechanism, Monitoring Team Report and Monitoring Team Details along with their Calendar of Activities

Use Case ID:	UC_79	
Use Case Name:	Monitoring Team & Their Reports Monitoring Team	
Feature ID	FEAT_79	
Actors:	Government(Centre or state) and Authenticated agencies	
Stake Holder:		
Description:	The actor can Manage the information related to Monitoring Mechanism, Monitoring Team Report and Monitoring Team Details along with their Calendar of Activities. Please Standard Framework for full details	
Trigger:	Monitoring Team & Their Reports Monitoring Team	
Pre conditions:	Submit the Monitoring Team & Their Reports Monitoring Team View the calendar of activities and reports uploaded by the monitoring team and there details respectfully.	
Post conditions:		
Input:	 Submit the Monitoring Team & Their Reports Monitoring Team with the <u>parameters</u> View the calendar of activities and reports uploaded by the monitoring team and there <u>details</u> respectfully. 	
Output:	Document and other parameters will be stored successfully and further will be used for accumulative reports An Interface will be opened to view Monitoring Team Details, Monitoring Team Reports and Calendar of Activities	

Normal Flow:	Actor Actions	System Responses	
Normal Flow.			
	Submit the Monitoring Team &	Submit request will be sent	
	Their Reports Monitoring Team	and submit request Id will be generated by the system	
	View the calendar of activities	o , , ,	
	and reports uploaded by the	To view Related page will	
	monitoring team and there details respectfully.	open	
Alternative Flow:	Actor Actions	Actor Actions.	
Exceptional Flow:	Actor Actions	Actor Actions	
	 Mandatory fields not filled 	 System will throw error. 	
Includes:	No other use case		
other use case id			
UI:	Required		
required/not required			
Priority:	High		
Low/medium/high			
Frequency of Use:	Frequent		
Continuous/ frequent/			
medium/ less/ rare			
Business Rules:	Monitoring Team would be selected first by the higher		
	level authority.		
Special Requirements:	File uploading Mechanism will be needed for the report		
	uploading.		
Assumptions:	No Assumptions		
Dependency:	No Dependency		
Notes and Issues:	Document should be under the uploading size limit		

4.2.1.80 Monitoring Mechanism

Overview: This activity enables the actor to Manage Monitoring Mechanism, Monitoring Team Reports as well as Monitoring Team Details along with their Calendar of Activities.

Scope: The actor can manage the information related to Monitoring Mechanism, Monitoring Team Report and Monitoring Team Details along with their Calendar of Activities

Use Case ID:	UC_80		
Use Case Name:	Monitoring Mechanism		
Feature ID	FEAT_80		
Actors:	Government(Centre or state) agencies	and Authenticated	
Stake Holder:			
Description:	The actor can Manage the information related to Monitoring Mechanism, Monitoring Team Report and Monitoring Team Details along with their Calendar of Activities. Please See standard framework for full details.		
Trigger:	Monitoring Mechanism		
Pre conditions:	Submit the Monitoring Mechanism		
	View the calendar of activities a monitoring team and there details		
Post conditions:			
Input:	 Submit the Monitoring Mechanism form with the <u>parameters.</u> View the calendar of activities and reports uploaded by the monitoring team and there details respectfully. 		
Output:	Document and other parameters will be stored successfully and further will be used for accumulative reports . An Interface will be opened to view Monitoring Team Details, Monitoring Team Reports and Calendar of Activities		
Normal Flow:	Actor Actions	System Responses	
	Submit the Monitoring Mechanism View the calendar of activities and reports uploaded by the monitoring team and there details respectfully.	Submit request will be sent and submit request Id will be generated by the system To view Related page will open	
Alternative Flow:	Actor Actions	Actor Actions.	
Exceptional Flow:	Actor Actions	Actor Actions	
	 Mandatory fields not filled 	 System will throw error. 	
Includes:	No other Use case		
other use case id			

UI:	Required
required/not required	
Priority:	High
Low/medium/high	
Frequency of Use:	Frequent
Continuous/ frequent/ medium/ less/ rare	
Business Rules:	Must follow the hierarchy shown in standard framework
Special Requirements:	No Special Requirements.
Assumptions:	No Assumptions
Dependency:	No Dependency
Notes and Issues:	Document should be under the uploading size limit

4.2.1.81 Calendar of Activities for monitoring at scheme level by scheme creator

Overview: This activity enables the actor to Manage Monitoring Mechanism, Monitoring Team Reports as well as Monitoring Team Details along with their Calendar of Activities.

Scope: The actor can manage the information related to Monitoring Mechanism, Monitoring Team Report and Monitoring Team Details along with their Calendar of Activities

Use Case ID:	UC_81	
Use Case Name:	Calendar of Activities for monitoring at scheme level by scheme creator Monitoring Team	
Feature ID	FEAT_81	
Actors:	Government(Centre or state) and Authenticated agencies	
Stake Holder:		
Description:	The actor can Manage the information related to Monitoring Mechanism, Monitoring Team Report and Monitoring Team Details along with their Calendar of Activities. Please Standard Framework for full details	
Trigger:	Calendar of Activities for monitoring at scheme level by scheme creator Monitoring Team	

Page 381 of 424

Pre conditions:	Submit the Calendar of Activities for monitoring at scheme level by scheme creator Monitoring Team		
	View the calendar of activities and reports uploaded by the monitoring team and there details respectfully.		
Post conditions:			
Input:	 Submit the Calendar of Activities for monitoring at scheme level by scheme creator Monitoring Team Details. 		
Output:	Document and other parameters will be stored successfully and further will be used for accumulative reports		
	An Interface will be opened to view Monitoring Team Details, Monitoring Team Reports and Calendar of Activities		
Normal Flow:	Actor Actions Submit the Calendar of Activities	System Responses	
	for monitoring at scheme level by scheme creator Monitoring Team	Submit request will be sent and submit request	
	View the calendar of activities and reports uploaded by the monitoring team and there details respectfully.	Id will be generated by the system	
		To view Related page will open	
Alternative Flow:	Actor Actions	Actor Actions.	
Exceptional Flow:	Actor Actions	Actor Actions	
	 Mandatory fields not filled 	 System will throw error. 	
Includes:	No other use case		
other use case id			
UI:	Required		
required/not required			
Priority:	High		
Low/medium/high			
Frequency of Use:	Frequent		
Continuous/ frequent/ medium/ less/ rare			
Business Rules:	Must follow the hierarchy shown in standard framework		
Special Requirements:	No Special Requirements.		
Assumptions:	No Assumptions		

Dependency:	No Dependency
Notes and Issues:	Document should be under the uploading size limit

4.2.1.82 Calendar of Activities followed by Agency (Implementing Agencies) for Monitoring

Overview: This activity enables the actor to Manage Monitoring Team Reports as well as Monitoring Team Details along with their Calendar of Activities.

Scope: The actor can manage the information related to Monitoring Mechanism, Monitoring Team Report and Monitoring Team Details along with their Calendar of Activities

Use Case ID:	UC_82	
Use Case Name:	Calendar of Activities followed by Agency (Implementing Agencies) for Monitoring	
Feature ID	FEAT _82	
Actors:	Government(Centre or state) and Authenticated agencies	
Stake Holder:		
Description:	The actor can Manage the information related to Monitoring Team Report and Monitoring Team Details along with their Calendar of Activities. Please Standard Framework for full details	
Trigger:	Calendar of Activities for monitoring at scheme level by scheme creator Monitoring Team	
Pre conditions:	Submit the Calendar of Activities for monitoring at scheme level by scheme creator Monitoring Team View the calendar of activities and reports uploaded by the	
	monitoring team and there details respectfully.	
Post conditions:		
Input:	 Submit the Calendar of Activities for monitoring at scheme level by scheme creator Monitoring Team <u>Details.</u> 	
Output:	Document and other parameters will be stored successfully and further will be used for accumulative reports .	
	An Interface will be opened to view Monitoring Team Details, Monitoring Team Reports and Calendar of Activities	

Nerreel Fleur	Aster Asticne	Queters Deenenees
Normal Flow:	Actor Actions	System Responses
	Submit the Calendar of Activities for monitoring at scheme level by scheme creator Monitoring Team View the calendar of activities and reports uploaded by the monitoring	Submit request will be sent and submit request Id will be generated by the system
	team and there details respectfully.	To view Related page will open
Alternative Flow:	Actor Actions	Actor Actions
Exceptional Flow:	Actor Actions	Actor Actions
	 Mandatory fields not filled 	 System will throw error.
Includes:	No other Usecase	
other use case id		
UI:	Required	
required/not required		
Priority:	High	
Low/medium/high		
Frequency of Use:	Frequent	
Continuous/ frequent/ medium/ less/ rare		
Business Rules:	Must follow the hierarchy shown in standard framework	
Special Requirements:	No Special Requirements.	
Assumptions:	No Assumptions	
Dependency:	No Dependency	
Notes and Issues:	Document should be under the uploading size limit	

4.2.1.83 Gathering Requirement before Monitoring Start (Request/ Submit/Approval)

Overview: This activity enables the actor to manage the information related to AAP/Project Proposal/ Annual Request.

Scope: The actor can manage the information related to AAP/Project Proposal/ Annual Request

Use Case ID:	UC_83
Use Case Name:	Gathering Requirement before Monitoring Start (Request/ Submit/Approval)
Feature ID	FEAT _83

Actors:	Government(Centre or state) agencies	and Authenticated	
Stake Holder:			
Description:	The actor can Manage the information related to AAP/Project Proposal/ Annual Requirements.		
	Gathering Requirement before Monitoring Start (Request/ Submit/Approval)		
Trigger:	Calendar of Activities for monitoring creator Monitoring Team	at scheme level by scheme	
Pre conditions:	Submit the Calendar of Activities for monitoring at scheme level by scheme creator Monitoring Team		
	View the calendar of activities an monitoring team and there details re		
Post conditions:			
Input:	Click on "Gathering Requirement before Monitoring Start (Request/ Submit/Approval)" then manage the information related to AAP/Project Proposal/ Annual Requirements with the <u>details</u> .		
Output:	Document and other parameters will be stored successfully and further will be used for accumulative reports.		
Normal Flow:	Actor Actions System Responses		
	Login with their credentials and then Click on "Gathering Requirement before Monitoring Start (Request/ Submit/Approval)"	Submit request will be sent and submit request Id will be generated by the system	
	then manage the information related to AAP/Project Proposal/ Annual Requirements with the <u>details</u> .	To view Related page will open	
	Actor can Submit/ Approve/ Request through this module.		
Alternative Flow:	Actor Actions	Actor Actions.	
Exceptional Flow:	Actor Actions	Actor Actions	
	 Mandatory fields not filled 	 System will throw error. 	
Includes:	No other Use case		
other use case id			

UI:	Required
required/not required	
Priority:	High
Low/medium/high	
Frequency of Use:	Frequent
Continuous/ frequent/ medium/ less/ rare	
Business Rules:	AAP/ Project proposal/ Annual Requirement will be entertained as per the hierarchy shown in the standard framework
Special Requirements:	No Special Requirements
Assumptions:	It will be dependent on the categories selected while creating schemes.
Dependency:	No Dependency.
Notes and Issues:	Document should be under the uploading size limit

4.2.1.84 Registration

Overview: This activity enables the actor to register himself on the portal

Scope: The actor can register himself on the portal by specifying personal and occupation details. It will facilitate with making subsidy request.

Use Case ID:	UC_84	
Use Case Name:	Registration	
Feature ID	FEAT_84	
Actors:	Framer	
Stake Holder:		
Description:	The actor can register himself on the portal by specifying personal and occupation details. It will facilitate with making subsidy request.	
Trigger:	Registration	
Pre conditions:		
Post conditions:	Registration id will be generated by the system	
Input:	Click on "Registration" link button after that Registration form with parameters submission will took place.	

Output:	The farmer is registered successfully and Registration id will be generated by the system		
Normal Flow:	Actor Actions Click on "Registration" link button after that Registration form with <u>parameters</u> submission will took place. Farmer will get registered	System Responses The farmer is registered successfully and Registration id will be generated by the system	
Alternative Flow:	Actor Actions	Actor Actions.	
Exceptional Flow: Includes: other use case id	Actor Actions Mandatory fields not filled No other Use Case	Actor ActionsSystem will throw error.	
UI: required/not required	Required		
Priority: Low/medium/hig h	High		
Frequency of Use: Continuous/ frequent/ medium/ less/ rare	Frequent		
Business Rules:	Farmers will be linked with land records at the time of regisatration.		
Special Requirements:	Land record linkage is a must	Land record linkage is a must	
Assumptions:	This registration will p[provide farmer a key to avail all the benefits		
Dependency: Notes and Issues:	Unique Parameters must be provided.		

4.2.1.85 Evaluation Structure

Overview: This activity enables the actor to Manage Evaluation Structure along with their Calendar of Activities.

Scope: The actor can manage the information related to Evaluation Structure along with their Calendar of Activities

Use Case ID:	UC_85		
Use Case Name:	Evaluation Structure		
Feature ID	FEAT _85		
Actors:	Government(Centre or state) and Authenticated agencies		
Stake Holder:			
Description:	The actor can Manage the information related to Evaluation Structure along with their Calendar of Activities. Please See standard framework for full details.		
Trigger:	Evaluation Structure		
Pre conditions:	Submit the Evaluation Structure	Submit the Evaluation Structure	
	View the calendar of activities and reports uploaded by the monitoring team and there details respectfully.		
Post conditions:			
Input:	Submit the Evaluation Structure with the following parameters View the calendar of activities and reports uploaded by the monitoring team and there details respectfully.		
Output:	Document and other parameters will be stored successfully and further will be used for accumulative reports An Interface will be opened to view Monitoring Team Details, Monitoring Team Reports and Calendar of Activities		
Normal Flow:	Actor Actions Submit the Evaluation Structure form View the calendar of activities and reports uploaded by the monitoring team and there details respectfully.	System Responses Submit request will be sent and submit request Id will be generated by the system To view Related page will open	

Alternative Flow:	Actor Actions	Actor Actions.
Eventional Flow	Actor Actions	Actor Actions
Exceptional Flow:	Actor Actions	Actor Actions
	 Mandatory fields not filled 	 System will throw error.
Includes:	No other Use Case	
other use case id		
UI:	Required	
required/not required		
Priority:	High	
Low/medium/high		
Frequency of Use:	Frequent	
Continuous/ frequent/		
medium/ less/ rare		
Business Rules:	Evaluation will be done as per the standard framework.	
Special Requirements:	No Special Requirements	
Assumptions:		
Dependency:		
Notes and Issues:	Document should be under the uploading size limit	

4.2.1.86 Evaluation Report at the scheme level by the scheme creator

Overview: This activity enables the actor to Manage View Evaluation Report

Scope: The actor can manage Evaluation Report with the hierarchy the reports are filled along with their calendar of activities. Only Govt. Official can manage the report or the authenticated user. General user can only view the reports and calendar of activities as his needs; actor even can search the reports on the behalf of some parameters.

Use Case ID:	UC_86
Use Case Name:	Evaluation Report at the scheme level by the scheme creator
Feature ID	FEAT_86
Actors:	Higher Level agencies (Centre or state), General User
Stake Holder:	

Description:	The actor can manage Eve	Justion Poport with the
Description.	The actor can manage Evaluation Report with the hierarchy the reports are filled along with their calendar of activities. Only Govt. Official can manage the report or the authenticated user. General user can only view the reports and calendar of activities as his need; actor even can search the reports on the behalf of some parameters.	
Trigger:	Evaluation Report	
Pre conditions:	Submit the Evaluation Report form	
Post conditions:	The Evaluation Report is uploaded are entered along with their calenda	• •
Input:	 Submit the Evaluation Report for View The Evaluation Report Page 	
Output:	 View The Evaluation Report Page <u>details.</u> Evaluation Report as a document will be uploaded successfully and the related parameters will be saved which will help to search the document in future. Will provide an interface to show uploaded evaluation reports with searchable options and their calendar of activities 	
Normal Flow:	Actor Actions	System Responses
	Login with their credentials and then Submit the Evaluation Report form	Submit request will be sent and submit request Id will be generated by the system
		Page will be opened to view
Alternative Flow:	Actor Actions	Actor Actions.
Exceptional Flow:	Actor Actions	Actor Actions
	 Mandatory fields not filled 	 System will throw error.
Includes:		
other use case id		
UI:	Required	
required/not required		
Priority:	High	
Low/medium/high		
Frequency of Use:	Frequent	
Continuous/ frequent/ medium/ less/ rare		
Business Rules:	Evolution Team will be decided at the higher level	

Special Requirements:	Actor must be a Govt. Official for Managing the Evaluation Report	
Assumptions:	No Assumptions	
Dependency:	No Dependency	
Notes and Issues:	Must Follow the hierarchy as stated in the Standard Framework	

4.2.1.87 Upload Evaluation Report

Overview: This activity enables the actor to Upload Evaluation Report

Scope: The actor can manage Evaluation Report with the hierarchy the reports are filled along with their calendar of activities. Only Govt. Official can manage the report or the authenticated user. General user can only view the reports and calendar of activities as his need; actor even can search the reports on the behalf of some parameters.

Use Case ID:	UC_87	
Use Case Name:	Upload Evaluation Report	
Feature ID	FEAT_87	
Actors:	Higher Level agencies (Centre or state), General User	
Stake Holder:		
Description:	The actor can manage Evaluation Report with the hierarchy the reports are filled along with their calendar of activities. Only Govt. Official can manage the report or the authenticated user. General user can only view the reports and calendar of activates as his need, actor even can search the reports on the behalf of some parameters. see standard framework for full details	
Trigger:	Evaluation Report	
Pre conditions:	Submit the Evaluation Report form	
Post conditions:	The Evaluation Report is uploaded or simply the related fields are entered along with their calendar of activities respectfully	
Input:	 Upload the Evaluation Report form with the <u>parameters</u> View The Evaluation Report Page 	

Output:	Evaluation Report as a document will be uploaded successfully and the related parameters will be saved which will help to search the document in future. Will provide an interface to show uploaded evaluation reports with searchable options and their calendar of activities	
Normal Flow:	Actor Actions Login with their credentials and then it will Upload the Evaluation Report form	System Responses Submit request will be sent and submit request Id will be generated by the system Page will be opened to view
Alternative Flow:	Actor Actions	Actor Actions.
Exceptional Flow:	Actor Actions	Actor Actions
	 Mandatory fields not filled 	 System will throw error.
Includes:	UC_86	
other use case id		
UI:	Required	
required/not required		
Priority:	High	
Low/medium/high		
Frequency of Use:	Frequent	
Continuous/ frequent/ medium/ less/ rare		
Business Rules:	File Uploading Mechanism must be handled here.	
Special Requirements:	Actor must be a Govt. Official for Managing the Evaluation Report	
Assumptions:	Evaluation report scanned copy will be stored into the database or the server.	
Dependency:	UC_86	
Notes and Issues:	Must Follow the hierarchy as stated in the Standard Framework	

4.2.1.88 Define the calendar of activities for Evaluation at Agency level for the Evaluation

Overview: This activity enables the actor to Manage Evaluation Report

Scope: The actor can manage Evaluation Report with the hierarchy the reports are filled along with their calendar of activities. Only Govt. Official can manage the report or the authenticated user. General user can only view the reports and calendar of activities as his need; actor even can search the reports on the behalf of some parameters.

Use Case ID:	UC_88	
Use Case Name:	Define the calendar of activities for Evaluation at Agency level for the Evaluation	
Feature ID	FEAT_88	
Actors:	Higher Level agencies (Centre or state), General User	
Stake Holder:		
Description:	The actor can manage Evaluation Report with the hierarchy the reports are filled along with their calendar of activities. Only Govt. Official can manage the report or the authenticated user. General user can only view the reports and calendar of activities as his need; actor even can search the reports on the behalf of some parameters.	
Trigger:	Evaluation Report	
Pre conditions:	Submit the Evaluation Report form	
Post conditions:	The Evaluation Report is uploaded or simply the related fields are entered along with their calendar of activities respectfully	
Input:	 Submit the calendar of activities for Evaluation at Agency level for the Evaluation form with the <u>details</u> & <u>details1</u> View The Evaluation Report Page 	
Output:	Evaluation Report as a document will be uploaded successfully and the related parameters will be saved which will help to search the document in future. Will provide an interface to show uploaded evaluation reports with searchable options and their calendar of activities	

Normal Flow:	Actor Actions	System Responses
	Login with their credentials and then it will submits the calendar of activities for Evaluation at Agency level for the Evaluation form	sent and submit request Id will be generated by the system Submit request will be stored Page will be opened to view
Alternative Flow:	Actor Actions	Actor Actions.
Exceptional Flow:	Actor Actions	Actor Actions
	 Mandatory fields not filled 	 System will throw error.
Includes:	No other Use Case	
other use case id		
UI:	Required	
required/not required		
Priority:	High	
Low/medium/high		
Frequency of Use:	Frequent	
Continuous/ frequent/ medium/ less/ rare		
Business Rules:		
Special Requirements:	Actor must be a Govt. Official for Managing the Evaluation Report	
Assumptions:		
Dependency:		
Notes and Issues:	Must Follow the hierarchy as sta Framework	ated in the Standard

4.2.1.89 Convergence of schemes (Choose Work/Activity for Program Area)

Overview: This activity enables the actor to perform Convergence of schemes (Choose Work/Activity for Program Area)

Scope: The actor can perform Convergence of schemes (Choose Work/Activity for Program Area)i.e. can take one component from one scheme and one component from another scheme. The component when taken from one scheme and another from other scheme i.e. the change in the physical and financial target and achievements will be reflected in both the

Use Case ID:	UC_89	
Use Case Name:	Convergence of schemes (Choose Work/Activity for Program Area)	
Feature ID	FEAT _89	
Actors:	Higher Level agencies (Centre or state)	
Stake Holder:		
Description:	The actor can perform Convergence of schemes (Choose Work/Activity for Program Area)i.e. can take one component from one scheme and one component from another scheme. The component when taken from one scheme and another from other scheme i.e. the change in the physical and financial target and achievements will be reflected in both the schemes. Please see Standard Framework for more details.	
Trigger:	Convergence of schemes (Choose Work/Activity for Program Area)	
Pre conditions:	Submit the Convergence form	
Post conditions:	The component when taken from one scheme and another from other scheme will be moved with all the physical and financial target and achievements i.e. the change in the physical and financial target and achievements will be reflected in both the schemes.	
Input:	Click on the link button "Convergence of schemes" & then Submit the Convergence of scheme form along with <u>Mark for</u> <u>Convergence</u> , <u>Data related to Type of Program Area</u> , <u>Other</u> <u>Schemes & Activities (For Convergence) at District Level</u> & <u>Physical Vs Financial Setting of Activities/Projects of Other</u> <u>Scheme</u>	
Output:	The component when taken from one scheme and another from other scheme. The change in the physical and financial target and achievements will be reflected in both the schemes.	
Normal Flow:	Actor Actions	System Responses
	Actor logins with their credentials and manages the Convergence of schemes as stated in the standard framework.	Submit request will be sent and submit request Id will be generated by the system
Alternative Flow:	Actor Actions	Actor Actions.

schemes. Please see Standard Framework for more details.

Exceptional Flow:	Actor Actions	Actor Actions
	 Mandatory fields not filled 	 System will throw error.
Includes:	No other Use Case	·
other use case id		
UI:	Required	
required/not required		
Priority:	High	
Low/medium/high		
Frequency of Use:	Frequent	
Continuous/ frequent/ medium/ less/ rare		
Business Rules:	One to Many schemes can place in convergence	
Special Requirements:	Must follow the standard frame work for the hierarchy.	
Assumptions:	No assumptions	
Dependency:	No Dependency	
Notes and Issues:		

4.2.1.90 Convergence of schemes (Choose Work/Activity for Convergence)

Overview: This activity enables the actor to perform Convergence of schemes (Choose Work/Activity for Convergence)

Scope: The actor can perform Convergence of schemes (Choose Work/Activity for Convergence) i.e. can take one component from one scheme and one component from another scheme. The component when taken from one scheme and another from other scheme i.e. the change in the physical and financial target and achievements will be reflected in both the schemes. Please see Standard Framework for more details.

Use Case ID:	UC_90	
Use Case Name:	Convergence of schemes (Choose Work/Activity for Convergence)	
Feature ID	FEAT _90	
Actors:	Higher Level agencies (Centre or state)	
Stake Holder:		

Description:	The actor can perform Convergence of schemes (Choose Work/Activity for Convergence) i.e. can take one component from one scheme and one component from another scheme. The component when taken from one scheme and another from other scheme i.e. the change in the physical and financial target and achievements will be reflected in both the schemes. Please see Standard Framework for more details.	
Trigger:	Convergence of schemes (Cho Convergence)	ose Work/Activity for
Pre conditions:	Submit the Convergence form	
Post conditions:	The component when taken from one scheme and another from other scheme will be moved with all the physical and financial target and achievements i.e. the change in the physical and financial target and achievements will be reflected in both the schemes.	
Input:	Submit the Convergence of scheme form with the details	
Output:	The component when taken from one scheme and another from other scheme. The change in the physical and financial target and achievements will be reflected in both the schemes.	
Normal Flow:	Actor Actions Logs in with their credentials Manages the Convergence of schemes form as per the convergence of the schemes	System Responses Submit request will be sent and submit request Id will be generated by the system
Alternative Flow:	Actor Actions	Actor Actions
Exceptional Flow:	Actor ActionsMandatory fields not filled	Actor Actions System will throw error.
Includes:	No other Use Case	
other use case id		
UI:	Required	
required/not required		
Priority:	High	
Low/medium/hig h		

Frequency of Use:	Frequent
Continuous/ frequent/ medium/ less/ rare	
Business Rules:	Work/Activity must chose from existing schemes.
Special Requirements:	No Special Requirements
Assumptions:	No assumptions
Dependency:	No Dependency
Notes and Issues:	

4.2.1.91 Perform Beneficiary, Export & Print the search Result Search

Overview: This Perform Scheme, Beneficiary, Export & Print Search enables the actor to Search a Perform Scheme, Beneficiary, Export & Print Search

Scope: The actor can Search a Perform Scheme, Beneficiary, Export & Print Search by specifying essentials details like Scheme/ Sub scheme under which it is searched as a Component, Eligibility criteria, area of coverage etc.

Use Case ID:	UC_91
Use Case Name:	Search Perform Scheme, Beneficiary, Export & Print Search
Feature ID	FEAT _91 & FEAT_92
Actors:	Anyone
Stake Holder:	
Description:	The actor can Search a Perform Scheme, Beneficiary, Export & Print Search by specifying essentials details like Scheme/ Sub scheme, Component, Sub component under which it is Searched as a Perform Scheme, Beneficiary, Export & Print Search, Eligibility criteria, area of coverage etc. For more details see standard framework
Trigger:	Search Perform Scheme, Beneficiary, Export & Print Search
Pre conditions:	Login by authenticated user

Post conditions:	Perform Scheme, Beneficiary, Export & Print Search will be Searched and an alert will be generated for the related authorities		
Input:	 Submit Search Perform Scheme, & Print Search form 	Cubinit Coulon Perform Continue, Denonolary, Expert	
Output:	 Changes will be saved successful 	Changes will be saved successfully	
Normal Flow:	Actor Actions Submit Search Perform Scheme, Beneficiary, Export & Print Search form	System Responses Perform Scheme, Beneficiary, Export & Print Search will be Searched under the specified scheme	
Alternative Flow:	Actor Actions	Actor Actions	
Exceptional	Actor Actions	Actor Actions	
Flow:	 Mandatory fields not filled 	 System will throw error. 	
Includes:			
other use case id			
UI:	Required		
required/not required			
Priority:	High		
Low/medium/hig h			
Frequency of Use:	Frequent		
Continuous/ frequent/ medium/ less/ rare			
Business Rules:	 As soon as they Perform Scheme, Beneficiary, Export & Print Search is Searched successfully an alert is raised for the related authorities informing them about the creation of the Perform Scheme, Beneficiary, Export & Print Search 		
Special	Only authorized user can Search th	Only authorized user can Search the Perform Scheme,	
Requirements:	Beneficiary, Export & Print Search and only related authorities can view the raised alerts		
Assumptions:	Login by authenticated user		

Dependency:	Perform Scheme, Beneficiary, Export & Print Search can only be Searched if the scheme exists as Perform Scheme, Beneficiary, Export & Print Search is always defined under a scheme
Notes and Issues:	For more details see standard framework

4.2.1.92 View, Generate, Export & Print Reports, Generate Reports

Over View,: This activity enables the actor to View, Generate, Export & Print Reports

Scope: The actor can View, Generate, Export & Print Reports by clicking on the particular report he is interested in.

The report can further be customized on the basis of State, District, Sub District town and village and by department.

Use Case ID:	UC_ 92	
Use Case Name:	View, Generate, Export & Print Reports	
Feature ID	FEAT _93	
Actors:	Higher Level agencies (Centre or state))
Stake Holder:		
Description:	The actor can View, Generate, Export & Print Reports by clicking on the particular report he is interested in. The report can further be customized on the basis of	
	State, District, Sub District town and village and by department.	
Trigger:	View, Generate, Export & Print Reports	
Pre conditions:	Clicking on the particular report	
Post conditions:	The respective report will be shown	
Input:	Clicking on the particular report	
Output:	The respective report will be shown	
Normal Flow:	Actor Actions	System Responses
	The respective report will be shown	The respective report will be shown
Alternative Flow:	Actor Actions	Actor Actions.

Exceptional	Actor Actions	Actor Actions
Flow:		
	 Mandatory fields not filled 	 System will throw error.
Includes:		
other use case id		
UI:	Required	
required/not required		
Priority:	High	
Low/medium/hig h		
Frequency of Use:	Frequent	
Continuous/ frequent/ medium/ less/ rare		
Business Rules:		
Special		
Requirements:		
Assumptions:		
Dependency:		
Notes and		
Issues:		

4.2.1.93 Posting Grievance

Overview: This activity enables the actor to make Grievance request

Scope: The actor can make a Grievance request through

Portal: By simply specifying the personal details and the grievance

SMS: It can be done by sending an appropriate message format. The relevant information will be sent via SMS which can further be processed

Use Case ID:	UC_ 93
Use Case Name:	Posting Grievance
Feature ID	FEAT_94
Actors:	Framer
Stake Holder:	

Description:	The actor can make a Grievance request through		
	Portal : By simply specifying the personal details and the grievance		
	SMS : It can be done by sending an appropriate message format. The relevant information will be sent via SMS which can further be processed		
Trigger:	Posting Grievance	Posting Grievance	
Pre conditions:	Login by a registered and authorized	user	
Post conditions:	Grievance request will be sent and generated by the system	Grievance request will be sent and Grievance request Id generated by the system	
Input:	Grievance request form submiss	Grievance request form submission	
Output:	 Grievance request will be sent Id generated by the system 	Choraneo request min be some and choraneo request	
Normal Flow:	Actor Actions	System Responses	
	Grievance request form submission	Grievance request will be sent and Grievance request Id generated by the system	
Alternative Flow:	Actor Actions	Actor Actions.	
	It can be done by sending an appropriate SMS message forma from Mobile application.	The relevant information will be sent via SMS which can further be processed	
Exceptional	Actor Actions	Actor Actions	
Flow:	 Mandatory fields not filled 	 System will throw error. 	
Includes:			
other use case id			
UI:	Required		
required/not required			
Priority:	High		
Low/medium/high			

Frequency of Use:	Frequent
Continuous/ frequent/ medium/ less/ rare	
Business Rules:	
Special	
Requirements:	
Assumptions:	
Dependency:	
Notes and	
Issues:	

4.2.1.94 Track Grievance Status

Overview: This activity enables the actor to track the requested Grievance status

Scope: The actor can track the grievance status by specifying the grievance Id.

Use Case ID:	UC_94		
Use Case Name:	Track Grievance Request status		
Feature ID	FEAT _95		
Actors:	Framer		
Stake Holder:			
Description:	The actor can track the grievance status by specifying the grievance Id.		
Trigger:	Track Grievance Request status		
Pre conditions:	Login by a authorized user		
Post conditions:	Grievance request status will be shown		
Input:	The Grievance Id is submitted		
Output:	Grievance request status will be sh	nown	
Normal Flow:	Actor Actions The Grievance Id is submitted	System Responses Grievance request status will be shown	

Alternative Flow:	Actor Action	Actor Actions.
Exceptional Flow:	Actor Actions	Actor Action
	•	
Includes:		
other use case id		
UI:	Required	
required/not required		
Priority:	High	
Low/medium/high		
Frequency of Use:	Frequent	
Continuous/ frequent/		
medium/ less/ rare		
Business Rules:		
Special Requirements:		
Assumptions:		
Dependency:		
Notes and Issues:		

4.2.1.95 Managing Grievance Request

Overview: This activity enables the actor to manage the requested Grievance request

Scope: The actor can manage the Grievance request by I.e. can answer or forward the request to higher authorities. The requests through SMS will also be managed in the same way

Use Case ID:	UC_95
Use Case Name:	Managing Grievance Request
Feature ID	FEAT _96
Actors:	Official
Stake Holder:	

Description:	The actor can manage the Grievance request by I.e. can approve / disapprove or forward the request	
	The requests through SMS will also be managed in the same way	
Trigger:	Managing Grievance Request	
Pre conditions:	Login by a authorized	user
Post conditions:	Grievance request will either be approved/ disapproved or forwarded	
Input:	 Answering or forwarding the request 	
Output:	 In case it is forwarded to the higher authority an alert will be raised informing him about it At each status update the status details will be sent to the farmer on the portal as well via SMS 	
Normal Flow:	Actor Actions Answering or forwarding the request	 System Responses In case it is forwarded to the higher authority an alert will be raised informing him about it At each status update the status details will be sent to the farmer on the portal as well via SMS
Alternative Flow:	Actor Action	Actor Actions.
Exceptional Flow:	Actor Actions	Actor Action
Includes:		
other use case id		
UI:	Required	
required/not required		
Priority:	High	
Low/medium/high		
Frequency of Use:	Frequent	
Continuous/ frequent/ medium/ less/ rare		
Business Rules:		
Special Requirements:		

Assumptions:	
Dependency:	
Notes and Issues:	

4.2.1.96 Manage master table for Sanction type

Overview: This activity enables the actor to manage master table for Sanction type

Scope: The actor can

- Add a new Sanction type by specifying the Sanction type and Id.
- Search for the Sanction type details of the existing sectors by specifying Sanction type

Use Case ID:	UC_ 96	
Use Case Name:	Manage master table for Sanction Type	
Feature ID	FEAT _97	
Actors:	Admin	
Stake Holder:		
Description:	The actor can	
	 Add a new Sanction Type by specifying the Sanction Type and Id. 	
	 Search for the Sanction Type details of the existing sectors by specifying Sanction type 	
Trigger:	Manage Sanction type	
Pre conditions:	Login by authenticated user	
Post conditions:	Changes will be saved successfully	
Input:	The list can be updated	
	 Sanction type details can be searched for any existing sector 	
Output:	 Changes will be saved successfully 	
	 The Sanction Type details will be shown 	

Normal Flow:	Actor Actions	System Responses
	 The list can be updated Add a new Sanction Type by specifying the Sanction Type and Id. Search for the Sanction type details of the existing sectors by specifying Sanction type. 	 Changes will be saved successfully The Sanction type details will be shown
Alternative Flow:	Actor Actions	Actor Actions
Exceptional Flow:	Actor Actions	Actor Actions
	 Searching for non existing Sanction type in the system. 	 System will throw error.
Includes:	Not any other use case is included.	
other use case id		
UI:	Required	
required/not required		
Priority:	High	
Low/medium/high		
Frequency of Use:	Frequent	
Continuous/ frequent/ medium/ less/ rare		
Business Rules:	 The admin can manage various master tables to be used across the system 	
Special Requirements:	Only admin is authorised to manage master tables	
Assumptions:	No Assumptions	
Dependency:	No Dependency	
Notes and Issues:		

4.2.1.97 Manage master table for Monitoring Type

Overview: This activity enables the actor to manage master table for Monitoring type **Scope**: The actor can

- Add a new Monitoring type by specifying the Monitoring type and Id.
- Search for the Monitoring type details of the existing sectors by specifying Monitoring type

Use Case ID:	UC_97		
Use Case Name:	Manage master table for Monitoring Type		
Feature ID	FEAT_98		
Actors:	Admin		
Stake Holder:			
Description:	 The actor can Add a new Monitoring Typ Monitoring Type and Id. Search for the Monitoring existing sectors by specify 	Type details of the	
Trigger:	Manage Monitoring type		
Pre conditions:	Login by authenticated user		
Post conditions:	Changes will be saved successfully	Changes will be saved successfully	
Input:	 The list can be updated Monitoring type details can be se existing sector 	earched for any	
Output:	Changes will be saved successfuThe Monitoring Type details will be		
Normal Flow:	 Actor Actions The list can be updated Add a new Monitoring Type by specifying the Monitoring Type and Id. Search for the Monitoring type details of the existing sectors by specifying Monitoring type. 	 System Responses Changes will be saved successfully The Monitoring type details will be shown 	
Alternative Flow:	Actor Actions	Actor Actions	
Exceptional Flow:	 Actor Actions Searching for non existing Monitoring type in the system. 	Actor Actions System will throw error. 	
Includes: other use case id	Not any other use case is included.		

UI:	Required
required/not required	
Priority:	High
Low/medium/high	
Frequency of Use:	Frequent
Continuous/ frequent/ medium/ less/ rare	
Business Rules:	 The admin can manage various master tables to be used across the system
Special Requirements:	Only admin is authorised to manage master tables
Assumptions:	No Assumptions
Dependency:	No Dependency
Notes and Issues:	

4.2.1.98 List of Fields in System

Overview: This activity enables the actor to manage master table for Sanction type

Scope: The actor can

- Add a new Sanction type by specifying the Sanction type and Id.
- Search for the Sanction type details of the existing sectors by specifying Sanction type

Use Case ID:	UC_ 98	
Use Case Name:	List of Fields in system	
Feature ID	FEAT _99	
Actors:	Admin	
Stake Holder:		
Description:	The actor can	
	User can populate data by selecting the parameters through the drop down lists respectively.	
	• A List will be generated as per the query is made.	
Trigger:	Data will be fetched through the database with respect to selected fields.	
Pre conditions:	Login by authenticated user	

Post conditions:	No post conditions	
Input:	 Select the options from the corresponding drop down list and also advance search with the keyword searching will be achieved, Press the search button. 	
Output:	 Detailed list will get generated as the options were selected. 	
Normal Flow:	Actor Actions	System Responses
	 Select the options from the corresponding drop down list and also advance search with the keyword searching will be achieved, Press the search button. The list will be populated with the same field along with respective data as the fields were chosen. 	 List gets Generated
Alternative Flow:	Actor Actions	Actor Actions
Exceptional Flow:	Actor Actions	Actor ActionsSystem will throw error.
Includes:	No other use case is included	
other use case id		
UI:	Required	
required/not required		
Priority:	High	
Low/medium/high		
Frequency of Use:	Frequent	
Continuous/ frequent/ medium/ less/ rare		
Business Rules:		
Special Requirements:	Only admin is authorised to gene systems	erate list of fields in
Assumptions:		
Dependency:		
Notes and Issues:		

4.2.1.99 Manage Benefits Availed

Overview: This activity enables the actor to manage benefits availed to the Candidate at normal level and scheme level.

Scope: The actor can Add, Delete & Update details for Benefits Availed to the candidate please refer standard framework for the detailed information.

Use Case ID:	UC_99	
Use Case Name:	Manage Benefits Availed	
Feature ID	FEAT _100	
Actors:	Admin, Central, State, District(Govt. Officials)	
Stake Holder:		
Description:	The actor can	
	 Add, Delete & Update details for Benefits Availed to the candidate please refer standard framework for the detailed information. 	
Trigger:	Manage Benefits Availed	
Pre conditions:	Login by authenticated user & check the level for the module like if it's for scheme level or normal level	
Post conditions:	All the Data will be stored into the Database.	
Input:	 Click on the "Manage Benefits Availed" link button then enter the parameters which are stated in the standard framework. 	
Output:	 Data will be stored in the database successfully for future MIS and Report Generation. 	
Normal Flow:	Actor Actions	System Responses
	 Click on the "Manage Benefits Availed" link button then enter the parameters which are stated in the standard framework. Press the Save button, Data will get stored into the database successfully. 	 Database is updated
Alternative Flow:	Actor Actions	Actor Actions

Exceptional Flow:	Actor Actions	Actor Actions
	No Exceptional Flow	 System will throw error.
Includes:	No other use case is included	
other use case id		
UI:	Required	
required/not required		
Priority:	High	
Low/medium/high		
Frequency of Use:	Frequent	
Continuous/ frequent/ medium/ less/ rare		
Business Rules:	All the benefits which are going to b under any scheme	e provided must come
Special Requirements:	Only admin is authorised to gene systems	erate list of fields in
Assumptions:	Govt. Official will avails the benefits to the candidates and fill all the details by their own.	
Dependency:	No Dependency	
Notes and Issues:		

4.2.1.100 View Messages Sent by Mobile

Overview: - This enables to give a view of Messages sent by the Farmer's Mobile.

Scope: - This enables the Actor to view the Messages sent by the Farmer's Mobile.

Use Case ID:	UC_
Use Case Name:	View messages
Feature ID	
Actors:	District, State, Central level agencies and Admin
Stake Holder:	
Description:	This enables the Actor to view the Messages sent by the Farmer's Mobile.

Trigger:	Fetch the Messages from the se	rvers
Pre conditions:	Login by authenticated user.	
Post conditions:	No Post Conditions.	
Input:	Click on the Link button for the "View Messages Sent by the Mobile"	
	Then User can search messages indecently according to Mobile Number, Date Of Message.	
Output:	A List with following attributes will open:-Mobile Number, Date Of Message, and Message Text.	
Normal Flow:	Actor Actions	System Responses
	Actor will click on the link	Will show:
	button for the list of Messages	Messages by actor's choice.
Alternative Flow:	Actor Actions	System Responses
Exceptional Flow:	Actor Actions	System Response
	If Search operation is not performed then list will generated with all the messages.	System will throw an error highlighting the fault
Includes other use case id		
UI:	Required	
required/not required		
Priority:	High	
Low/medium/high		
Frequency of Use:	Frequent	
Continuous/ frequent/ medium/ less/ rare		
Business Rules:		
Special Requirements:	Strict Data ownership	
Assumptions:	Farmer will send the Messages those status requests will be sho	for the status of their application, so wn here.
Dependency:	Actor have to login first to view th	ne messages sent by the user

Notes and Issues: Strict Data ownership

4.3 Classes/ Objects

Please see class diagram in Annexure-IV (class_diagram.JPG).

4.4 Design Constraints

4.4.1 Reports listings (sample):

- Scheme / Mission/Programme (Plan and Non-Plan) Details Year wise
- List of Centrally Sponsored Schemes
- List of Central Sector Schemes
- List of Centrally Assistance Schemes
- List of State / District Level Schemes
- Department wise Schemes Details
- Division wise Schemes Details
- Sector wise/ Sub sector wise Schemes Details
- Head wise Scheme Details
- Scheme wise Object head Details
- Fund Related :
 - Outlay, approved outlay, fund released (sanctioned), fund utilized (Spent)
 - BE, RE, FE
 - Target, Achievement
 - Tracking of Grant
 - Implementing Agency Details
 - Implementing Agency Bank Details
 - Benefits Details
 - ...
- Scheme wise Guidelines Details
- Scheme wise Objective and Outcomes
- Scheme wise Contact Details
- Scheme wise Pattern of Assistance Details
- Scheme wise KPI Details
- Scheme wise/Area wise/Implementing Agency wise/Physical Progress
- Scheme wise/Area wise/Implementing Agency wise/Financial Progress
- Sector wise/Schemes Details Central/State/District
- Sector wise/Scheme wise/Fund Details Central/State/District
- State wise/Scheme wise/Projects Details
- State wise/Scheme wise/Sector/Subsector wise Projects Details
- •
- Utilization Certificate Submission Status

Beneficiary Details:

- Scheme wise/Area wise/Implementing Agency wise/Beneficiary Details
- Beneficiary Personal, Identification, land and Bank Details

- Scheme wise/Area wise/Implementing Agency wise/Beneficiary Category Details
- Scheme wise/Area wise/Implementing Agency wise/Beneficiary wise/Benefits Details
- Scheme wise/Area wise/Implementing Agency wise/Beneficiary wise/Subsidy Details
- Scheme wise/Area wise/Implementing Agency wise/Beneficiary wise/Training Details
- Same Benefit availed by Beneficiary through different Schemes

Land Record Database Integration

- List of Beneficiary's linked with Land Records Database
- Beneficiary's Land holding, crop, irrigation, soil etc Details
- Benefits availed by the Beneficiary for his Land
- Duplicate Benefits availed by the Beneficiary
- ..

Monitoring Mechanism: Scheme wise/Component wise

- Monitoring Teams Details
- Calendar of Activities Details
- Monitoring Reports listing

Evaluation of Schemes: Scheme wise/Component wise

- Evaluation Details
- Team Details
- Calendar of Activities Details Approaching and Ongoing
- Reports listing Evaluation Reports, Impact Analysis, Recommendations etc

Convergence of Schemes: Ministry wise/Sector wise/Scheme wise

- List of Program area wise/(work)activities
- Physical and Financial Target, Achievement

Restructuring of Schemes – Ministry/Scheme wise/Restructured Scheme/ Restructured Mission /Restructured Component

Annual Action Plan / Cafeteria

- Schemes/components/AAP request
- State wise/District wise/Schemes/components/AAP Requirement
- State wise/District wise/Schemes/components/AAP Approval
- State wise/District wise/Schemes/components/AAP Pending

4.5 Software system attributes

4.5.1 Reliability

The system's reliability is dependent on various factors like ensuring proper validations for each field and form in the system, ensuring a seamless transition in between different forms, displaying proper alerts for errors, ensuring no 404 errors or system based errors are

displayed and ensuring that proper markings are done for mandatory and non mandatory fields in the system, so as to ensure consistent output for saving or updating the data.

4.5.2 Availability

4.5.3 Security

- 1 Use strong passwords
- 2 Doesn't use the default username change the "prefix" from word press etc
- 3 Use as few "plug-in" as you can get away with, and only from trusted sources
- 4 Keep Updated
- 5 Keep local backups
- 6 Finally, do not be overly concerned unless you have mission critical data in which case, you should be on your own dedicated server.
- 7 First of all, search your website logs for the code above and see if you've been hit.
- 8 If so, clean up your database to prevent your website visitors from becoming infected.
- 9 Second, make sure that all the data you pass to your database is sanitized and that no code elements can be stored there.
- 10 Third, block access to the sites above.
- 11 Fourth keep your antivirus solution up-to-date.
- 12 Take all major for SQL Injection, Web Security and Audit.

4.5.4 Maintainability

Modules shall be designed to group logically related methods in order to facilitate the maintenance. This enhances maintainability and modification of the system through simple redefinitions of policies and requirements.

4.5.5 Portability

4.6 Logical Database Requirements

Entity listing and its detail

Manage Master for State

Manage Master table for States	
State_code	
State_Name	
State_GIS_Code	

Manage Master for District

Manage_District	
District_code	
District_Name	
District_GIS_Code	
State_Code	

Manage Master for Sub District

Manage_Sub_District
Sub_District_Code
Sub_District_Name
District_Code
State_code

Manage Master for Town

Manage_Town
Toan_Code
Town_Name
Town_GIS_Code
Sub_District_code
District_Code
State_code

Manage Master for Village

Manage_Village
Village_code
Village_Name
Village_GIS_Code
Sub_District_Code
District_Code
State_Code

Manage Master for Division

Manage_Division

Division_Code
Division_Name
Division_abbreviation
Division_Level

Manage Master Tables for Department

Manage_Department
Department_Code
Departement_Name
Department_abberiviation
Division_Code
Department_Level

Manage Master Tables for Organization

Manage_Organization
Organization_Code
Organization_Name
Organization_abberiviation

Manage Master Tables for Ministry

Manage_Ministry
Ministry_Code
Ministry_Name
Ministry_ abberiviation
Ministry_Description
Ministry_Level

Manage Master Table for Plan/Non Plan

Manage_Plan/NonPlan
Plan_NonPlan_code
Plan_NonPlan_Name
Plan_or_NonPlan

Manage Master Table Type of Scheme

Manage_Type_Of_Scheme
Type_Of_Scheme_Id
Type_Of_Scheme_Name
Type_Of_Scheme_Association
Type_Of_Scheme_Description

Manage Master tables for Sectors

Manage_Sectors
Sectore_Code
Sector_Name
Scheme_Code
Sector_abbreviation
Sector_Type

Manage Master tables for Sub sector

Manage_Sub_Sector
Sub_Sector_Code
Sub_Sector_Name
Sub_Sector_Type
Sub_Sector_abbreviation
Sector_Code

Manage Master table for Focus Area

Manage_Focus_Area
Focus_Area_Code
Focus_Area_Name
Focus_Area_Short_Name
Department_Code
Division_Code
Sector_Code
Sub_Sector_Code

Manage Financial Year

M	anage_Financial_Year
Financial_Year_ID	
Financial_Year	

Manage Sharing Type

Manage_Sharing_Type
Sharing_Type_Id
Sharing_Name
Sharin_Type

Manage Master Table for Implementing Agency

	Manage_Implementing_Agency	
Agency_Id		

Name_of_Agency
Implementation_Category_code
Name_Of_Agency
Address_Office
State_of_Registration
Contact_Person
Phone_Number
Mobile_Number
Act/Registration_Number
Registering_Authority
Date_Of_Registration
Tin_Number
Pan_Number
Email
Ministry_Code
Departement_Code
Division_Code
Sector_Code
District_Code
State_Code
Departement_Code
Village_code
Town_code
Sub_District_Code

Manage Master table for Implementation Agency Category

Manage_Implementation_Agency_Category
Implementation_Agency_Category_code
Implementation_Agency_Category
Implementation_Agency_Category_Abberiviation

Manage Master table for Special Type Association

Manage_ Special_Type_Association

Association_Id

Association_Category

Association_Category_Description

Manage Master table for Beneficiary Type

Manage_Beneficiary_Type

Beneficiary_Id

Beneficiary_Type

Beneficiary_Type_Abberiviation

Manage Master table for Benefit Type

Manage_Benefit_Type
Benefit_Id
Benefit_Type
Benefit_Type_Abberiviation

Manage Master table for Unit of Measurement

Manage_ Unit_of_Measurement
Unit_of_Measurement _Id
Unit_of_Measurement _Type
Unit_of_Measurement _Abbreviation

Manage Master table for Particulars

	Manage_ Particulars
Particulars _Id	
Particulars _Type	
Particulars _Abbreviation	
Theme_Id	

Manage Master table for Particulars

Manage_ Theme
Theme _Id
Theme _Type

Theme _Abbreviation

Manage Master table for Function Heads

Manage_ Function_Heads
Function_Head_Id
Function_Head _Type
Function_Head _Abbreviation

Entity Relationship Diagram in Annexure- V (service-08.pdf)

4.7 Other requirements

4.7.1 Backup

The software is being operated from NIC in Storage Area Network (SAN) environment, where the backup is maintained on daily basis and kept on backup devices based on the back up facilities available.

4.7.2 Recovery

Recovery of data will be the sole responsibility of NIC.

4.7.3 User Training

Initial user level training will be given along with the e-learning material, which will be used for training purpose to make the users accomplished with the system functionality.

5 Annexure

S. No	Annexure	File Name	Remark
Annexure-1			
	Compendium of plan schemes in DAC	Compedium7410.pdf	
	Performa for already developed MIS	Study of MIS developed for Schemes.docx	
	Performa for which no MIS is developed	Study of existing Schemes.docx	
	Cluster of services	CLUSTER OF SERVICES.doc	
Annexure-II	Various Guideline		Soft copy
Annexure-III	List of schemes received from states		Soft copy
Annexure- IV			Soft copy

S. No	Annexure	File Name	Remark
	MDDS Demographic (Person Identification	MDDS-Demographic Ver	
	and Land Region Codification)	1.1.pdf	
Annexure-V			Soft copy
	Convergence		
	Land records from		
	Baseline Information Schedule		
	Monitoring Mechanism and Monitoring Team		
	PMS_SRS		
	Restructuring-schemes		
	subsidy inputs by Mr grish service 3		
	Convergence		